

### **ANNUAL REPORT**

for the year ended March 31, 2021

**BOARD OF DIRECTORS** 

Sri SURESH KRISHNA

Chairman and Non-Executive Director

Ms ARATHI KRISHNA Managing Director

Ms ARUNDATHI KRISHNA Joint Managing Director

Ms PREETHI KRISHNA

Non-Executive Non-Independent Director

Sri S MEENAKSHISUNDARAM

Whole-Time Director and Chief Financial Officer

Independent Directors

Sri R SRINIVASAN Sri B MUTHURAMAN

Sri HERAMB R HAJARNAVIS

Sri S MAHALINGAM

Dr NIRMALA LAKSHMAN

VICE PRESIDENT - FINANCE & COMPANY SECRETARY

Sri R DILIP KUMAR

**REGISTERED OFFICE** 

98A, VII Floor, Dr Radhakrishnan Salai,

Mylapore, Chennai 600 004

**CORPORATE IDENTITY NUMBER** 

L35999TN1962PLC004943

FACTORIES (In India)

Tamil Nadu: Padi, Hosur, Aviyur, Mittamandagapet,

Velappanchavadi, Gummidipoondi,

SEZ - Mahindra World City

Puducherry: Korkadu Telangana: Bonthapally Andhra Pradesh: SEZ - Sri City

Uttarakhand: Rudrapur

**FACTORIES** (In India - through subsidiaries)
Tamil Nadu: Vallam Vadagal, Sriperumbudur

Hosur

**FACTORIES** (Outside India - through subsidiaries)
Sundram Fasteners (Zhejiang) Limited, China

Cramlington Precision Forge Limited, United Kingdom

**BANKERS** 

ICICI Bank Ltd.

Standard Chartered Bank

HDFC Bank Ltd.

The Hongkong and Shanghai Banking Corporation Ltd.

STATUTORY AUDITORS

M/s B S R & CO. LLP

Chartered Accountants,

KRM Tower, 1st & 2nd Floor,

No. 1, Harrington Road,

Chetpet, Chennai 600 031.

**SECRETARIAL AUDITORS** 

M/s S KRISHNAMURTHY & CO.,

Company Secretaries,

"Shreshtam",

Old No. 17, New No. 16,

Pattammal Street, Mandaveli,

Chennai - 600 028.

**COST AUDITOR** 

Sri P RAJU IYER,

17, (Old No. 8),

Hasthinapuram Main Road,

Nehru Nagar, Chromepet,

Chennai - 600 044.

**REGISTRAR & SHARE TRANSFER AGENT** 

Integrated Registry Management Services Private Limited

Kences Towers, 2<sup>nd</sup> Floor,

No. 1, Ramakrishna Street,

North Usman Road, T Nagar,

Chennai 600 017

Telephone: +91 44 28140801 - 803

Fax: +91 44 28142479

E-Mail: srirams@integrated in dia.in

**WEBSITE** 

www.sundram.com

REDRESSAL OF INVESTOR COMPLAINTS

E-mail: investorshelpdesk@sfl.co.in

### **CONTENTS**

Financial Highlights	. 03
Notice of the Annual General Meeting	04
Report of the Board of Directors	13
Management Discussion and Analysis	. 35
Business Responsibility Report	. 42
Independent Auditor's Certificate on Corporate Governance	. 51
Report on Corporate Governance	. 52
Standalone Financial Statement	
Independent Auditor's Report to the Shareholders	67
Balance Sheet	76
Statement of Profit & Loss	77
Statement of Changes in Equity	78
Statement of Cash Flow	79
Notes to the Standalone Financial Statement	81
Consolidated Financial Statement	
Independent Auditor's Report on Consolidated Financial Statement	129
Consolidated Balance Sheet	136
Consolidated Statement of Profit & Loss	137
Consolidated Statement of Changes in Equity	138
Consolidated Statement of Cash Flow	139
Notes to the Consolidated Financial Statement	141
Statement containing salient features of the Financial Statement of Subsidiaries	198

### **FINANCIAL HIGHLIGHTS**

₹ crores

Particulars	2011-12	2012-13	2013-14	2014-15	2015-16*	2016-17*	2017-18*	2018-19*	2019-20*	2020-21*
Operating results										
Revenue from operations #	2,147	2,069	2,022	2,386	2,601	2,947	3,420	3,990	3,125	3,065
Total revenue #	2,165	2,096	2,071	2,409	2,635	2,960	3,449	4,020	3,145	3,082
EBITDA	313	283	305	357	419	553	650	769	568	599
Interest	92	81	59	82	61	36	32	39	44	14
EBDT	221	202	246	275	358	517	618	730	524	585
Depreciation	64	72	76	88	92	90	98	110	137	147
EBIT	249	211	229	269	327	463	552	659	432	452
Profit before tax	157	131	160	177	221	425	520	620	376	438
Tax	45	36	39	42	7	109	152	184	62	110
Profit after tax	112	95	121	135	214	316	368	436	314	328
Financial status										
Net fixed assets	713	729	803	810	865	967	1,066	1,431	1,658	1,669
Investments	142	132	123	117	309	320	359	350	310	337
Net current assets	696	719	592	769	490	720	846	1,072	848	898
Share capital	21	21	21	21	21	21	21	21	21	21
Reserves and surplus	612	673	755	838	1,017	1,292	1,568	1,887	1,996	2,312
Net worth	633	694	776	859	1,038	1,313	1,589	1,908	2,017	2,333
Loan funds	829	795	651	751	572	626	562	801	693	456
Deferred tax liability	89	91	91	86	54	68	120	144	106	115
Total capital employed	1,551	1,580	1,518	1,696	1,664	2,007	2,271	2,853	2,816	2,904
Performance parameters - %										
EBITDA to revenue from operations	14.6	13.7	15.1	15.0	16.1	18.8	19.1	19.3	18.2	19.5
EBIT to revenue from operations	11.6	10.2	11.3	11.3	12.6	15.7	16.3	16.5	13.8	14.7
PBT to revenue from operations	7.3	6.3	7.9	7.4	8.5	14.4	15.3	15.5	12.0	14.3
EBITDA / average capital employed [ROCE]	21.3	18.1	19.7	22.2	24.9	30.1	30.4	30.0	20.0	20.9
EBIT / average capital employed	17.0	13.5	14.8	16.7	19.5	25.2	25.8	25.7	15.2	15.8
PAT / average net worth	18.9	14.3	16.4	16.6	22.6	26.9	25.4	24.9	16.0	15.1
EPS - ₹	5.36	4.52	5.75	6.44	10.18	15.01	17.49	20.76	14.95	15.62
Dividend per share - ₹	1.40	1.40	1.70	1.75	2.15**	4.50 **	4.60**	5.10**	4.15 **	4.70**
Dividend payout ratio	26.13	30.95	29.55	27.17	21.11	29.92	26.26	24.57	27.77	30.09
Book value per share - ₹	30.15	33.04	36.91	40.88	49.40	62.50	75.67	90.83	95.99	111.04
Market value per share - ₹	55.35	40.50	62.80	174.50	170.80	386.00	551.30	566.45	292.50	800.45

<sup>\*</sup> Financials for these years are as per Ind AS

 $<sup>^{\</sup>star\star}$  Represents dividend declared for the relevant financial year

<sup>#</sup> Revenue from operations and Total revenue are net of excise duty

### Notice of the 58th Annual General Meeting to the Members

NOTICE is hereby given that the **Fifty Eighth** Annual General Meeting of the Members of the Company will be held on **Friday, August 20, 2021** at **10.00 a.m.** through Video Conference ('VC') / Other Audio Visual Means ('OAVM') to transact the following business:

#### **ORDINARY BUSINESS**

To consider and if thought fit, to pass the following items of business, as **Ordinary Resolutions:** 

- To adopt the Audited Financial Statement for the year ended March 31, 2021 along with the Report of the Board of Directors and Auditor's thereon.
  - "RESOLVED THAT the Audited financial statement including the consolidated financial statement for the year ended March 31, 2021 together with the Auditor's Report thereon and the Report of the Board of Directors for the financial year ended on that date be and are hereby approved and adopted."
- 2. To appoint Ms Arathi Krishna (DIN 00517456), who retires by rotation, as a Director of the Company.
  - "RESOLVED THAT Ms Arathi Krishna (DIN 00517456), who retires by rotation and being eligible for re-appointment is hereby re-appointed as a Director of the Company."

#### **SPECIAL BUSINESS**

To consider and if thought fit, to pass the following item of business, as an **Ordinary Resolution:** 

- 3. To ratify the remuneration payable to the Cost Auditor for the financial year ending March 31, 2022.
  - "RESOLVED THAT the remuneration of ₹ 4,00,000/-(Rupees Four Lakhs Only), in addition to reimbursement of travel and out-of-pocket expenses, payable to Sri P Raju Iyer, Practising Cost Accountant, (Membership No. 6987) who was appointed as Cost Auditor of the Company for the financial year ending March 31, 2022, as recommended by the Audit Committee and approved by the Board of Directors of the Company pursuant to Section 148 of the Companies Act, 2013 and the Companies (Audit and Auditors) Rules 2014 is hereby ratified."

By Order of the Board

**R DILIP KUMAR** 

Chennai May 6, 2021 Vice President – Finance & Company Secretary

### STATEMENT OF MATERIAL FACTS PURSUANT TO SECTION 102(1) OF THE COMPANIES ACT, 2013

### Agenda No 3

Pursuant to Section 148 of the Companies Act, 2013 and Rule 14 of the Companies (Audit and Auditors) Rules, 2014, the Company is required to appoint a Cost Auditor to conduct the audit of the cost records of the Company, for the financial year ending March 31, 2022.

Sri P Raju Iyer, FICWA, ACS, MIMA, MBA (UK), M Phil, Practising Cost Accountant (Membership No. 6987) was appointed as the Cost Auditor of the Company for the financial years ended March 31, 2014 to March 31, 2021 for conducting the Cost Audit as mandated by the Act. On the recommendation of the Audit Committee, the Board has considered and approved the appointment of Sri P Raju Iyer, Practising Cost Accountant, as the Cost Auditor for the financial year ending March 31, 2022 at a remuneration of Rs 4,00,000 (Rupees Four Lakhs Only) in addition to reimbursement of travel and out-of-pocket expenses.

The proposal for remuneration as set out in the Notice is placed for consideration and ratification of the shareholders by way of an Ordinary Resolution. The Board recommends the resolution set forth in the notice (Agenda No 3) for approval by the members.

### Concern or interest, financial or otherwise of Directors and Key Managerial Personnel and their relatives

No Director or Key Managerial Personnel or their relative is concerned or interested in this item of business.

By Order of the Board

**R DILIP KUMAR** 

Chennai May 6, 2021 Vice President – Finance & Company Secretary

PARTICULARS OF DIRECTORS SEEKING RE-APPOINTMENT (AGENDA NO 2) AS REQUIRED TO BE FURNISHED UNDER THE SECRETARIAL STANDARD ON GENERAL MEETINGS / REGULATION 36(3) OF THE SEBI (LISTING OBLIGATIONS AND DISCLOSURE REQUIREMENTS) REGULATIONS, 2015.

### **AGENDA NO 2**

Name	Ms Arathi Krishna			
Age	53 years			
DIN	00517456			
Qualification	Master of Arts (MA) in Economics from the Stella Maris College; Master of Business Administration (MBA) from the University of Michigan Business School, USA.			
Experience	Ms Arathi Krishna had undergone on-the-job training in USA after completion of her MBA Program. She started her career in 1990 as a Management Trainee in the Company. After training, she was appointed as Manager – Business Strategy and Systems in 1993 and became General Manager in 1998. Through her work experience in India and abroad, she has acquired wide managerial and business administration skills. She was appointed as Managing Director (designated as Executive Director) effective May 3, 2006. She was re-appointed as Managing Director (designated as Joint Managing Director) effective May 3, 2011 and subsequently re-appointed for a period of five years with effect from May 3, 2016 and for a further period of five years with effect from May 3, 2021. She was re-designated as the Managing Director of the Company effective, April 20, 2018.  She is a Whole-time Key Managerial Personnel as defined under Section 203 of the Companies Act, 2013.			
Current remuneration (last drawn remuneration)	₹ 130.94 lakhs per annum			
Date of first appointment on the Board	May 3, 2006			
Shareholding in the Company	47,040 Equity Shares of ₹ 1/- each			
Relationship with other Directors, Manager and other Key Managerial Personnel of the Company	Related to the Chairman / Joint Managing Director / Ms Preethi Krishna, Non-Executive Non-Independent Director of the Company.			
Number of meetings of the Board attended during the year	6 (Six) during the financial year 2020 - 2021 out of 6 meetings 1 (One) during the financial year 2021 - 2022 out of 1 meeting			
Other Directorships, Memberships / Chairmanship of Committees of other Boards	Name of the Company Directorship Committee Membership			
	Sunfast TVS Limited Director -			
	TVS Engineering Director - Limited -			
Nature of expertise in specific functional area	General Management / Marketing / Sales / Project Management / Risk Management / Human Resources			

### NOTES:

- 1. In view of the massive outbreak of the Coronavirus pandemic, the Ministry of Corporate Affairs ("MCA") vide its circular dated January 13, 2021 read with circulars dated April 8, 2020, April 13, 2020 and May 5, 2020 (collectively referred to as "MCA Circulars") and the Securities and Exchange Board of India (SEBI) vide its circular dated January 15, 2021 read with circular dated May 12, 2020 permitted the holding of the Annual General Meeting ("AGM") through VC / OAVM, without the physical presence of the Members at a common venue. In compliance with the provisions of the Companies Act, 2013, SEBI (Listing Obligations and Disclosure Requirements) Regulations, 2015 ("SEBI Listing Regulations") and MCA Circulars, the AGM of the Company is being held through VC / OAVM.
- 2. Pursuant to the provisions of the Companies Act, 2013, a Member entitled to attend and vote at the AGM is entitled to appoint a proxy to attend and vote on his/her behalf and the proxy need not be a Member of the Company. Since this AGM is being held pursuant to the MCA and SEBI Circulars through VC / OAVM, physical attendance of Members has been dispensed with. Accordingly, the facility for appointment of proxies by the Members will not be available for the AGM and hence the Proxy Form and Attendance Slip are not annexed to this Notice.
- 3. A Statement pursuant to Section 102(1) of the Companies Act, 2013 setting out the material facts in respect of special business in Agenda No 3 of the Notice is annexed hereto.
- Members desiring any information as regards financial statement are requested to write to the Company on or before August 16, 2021 through e-mail at investorshelpdesk@sfl.co.in. The same will be replied by the management suitably.
- 5. In the case of joint holders, the vote of the first holder who tenders a vote shall be accepted to the exclusion of the votes of the other joint holders.
- 6. Members, holding shares in physical form, are requested to notify / send the following to the Registrar and Share Transfer Agent (Integrated Registry Management Services Private Limited) of the Company:
  - a) any change in their address / bank mandate.
  - b) particulars of their bank account, in case they have not been sent earlier.
  - c) nomination in Form SH-13, in duplicate, as provided under Section 72 of the Companies Act, 2013, in case they have not been sent earlier.
  - d) share certificate(s) held in multiple accounts in identical names or joint accounts in the same order of names, for consolidation of such shareholdings into one account.
  - e) The Securities and Exchange Board of India had mandated that any requests for effecting transfer of securities, shall not be processed unless the securities are held in the dematerialized form with a depository. The members are therefore requested to initiate necessary steps to dematerialise your shares, which are held in physical form.
- 7. Members who have not yet registered their e-mail addresses, Permanent Account Number (PAN) and mobile numbers are requested to update the said details in the records of the relevant depositories (National Securities Depository Limited / Central Depository Services (India) Limited) through their depository participants (Or) may contact the Registrar and Share Transfer Agent, Sri S Sriram, Deputy General Manager, Integrated Registry Management Services Private Limited, Kences Towers, 2nd Floor, No 1, Ramakrishna Street, North Usman Road, T Nagar, Chennai 600 017, Telephone: 91-44-28140801-803, E-mail: srirams@integratedindia.in for receiving any documents / communication from the Company.
- 8. Members whose shareholding is in electronic mode are requested to notify change in address, if any, and update bank account details to their respective depository participant(s). We also request the members to utilise the Electronic Clearing System (ECS) for receiving dividends.
- 9. Details of dividend declared by the Company from financial year 2013-2014 onwards are given below:

Financial Year	Pay-out	Date of Declaration	Date of completion of seven years period	Due date for transfer to IEPF
2013-2014	2 <sup>nd</sup> Interim	29-05-2014	05-07-2021	04-08-2021
2014-2015	1 <sup>st</sup> Interim	06-11-2014	13-12-2021	12-01-2022
2014-2015	2 <sup>nd</sup> Interim	29-05-2015	05-07-2022	04-08-2022
2015-2016	1 <sup>st</sup> Interim	02-11-2015	09-12-2022	08-01-2023
2015-2016	2 <sup>nd</sup> Interim	09-03-2016	15-04-2023	15-05-2023

Financial Year	Pay-out	Date of Declaration	Date of completion of seven years period	Due date for transfer to IEPF
2016-2017	Interim	02-11-2016	03-12-2023	02-01-2024
2016-2017	Final	24-08-2017	27-09-2024	28-10-2024
2017-2018	1 <sup>st</sup> Interim	02-11-2017	09-12-2024	08-01-2025
2017-2018	2 <sup>nd</sup> Interim	09-05-2018	15-06-2025	15-07-2025
2018-2019	1 <sup>st</sup> Interim	29-10-2018	05-12-2025	04-01-2026
2018-2019	2 <sup>nd</sup> Interim	09-05-2019	15-06-2026	15-07-2026
2019-2020	1 <sup>st</sup> Interim	04-11-2019	11-12-2026	10-01-2027
2019-2020	2 <sup>nd</sup> Interim	26-02-2020	03-04-2027	03-05-2027
2020-2021	1 <sup>st</sup> Interim	04-11-2020	11-12-2027	10-01-2028
2020-2021	2 <sup>nd</sup> Interim	06-05-2021	12-06-2028	12-07-2028

Members who have not encashed their dividend warrants in respect of the above-mentioned period are requested to make their claim(s) by surrendering the uncashed warrants immediately to the Company.

- 10. Pursuant to the notification of Investor Education and Protection Fund (IEPF) Rules, 2016 by the Ministry of Corporate Affairs (MCA), relating to transfer of shares in respect of which dividend has not been claimed by the shareholders for *seven* consecutive years or more to IEPF Authority, the Company has duly transferred 53,985 equity shares during the financial year 2020-2021 to the IEPF Authority.
- 11. In compliance with the aforesaid MCA Circulars and SEBI Circular, the Notice of the AGM along with the Annual Report for the financial year 2020-2021 *inter-alia* indicating the process and manner of remote e-voting / e-voting during the meeting is being sent only through electronic mode to those Members whose email addresses are registered with the Company / Depositories.
- 12. The Register of Directors and Key Managerial Personnel and their shareholding, maintained under Section 170 of the Companies Act, 2013, and the Register of Contracts or Arrangements in which the Directors are interested, maintained under Section 189 of the Act, will be available electronically for inspection by the members during the AGM. All documents referred to in the notice will be available for electronic inspection. Members seeking to inspect such documents electronically can send an e-mail to investorshelpdesk@sfl.co.in.
- 13. Members may note that the Notice of AGM and the Annual Report for the financial year 2020-2021 will also be available on the Company's website **www.sundram.com**, websites of the Stock Exchanges i.e. BSE Limited and National Stock Exchange of India Limited at www.bseindia.com and www.nseindia.com respectively, and on the website of NSDL https://www.evoting.nsdl.com. For any communication in this regard, members may send their request letters to investorshelpdesk@sfl.co.in / srirams@integratedindia.in.
- 14. Corporate members are requested to provide a duly certified copy of the board resolution / power of attorney **on or before August 16, 2021 (Monday)** authorizing their representatives for the purpose of voting through remote e-voting or to participate and vote in the meeting through VC / OAVM.
- 15. Since the AGM will be held through VC / OAVM, the Route Map is not annexed in this Notice.
- 16. The Members can join the AGM through VC/OAVM either 15 minutes prior to the commencement of the meeting (Or) within 15 minutes from the scheduled time of the commencement of the Meeting by following the procedure mentioned in the Notice. The facility of participation at the AGM through video conference will be made available for 1,000 members on first-come first-serve basis. This will not include large Shareholders (Shareholders holding more than 2% shareholding), Promoters, Institutional Investors, Directors, Key Managerial Personnel, the Chairpersons of the Audit Committee, Nomination and Remuneration Committee and Stakeholders Relationship Committee and Auditors who are allowed to attend the AGM without restriction on account of first-come first-serve basis.
- 17. The attendance of the Members attending the AGM through VC/OAVM will be counted for the purpose of reckoning the quorum under Section 103 of the Companies Act, 2013.
- 18. In compliance with the aforesaid MCA Circulars, the video recordings of the AGM will be made available on the website of the Company, **www.sundram.com**.

### Voting through electronic means

Pursuant to the provisions of Section 108 of the Companies Act, 2013 read with Rule 20 of the Companies (Management and Administration) Rules, 2014, as amended from time to time and Regulation 44 of the SEBI (Listing Obligations & Disclosure Requirements) Regulations, 2015 (as amended), and the Circulars issued by MCA and SEBI, the Company is providing facility of remote e-voting / e-voting to its Members in respect of the business to be transacted at the AGM. For this purpose, the Company has entered into an agreement with National Securities Depository Limited (NSDL) for facilitating voting through electronic means, as the authorized agency. The facility of casting votes by a member using remote e-voting system as well as e-voting on the date of the Annual General Meeting will be provided by NSDL.

### The instructions for members to cast their votes through remote e-voting are given hereunder:-

The remote e-voting period begins on Tuesday, August 17, 2021 (9.00 am – Indian Standard Time) and ends on Thursday, August 19, 2021 (5.00 p.m. – Indian Standard Time). The remote e-voting module shall be disabled by NSDL for voting thereafter. Those Members, who will be present in the AGM through VC / OAVM facility and have not cast their vote on the Resolutions through remote e-voting and are otherwise not barred from doing so, shall be eligible to vote through e-voting system during the AGM.

### How do I vote electronically using NSDL e-Voting system?

The way to vote electronically on NSDL e-Voting system consists of "Two Steps" which are mentioned below:

Step 1: Log-in to NSDL e-Voting system at https://www.evoting.nsdl.com/

Step 2: Cast your vote electronically on NSDL e-Voting system.

Details on Step 1 are mentioned below:

How to Log-in to NSDL e-Voting website?

Step 1: Access to NSDL e-Voting system

### A. The procedure to login for e-Voting and joining virtual meeting for Individual shareholders holding securities in Demat mode

In terms of SEBI circular dated December 9, 2020 on e-Voting facility provided by Listed Companies, Individual shareholders holding securities in demat mode are allowed to vote through their demat account maintained with Depositories and Depository Participants. Shareholders are advised to update their mobile number and e-mail ID in their demat accounts in order to access e-Voting facility.

Login method for Individual shareholders holding securities in demat mode is given below:

Type of shareholders	Login Method
Individual Shareholders holding securities in demat mode with NSDL - Login through NSDL.	1. If you are already registered for NSDL IDeAS facility, please visit the e-Services website of NSDL. Open web browser by typing the following URL: <a href="https://eservices.nsdl.com/">https://eservices.nsdl.com/</a> either on a Personal Computer or on a mobile. Once the home page of e-Services is launched, click on the "Beneficial Owner" icon under "Login" which is available under "IDeAS" section. A new screen will open. You will have to enter your User ID and Password. After successful authentication, you will be able to see e-Voting services. Click on "Access to e-Voting" under e-Voting services and you will be able to see e-Voting page. Click on options available against Company name or e-Voting service provider - NSDL and you will be re-directed to NSDL e-Voting website for casting your vote during the remote e-Voting period or joining virtual meeting & voting during the meeting.
	2. If the user is not registered for IDeAS e-Services, option to register is available at https://eservices.nsdl.com. Select "Register Online for IDeAS" Portal or click at https://eservices.nsdl.com/SecureWeb/IdeasDirectReg.jsp
	3. Visit the e-Voting website of NSDL. Open the web browser by typing the following URL: https://www.evoting.nsdl.com/ either on a Personal Computer or on a mobile. Once the home page of e-Voting system is launched, click on the icon "Login" which is available under 'Shareholder/Member' section. A new screen will open. You will have to enter your User ID (i.e. Your 16 digit demat account number held with NSDL), Password/OTP and a Verification Code as shown on the screen. After successful authentication, you will be redirected to NSDL Depository site wherein you can see

	e-Voting page. Click on options available against Company name or <b>e-Voting service provider - NSDL</b> and you will be redirected to e-Voting website of NSDL for casting your vote during the remote e-Voting period or joining virtual meeting & voting during the meeting.
Individual Shareholders holding securities in demat mode with CDSL - Login through CDSL.	1. Existing users who have opted for Electronic Access to Securities Information / Electronic Access to Securities Information and Execution of Secured Transactions (Easi / Easiest) can login using their user id and password. Option will be made available to view the e-Voting page without any further authentication. The URL for users for login to Easi / Easiest is https://web.cdslindia.com/myeasi/home/login or www.cdslindia.com.
	2. After successful login of Easi / Easiest, the user will be able to view the e-Voting Menu. The Menu will have links of <b>e-Voting service provider i.e. NSDL</b> . Click on <b>NSDL</b> to cast your vote.
	3. If the user is not registered for Easi / Easiest, option to register is available at https://web.cdslindia.com/myeasi/Registration/EasiRegistration
	4. Alternatively, the users can directly access e-Voting page by providing Demat Account Number and PAN through a link available in <b>www.cdslindia.com</b> home page. The system will authenticate the user by sending a OTP on his / her registered Mobile & Email as registered in the demat Account. After successful authentication, the user will be provided links for the respective ESP i.e. <b>NSDL</b> where the e-Voting is in progress.
Individual Shareholders (holding securities in demat mode) - Login through their depository participants	You can also login using the login credentials of your demat account through your Depository Participant registered with NSDL/CDSL for e-Voting facility. Once logged in, you will be able to see e-Voting option. Once you click on e-Voting option, you will be redirected to NSDL/CDSL Depository site after successful authentication, wherein you can see e-Voting feature. Click on options available against Company name or <b>e-Voting service provider-NSDL</b> and you will be redirected to e-Voting website of NSDL for casting your vote during the remote e-Voting period or joining virtual meeting & voting during the meeting.

**Note:** Members who are unable to retrieve User ID/ Password are advised to use Forgot User ID and Forgot Password option available at above-mentioned website.

### Helpdesk for Individual Shareholders holding securities in demat mode for any technical issues related to login through Depository i.e. NSDL and CDSL.

Login type	Helpdesk details
Individual Shareholders holding securities in demat mode with NSDL	, , , , , , , , , , , , , , , , , , , ,
	Members facing any technical issue in login can contact CDSL helpdesk by sending a request at <b>helpdesk.evoting@cdslindia.com</b> or contact at 022-23058738 or 022-23058542-43

### B) The procedure to login for e-Voting for those shareholders other than Individual shareholders holding securities in demat mode and shareholders holding securities in physical mode.

- 1. Visit the e-Voting website of NSDL. Open web browser by typing the following URL: https://www.evoting.nsdl.com/either on a Personal Computer or on a mobile.
- 2. Once the home page of e-Voting system is launched, click on the icon "Login" which is available under 'Shareholders' section.
- 3. A new screen will open. You will have to enter your User ID, your Password and a Verification Code as shown on the screen.
  - Alternatively, if you are registered for NSDL eservices i.e. IDEAS, you can log-in at <a href="https://eservices.nsdl.com/">https://eservices.nsdl.com/</a> with your existing IDEAS login. Once you log-in to NSDL eservices after using your log-in credentials, click on e-Voting and you can proceed to Step 2 i.e. Cast your vote electronically.

4. Your User ID details are given below:

Manner of holding shares in Demat Form with NSDL or CDSL (through Depositories) or Physical	Your User ID is:
a) For Members who hold shares in demat form with NSDL through Depository Participant.	8 Character DP ID followed by 8 Digit Client ID For example if your DP ID is IN300*** and Client ID is 12*****.
b) For Members who hold shares in demat form with CDSL through Depository Participant.	16 Digit Beneficiary ID For example if your Beneficiary ID is 12*********** then your user ID is 12************************************
c) For Members holding shares in Physical Form.	EVEN Number followed by Folio Number registered with the company
	For example if EVEN is 101456 and folio number is 001*** then user ID is 101456001***

- 5. Your password details are given below:
  - a) If you are already registered for e-Voting, then you can use your existing password to login and cast your vote.
  - b) If you are using NSDL e-Voting system for the first time, you will need to retrieve the 'initial password' which was communicated to you by email through NSDL. Once you retrieve your 'initial password', you need to enter the 'initial password' and the system will force you to change your password.
  - c) How to retrieve your 'initial password'?
    - (i) If your email ID is registered in your demat account or with the Company, your 'initial password' is communicated to you on your email ID as mentioned above in Point No 5(b). Open the email and open the attachment i.e. a PDF file. The password to open the PDF file is your 8 digit client ID for NSDL account, last 8 digits of client ID for CDSL account or folio number for shares held in physical form. The PDF file contains your 'User ID' and your 'initial password'.
    - (ii) If your email ID is not registered, please follow steps mentioned below in **process for those shareholders** whose email ids are not registered.
- 6. If you are unable to retrieve or have not received the "Initial password" or have forgotten your password:
  - a) Click on "Forgot User Details/Password?" (If you are holding shares in your demat account with NSDL or CDSL) option available on <a href="https://www.evoting.nsdl.com">www.evoting.nsdl.com</a>.
  - b) <a href="mailto:Physical User Reset Password?">Physical User Reset Password?</a>" (If you are holding shares in physical mode) option available on <a href="https://www.evoting.nsdl.com">www.evoting.nsdl.com</a>.
  - c) If you are still unable to get the password by aforesaid two options, you can send a request at evoting@nsdl.co.in mentioning your demat account number/folio number, your PAN, your name and your registered address.
  - d) Members can also use the OTP (One Time Password) based login for casting the votes on the e-Voting system of NSDL.
- 7. After entering your password, tick on Agree to "Terms and Conditions" by selecting on the check box.
- 8. Now, you will have to click on "Login" button.
- 9. After you click on the "Login" button, Home page of e-Voting will open.

### Details on Step 2 are given below:

### How to cast your vote electronically on NSDL e-Voting system?

- 1. After successful login at Step 1, you will be able to see the Home Page.
- Select "EVEN" of Company for which you wish to cast your vote. Click on e-Voting. Then, click on Active Voting Cycles.
- 3. After click on Active Voting Cycles, you will be able to see all the companies "EVEN" in which you are holding shares and whose voting cycle is in active status.
- 4. Now you are ready for e-Voting as the Voting page opens.
- 5. Cast your vote by selecting appropriate options i.e. assent or dissent, verify/modify the number of shares for which you wish to cast your vote and click on "Submit" and also "Confirm" when prompted.
- 6. Upon confirmation, the message "Vote cast successfully" will be displayed.
- 7. You can also take the printout of the votes cast by you by clicking on the print option on the confirmation page.
- 8. Once you confirm your vote on the resolution, you will not be allowed to modify your vote.

#### **General Guidelines for shareholders**

Institutional shareholders (i.e. other than individuals, HUF, NRI etc.) are required to send scanned copy (PDF/JPG Format) of the relevant Board Resolution/ Authority letter etc. with attested specimen signature of the duly authorized signatory(ies) who are authorized to vote, to the Scrutinizer by e-mail to skco.cs@gmail.com/sriram.krishnamurthy@rediffmail.com with a copy marked to evoting@nsdl.co.in

It is strongly recommended not to share your password with any other person and take utmost care to keep your password confidential. Login to the e-voting website will be disabled upon five unsuccessful attempts to key in the correct password. In such an event, you will need to go through the "Forgot User Details/Password?" or "Physical User Reset Password?" option available on www.evoting.nsdl.com to reset the password.

In case of any queries, you may refer the Frequently Asked Questions (FAQs) for Shareholders and e-voting user manual for Shareholders available at the download section of <a href="www.evoting.nsdl.com">www.evoting.nsdl.com</a> or call on toll free no.: 1800-1020-990 and 1800-22-44-30 or send a request to NSDL at <a href="mailto:evoting@nsdl.co.in">evoting@nsdl.co.in</a>.

### Process for those shareholders whose email ids are not registered with the depositories for procuring user id and password and registration of e mail ids for e-voting for the resolutions set out in this notice:

- (1) In case shares are held in physical mode, please provide Folio No., Name of the shareholder, scanned copy of the share certificate (both sides), self-attested copies of PAN (Or) Aadhar Card by email to investorshelpdesk@sfl.co.in/ srirams@integratedindia.in.
- (2) In case shares are held in demat mode, please provide a copy of consolidated demat account statement, self-attested copies of PAN (Or) Aadhar card by email to investorshelpdesk@sfl.co.in / srirams@integratedindia.in.

Alternatively, member may send an e-mail request to **evoting@nsdl.co.in** for obtaining User ID and Password by providing the details mentioned at Point (1) or (2) as the case may be.

### The instructions for members to cast their votes through e-Voting on the day of the Annual General Meeting are given hereunder:-

- 1. The procedure for e-Voting on the day of AGM is same as the instructions mentioned above for remote e-voting.
- 2. Only those Members/ shareholders, who will be present in the AGM through VC / OAVM facility and have not casted their vote on the Resolutions through remote e-Voting and are otherwise not barred from doing so, shall be eligible to vote through e-Voting system during the AGM.
- 3. Members who have voted through remote e-voting will be eligible to attend the AGM. However, they will not be eligible to vote at the AGM.

For any grievances in connection with the facility for e-voting on the day of the AGM the shareholders may call on toll free no. 1800-1020-990 / 1800-224-430 or send a request to NSDL at **evoting@nsdl.co.in**.

### Instructions for members for attending the Annual General Meeting through VC / OAVM are given hereunder:

- 1. Member will be provided with a facility to attend the AGM through VC / OAVM through the NSDL e-Voting system. Members may access the same at https://www.evoting.nsdl.com under shareholders/members login by using the remote e-voting / e-voting credentials. The link for VC / OAVM will be available in shareholder/members login where the EVEN of Company will be displayed. Please note that the members who do not have the User ID and Password for e-Voting or have forgotten the User ID and Password may retrieve the same by following the remote e-Voting / e-Voting instructions mentioned in the notice to avoid last minute rush. Further members can also use the OTP based login for logging into the e-Voting system of NSDL.
- 2. Members are encouraged to join the Meeting through Laptops for better experience.
- 3. System requirements: Further, the members may ensure availability of a Camera to facilitate interface and use Internet Connection with good speed to avoid any disturbance during the meeting. Please note that participants connecting from Mobile Devices or Tablets or through Laptop connecting via Mobile Hotspot may experience Audio/Video loss due to fluctuation in their respective network and calls being received. It is therefore recommended to use Stable Wi-Fi or LAN Connection to mitigate any kind of aforesaid glitches.
- 4. Shareholders who would like to express their views or ask questions during the AGM may register themselves as a speaker by sending their request from their registered email address mentioning their name, DP ID and Client ID/folio number, PAN, mobile number at investorshelpdesk@sfl.co.in from August 13, 2021 (9:00 a.m. IST) to August 16, 2021 (5:00 p.m. IST). Those Members who have registered themselves as a speaker will only be allowed to express their views/ask questions during the AGM. The Company reserves the right to restrict the number of speakers depending on the availability of time for the AGM.

#### Other information

- i. The voting rights of the shareholders shall be in proportion to their shares of the paid-up equity share capital of the company as on the cut-off date, **August 13, 2021 (Friday)**. Once the vote on a resolution is cast by the shareholder, the shareholder shall not be allowed to change it subsequently.
- ii. Any person who acquires the shares of the Company and becomes a member of the Company after dispatch of the notice of AGM and the Annual Report through electronic mode, and holding shares as of the cut-off date August 13, 2021 (Friday), may obtain the login ID and password by sending a request to evoting@nsdl.co.in / srirams@integratedindia.in.
- iii. A person, whose name is recorded in the register of members or in the register of beneficial owners maintained by the depositories as on cut-off date only shall be entitled to avail the facility of remote e-voting or e-voting on the day of AGM.
- iv. The Company has appointed Sri K Sriram, Practicing Company Secretary (CP No.2215) as Scrutiniser to scrutinize the e-voting and remote e-voting process in a fair and transparent manner.
- v. The Scrutiniser shall, immediately after the conclusion of e-voting on the date of AGM first count the e-votes cast during the AGM, thereafter unblock the votes cast through remote e-voting in the presence of at least two witnesses not in the employment of the Company. The Scrutiniser shall within two working days of conclusion of the meeting submit his report of the total votes cast in favour or against, if any, to the Chairman / Managing Director / Joint Managing Director / Whole-Time Director and Chief Financial Officer / Vice President Finance & Company Secretary of the Company.
- vi. Subject to receipt of requisite number of votes, the resolutions shall be deemed to be passed on the date of the meeting, i.e., **August 20, 2021**. The results along with the Scrutiniser's Report shall be placed on the website of the Company **http://sundram.com/investors.php** and on the notice board of the Company at its registered office immediately after the declaration of result by the Chairman or a person authorized by him in writing. The results shall also be communicated to the Stock Exchanges, BSE Limited/National Stock Exchange of India Limited, Mumbai.

By Order of the Board

R DILIP KUMAR

Vice President – Finance & Company Secretary

Chennai May 6, 2021

### REPORT OF THE BOARD OF DIRECTORS

The Directors are pleased to present the Fifty Eighth Annual Report together with the audited financial statement for the year ended March 31, 2021.

FINANCIAL HIGH ICUTE (CTANDAL ONE)		₹ in Crores
FINANCIAL HIGHLIGHTS (STANDALONE)	2020 - 2021	2019 - 2020
Revenue from Operations	3,065.03	3,124.57
Other Income	16.57	20.44
Total Revenue	3,081.60	3,145.01
Total Expenditure	2,482.75	2,576.94
Gross Profit before interest, depreciation and taxes	598.85	568.07
Less: Interest	20.97	32.97
Exchange Losses / (Gains)	(6.81)	10.89
Depreciation	146.58	136.51
Provision for impairment of investments in subsidiaries	-	11.30
Profit before Tax	438.11	376.40
Less: Provision for tax	109.97	62.36
Profit after Tax	328.14	314.04
Add: Balance brought forward	154.44	*188.03
Balance available for appropriation	482.58	502.07
Appropriations		
Interim / Final Dividends	27.32	152.34
Tax on Interim Dividends	-	29.79
Transfer to Reserves	300.00	200.00
Transfer from special economic zone reinvestment reserve	-	(35.73)
Transfer from other comprehensive income to reserves	(0.44)	1.23
Balance carried forward	155.70	154.44
	482.58	502.07

<sup>\*</sup> Includes P&L carried forward balance of Sundram Precision Components Limited (an erstwhile wholly-owned subsidiary of the Company) on account of amalgamation with the Company.

### TRANSFER TO RESERVES

The Company has transferred ₹ 300 Crores to Reserves.

### **DIVIDEND**

The Board had earlier during the year, declared an interim dividend of ₹ 1.30/- per share (130%) absorbing a sum of ₹ 27.32 Crores and the same was paid to the shareholders on November 27, 2020. The Directors have decided to pay a Second Interim Dividend of ₹ 3.40 per share (340%), which, together with the first interim dividend, declared and paid earlier, would amount to a total dividend of ₹4.70/- per share

(470%) for the financial year 2020-2021. No final dividend has been recommended by the Board of Directors.

The Dividend Distribution Policy, formulated in accordance with Regulation 43A of the SEBI (Listing Obligations and Disclosure Requirements) Regulations, 2015 is available on the Company's website at:- http://sundram.com/pdf/corporate DividendDistributionPolicy020222017.pdf

#### CONSOLIDATED FINANCIAL STATEMENT

In addition to the financial statement, the audited Consolidated Financial Statement of the Company and all of the

subsidiaries prepared in the same form and manner as that of its own and in accordance with the applicable Accounting Standards (Ind AS), form part of the Annual Report.

Pursuant to the provisions of Section 136 of the Companies Act, 2013, the Company has placed separate audited / unaudited accounts in respect of each of subsidiary on its website, www.sundram.com. The Company shall provide a copy of audited / unaudited financial statement, as the case may be, as prepared in respect of each of its subsidiary, upon request by any of its shareholders.

### **CORPORATE GOVERNANCE**

A separate report on Corporate Governance together with a certificate from the Company's auditors confirming the compliance of conditions of Corporate Governance is enclosed to this report. *Management Discussion and Analysis* detailing the state of the company's affairs is also enclosed to this report (Please refer Page Nos. 35 to 41).

### **BUSINESS RESPONSIBILITY REPORT**

Pursuant to Regulation 34 of the SEBI (Listing Obligations and Disclosure Requirements) Regulations, 2015, the Business Responsibility Report for the year ended March 31, 2021 is enclosed to this report (Please refer Page Nos. 42 to 50).

#### **DIRECTORS**

The existing composition of the Company's Board is fully in conformity with the applicable provisions of the Companies Act, 2013 and Regulations 17 and 17A of the SEBI (Listing Obligations and Disclosure Requirements) Regulations, 2015 with regard to independent directors, women directors and maximum number of directorships in listed entities.

Sri Suresh Krishna (DIN: 00046919), has been re-appointed as the Chairman and Non-Executive Director for a period of 5 years effective, July 1, 2021.

Ms Arathi Krishna (DIN: 00517456) has been re-appointed as the Managing Director of the Company for a period of 5 years effective May 3, 2021.

Sri S Meenakshisundaram (DIN: 00513901) has been appointed as the Whole-Time Director (Designated as Whole-Time Director and Chief Financial Officer) for a period of 2 years effective June 11, 2020.

Ms Arathi Krishna, Managing Director (DIN: 00517456) of the Company is liable to retire by rotation at the ensuing Annual General Meeting (AGM), and being eligible, offers herself for re-appointment. Necessary resolution for her re-appointment is being placed for approval of the members at the AGM. The Board, therefore, recommends her re-appointment as a Director of the Company. A brief resume of Ms Arathi Krishna and other relevant information have been furnished in the notice convening the AGM.

## STATEMENT ON DECLARATION GIVEN BY INDEPENDENT DIRECTORS UNDER SUB-SECTION (7) OF SECTION 149

All the independent directors have submitted a declaration pursuant to Section 149(7) of the Companies Act, 2013 stating that they meet the criteria of independence as stipulated in Section 149(6).

### ANNUAL RETURN

In terms of the requirement of Section 134(3) read with Section 92(3) of the Companies Act, 2013, the draft annual return of the Company as on March 31, 2021 is available on the Company's website, <a href="https://www.sundram.com">www.sundram.com</a>.

#### **BOARD MEETINGS**

During the year, six meetings of the Board of Directors were held. The details of the meetings and the attendance are furnished in the Annual Report disclosures under Regulation 34 read with Schedule V of the SEBI (Listing Obligations and Disclosure Requirements) Regulations, 2015 which is attached to this Report (Please refer Page No 53).

### **DIRECTORS' RESPONSIBILITY STATEMENT**

Pursuant to Section 134(5) of the Companies Act, 2013, the Directors confirm that:

- a) in the preparation of annual accounts, the applicable accounting standards had been followed and there were no material departures.
- b) they had selected appropriate accounting policies and applied them consistently, and made judgments and estimates that have been made are reasonable and prudent so as to give a true and fair view of the state of affairs of the Company at the end of the financial year and of the profit of the Company for the year ended March 31, 2021.
- c) they had taken proper and sufficient care for the maintenance of adequate accounting records in accordance with the provisions of the Companies Act, 2013 for safeguarding the assets of the Company and for preventing and detecting fraud and other irregularities.
- d) they had prepared the annual accounts on a going concern basis.
- they had laid down the internal financial controls to be followed by the Company and such internal financial controls are adequate and are operating effectively.
- they had devised proper systems to ensure compliance with the provisions of all applicable laws and such systems were adequate and operating effectively.

### NOMINATION AND REMUNERATION POLICY

Salient features of the Policy:

The policy is to ensure that the remuneration is in line with best comparable market practices, as well as competitive *visà-vis* that of comparable companies both in India and other international markets, which will have a motivating effect to act as a driving force to ensure long term availability of talent and also retention of the best talents. The Policy will have due regard to the situation of the specific regions in which the Company operates.

A brief description about the Company's Nomination and Remuneration Policy on Directors' appointment and remuneration, including criteria for determining qualifications, positive attributes, independence of a Director and other related matters provided in Section 178(3) of the Companies Act, 2013 are provided in the Annual Report Disclosures under Regulation 34 and Schedule V of the SEBI (Listing Obligations and Disclosure Requirements) Regulations, 2015 (Please refer Page Nos. 55 & 56).

The Nomination and Remuneration Policy is available on the Company's website at:- <a href="https://sundram.com/pdf/corporate/">https://sundram.com/pdf/corporate/</a> NominationandRemunerationPolicy.pdf

## PARTICULARS OF LOANS, GUARANTEES OR INVESTMENTS UNDER SECTION 186 OF THE COMPANIES ACT, 2013

Particulars of loans given, investments made, guarantees given and securities provided along with the purpose for which the loan or guarantee or security is proposed to be utilised by the recipient is enclosed vide **Annexure - I**.

# PARTICULARS OF CONTRACTS OR ARRANGEMENTS WITH RELATED PARTIES (REFERRED TO IN SUBSECTION (1) OF SECTION 188 OF THE COMPANIES ACT, 2013)

All transactions with related parties were on arm's length basis and in the ordinary course of business. There was no material related party contract during the year. Form AOC-2 as required under Section 134 (3)(h) of the Companies Act, 2013 is enclosed vide **Annexure - II** to this report.

### MATERIAL CHANGES AND COMMITMENTS

There were no material changes and commitments, affecting the financial position of the Company, which have occurred between the end of the financial year of the Company to which the financial statements relate and the date of the report.

## CONSERVATION OF ENERGY, TECHNOLOGY ABSORPTION, FOREIGN EXCHANGE EARNINGS AND OUTGO

Information with respect to conservation of energy, technology absorption, foreign exchange earnings and outgo

pursuant to Section 134 of the Companies Act, 2013 read with Companies (Accounts) Rules, 2014 is enclosed vide **Annexure - III.** 

#### **RISK MANAGEMENT**

Brief description of terms of reference:-

- continuous review of business parameters on a regular basis by the management, including commodity hedging positions in a more transparent, detailed and uniform manner.
- ii. exercising prudence while incurring capital expenditure or outlays on new projects.
- iii. entering into long term contracts with customers to underwrite the capacities created
- iv. adoption of a diversified business model in terms of products, market segments, geography and customers to ensure that Company is able to withstand any instability in the entire business eco-system
- judicious approach to proportionate sourcing of inputs from indigenous and overseas markets in order to take advantage of commodity prices and exchange rate movements
- vi. monitoring, reviewing and hedging foreign exchange risks in accordance with the risk management policy

The Company manages its risks through continuous review of business parameters on a regular basis by the management. Insurable risks are analysed and insurance policies are taken to protect the company's interests. The Audit Committee is also informed periodically of the risks and concerns. Corrective actions and mitigation measures are taken as and when needed.

During the year, one meeting of the Risk Management Committee was held. The details of the meeting are furnished in the Annual Report disclosures under Regulation 34 and Schedule V of the SEBI (Listing Obligations and Disclosure Requirements) Regulations, 2015 which forms part of this Report (Please refer Page No 57).

### CORPORATE SOCIAL RESPONSIBILITY (CSR) POLICY AND IMPLEMENTATION

The salient features of the Policy are to:

- actively engage and extend support to the communities in which it operates and thus build a better, sustainable way of life by supporting the weaker sections of the society and thus contribute to the human development;
- ii. impel measures and to provide solutions that will balance economic, social and environmental issues; and
- work together with the employees with a commitment for adhering to responsible business practices in terms of quality management, environmental sustainability and support to the community.

The Company has undertaken activities as per the CSR Policy (available on the Company's website http://www.sundram.com/investors.php) and the Annual report on CSR activities is enclosed vide **Annexure** – **IV** forming part of this report.

The Company has amended its CSR Policy in line with the amendments introduced in the Companies ((Corporate Social Responsibility) Amendment Rules, 2021 and has also uploaded the amended policy in its website <a href="https://www.sundram.com/investors.php">www.sundram.com/investors.php</a> in accordance with the statutory provisions.

#### **BOARD EVALUATION**

Pursuant to the provisions of the Companies Act, 2013 and the SEBI (Listing Obligations and Disclosure Requirements) Regulations, 2015, the Board of Directors has carried out annual performance evaluation of its own performance, the Directors individually as well as the evaluation of the working of its Committees. The manner in which the evaluation has been carried out has been explained in the Annual Report disclosures under Regulation 34 and Schedule V of the SEBI (Listing Obligations and Disclosure Requirements) Regulations, 2015 which forms part of this report.

## PERFORMANCE AND FINANCIAL POSITION OF EACH OF THE SUBSIDIARIES, ASSOCIATES AND JOINT VENTURE

The Company has 6 Domestic Subsidiaries and 5 Overseas Subsidiaries. The financial performance of the subsidiaries during the financial year 2020-2021 is given hereunder:-

Sundram Fasteners (Zhejiang) Limited, China (SFZL, China), Cramlington Precision Forge Limited, United Kingdom (CPFL, UK) and TVS Next Inc., USA, (formerly known as TVS Infotech Inc.) are step-down overseas subsidiaries of the Company. The principal activity of SFZL, China is manufacture of fasteners and bearing housing and that of CPFL, UK is manufacture of precision forgings.

The total revenue from SFZL, China during the year under review was at ₹ 305.64 Crores as against ₹ 283.72 Crores in the previous year (January 2019 to March 2020). The net profit was at ₹ 21.09 Crores as against ₹ 9.23 Crores in the previous year.

The total revenue from CPFL, UK during the year under review was at ₹ 104.78 Crores as against ₹ 140.06 Crores in the previous year (January 2019 to March 2020). The net loss was at ₹ (5.08) Crores as against net loss at ₹ (16.72) Crores in the previous year.

The total revenue from TVS Next Inc., USA, (formerly known as TVS Infotech Inc., USA), a step-down overseas subsidiary during the year under review was at ₹ 5.02 Crores as against ₹ 10.86 Crores in the previous year. The net loss was at ₹ (0.36) Crores as against ₹ (0.26) Crores in the previous year .

The total revenue from Sundram International Limited, United Kingdom a wholly-owned overseas subsidiary during the year under review was at ₹ 31.19 Crores as against ₹ 2.94 Crores in the previous year. The net profit was at ₹ 4.19 Crores as against ₹ (36.09) Crores in the previous year due to the provision for diminution in the value of investments amounting to ₹ 37.12 Crores.

TVS Upasana Limited is a *wholly* owned subsidiary and is engaged in the manufacture of Spokes and Nipples, automobile kits, tools, dowel pins, small screws, Cold Extruded Parts and other parts catering to automotive industry. The total revenue from TVS Upasana Limited during the year under review was at ₹ 150.36 Crores as against ₹ 148.01 Crores in the previous year. The net profit was at ₹ 11.35 Crores as against ₹ 8.72 Crores in the previous year.

The total revenue from Sundram Non-Conventional Energy Systems Limited, a subsidiary during the year under review was at ₹ 2.75 Crores as against ₹ 2.93 Crores in the previous year. The net profit was at ₹ 1.57 Crores as against ₹ 1.64 Crores in the previous year.

The total revenue from Sundram Fasteners Investments Limited, a wholly-owned subsidiary during the year under review was at ₹ 0.004 Crores as against ₹ 0.008 Crores in the previous year. The net profit/(loss) was at ₹ (0.003) Crores as against ₹ (0.005) Crores in the previous year.

TVS Next Limited (Formerly known as TVS Infotech Limited) [TVSN], a subsidiary engaged in information technology business providing Enterprise Solutions for core industries like Manufacturing, Automotive and Distribution and focuses on off-shore and outsourcing operations for clients in India and the U.S.A. The total revenue from TVSN during the year under review was at ₹ 49.32 Crores as against ₹ 40.05 Crores in the previous year. The net profit was at ₹ 8.99 Crores as against ₹ 1.62 Crores in the previous year.

Sunfast TVS Limited (Sunfast), a *wholly* owned subsidiary is engaged in the business of marketing of aerospace and defence components. The total revenue from Sunfast during the year under review was at ₹ 0.09 Crores as against ₹ 0.003 Crores in the previous year. The net profit / (loss) was at ₹ 0.004 Crores as against ₹ (0.02) Crores during the year under review.

The total revenue from all the subsidiaries of the Company in aggregate during the year under review was at ₹ 648.77 Crores resulting in an overall contribution of 17.67% of the consolidated revenue.

Pursuant to the provisions of Section 129(3) of the Companies Act, 2013 read with Rule 5 of the Companies (Accounts) Rules, 2014, a statement containing salient features of the financial statement of the Company's subsidiaries, Associates and Joint Ventures in detail in Form AOC-1 is enclosed to the financial statement of the Company in Page No 198.

### **CHANGE IN THE NATURE OF BUSINESS**

There was no change in the nature of business of the Company during the financial year.

# NAMES OF COMPANIES WHICH HAVE BECOME OR CEASED TO BE COMPANY'S SUBSIDIARIES, JOINT VENTURES OR ASSOCIATE COMPANIES DURING THE YEAR

No Company has become or ceased to be Company's subsidiary, joint venture or associate company during the financial year 2020-2021.

### **PUBLIC DEPOSITS**

During the year, the Company has not accepted any deposits, within the meaning of Section 73 of the Companies Act, 2013 read with Companies (Acceptance of Deposits) Rules, 2014. No amount on account of principal or interest on deposits from public was outstanding as on Balance Sheet date.

### **REGULATORY / COURT ORDERS**

No significant and material orders were passed by the regulators or courts or tribunals impacting the going concern status of the Company and its future operations.

### PROCEEDINGS PENDING, IF ANY, UNDER THE INSOLVENCY AND BANKRUPTCY CODE, 2016

The Company has *neither* filed an application during the year under review *nor* are any proceedings pending under the Insolvency and Bankruptcy Code, 2016 as at March 31, 2021.

THE DETAILS OF DIFFERENCE BETWEEN AMOUNT OF THE VALUATION DONE AT THE TIME OF ONE TIME SETTLEMENT AND THE VALUATION DONE WHILE TAKING LOAN FROM THE BANKS OR FINANCIAL INSTITUTIONS ALONG WITH THE REASONS THEREOF.

No such event has occurred during the year under review.

### INTERNAL FINANCIAL CONTROLS OF THE COMPANY

The Company maintains all its financial records in Systems, Applications and Products (SAP) System and all financial transaction flow and approvals are routed through SAP. The Company has in-house internal audit team to monitor the effectiveness of internal financial controls, ensuring adequacy with respect to financial statement and verify whether the financial transaction flow in the organisation is

being done based on the approved policies of the Company. The internal auditor presents the internal audit report and the management comments on the internal audit observations every quarter to the Audit Committee. The internal control mechanisms are in place for safeguarding of assets, the prevention and detection of frauds and errors, the accuracy and completeness of the accounting records and timely preparation of reliable financial information.

### PARTICULARS OF EMPLOYEES AND RELATED DISCLOSURES

The statement in terms of Section 197(12) read with Rule 5 of the Companies (Appointment and Remuneration of Managerial Personnel) Rules, 2014 is enclosed vide **Annexure V** forming part of this report.

Pursuant to Section 136 (1) of the Companies Act, 2013, the report of the Board of Directors is being sent to the shareholders of the Company excluding the statement prescribed under Rule 5 of the Companies (Appointment and Remuneration) Rules, 2014. The statement is available for inspection by the shareholders at the Registered Office of the Company during business hours.

### STATUTORY AUDITORS

Pursuant to Section 139 of the Companies Act, 2013, M/s. B S R & Co. LLP, Chartered Accountants, Chennai, (Registration No. 101248 W / W- 100022 with the Institute of Chartered Accountants of India), were appointed as Statutory Auditors of the Company at the Fifty Fourth Annual General Meeting (AGM) of the Company for a consecutive period of five years commencing from the conclusion of the Fifty Fourth AGM (i.e., August 24, 2017).

### **SECRETARIAL AUDITORS**

Pursuant to the provisions of Section 204 of the Companies Act, 2013, the Board of Directors had appointed M/s S Krishnamurthy & Co., Company Secretaries, Chennai as the Secretarial Auditor of the Company for the financial year 2020-2021. Secretarial Audit Report issued by Sri K Sriram, Practising Company Secretary (CP No.2215), Partner, M/s. S Krishnamurthy & Co., Company Secretaries, Chennai in Form MR-3 is enclosed vide Annexure VI forming part of this report and does not contain any qualification. The Board of Directors has appointed M/s. S Krishnamurthy & Co., Company Secretaries, Chennai as the Secretarial Auditor of the Company for the financial year 2021-2022. Necessary consent has been received from them to act as Secretarial Auditors. M/s. S Krishnamurthy & Co, Company Secretaries holds Peer Review Certificate No 739/2020 dated May 28, 2020, issued by the Institute of Company Secretaries of India, which is valid for a period of 5 years from the date of issue.

### **COST AUDITOR**

In terms of Section 148 of the Companies Act, 2013 (the Act) read with Companies (Cost Records and Audit) Rules, 2014,

as amended, the Board of Directors has appointed Sri P Raju Iyer, Practising Cost Accountant (Membership No.6987) as the Cost Auditor for the financial year 2021-2022. The audit committee recommended his appointment and remuneration subject to the compliance of all the requirements as stipulated under the Act and circulars issued thereunder. As specified by the Central Government under Section 148(1) of the Companies Act, 2013, the cost records are required to be maintained by the Company and accordingly such accounts and records are made and maintained.

### DISCLOSURE UNDER THE SEXUAL HARASSMENT OF WOMEN AT WORKPLACE (PREVENTION, PROHIBITION AND REDRESSAL) ACT, 2013

The Company has adopted the Anti-Sexual Harassment Policy in line with the requirements of the Sexual Harassment of Women at the Workplace (Prevention, Prohibition & Redressal) Act, 2013. In compliance with the provisions under Section 4 of the Sexual Harassment of Women at the Workplace (Prevention, Prohibition & Redressal) Act, 2013, Internal Complaints Committee (ICC) of the Company has been constituted to redress complaints regarding sexual harassment. No complaint was received during the calendar year 2020.

### **SECRETARIAL STANDARDS**

The Institute of Company Secretaries of India has issued Secretarial Standards (Meetings of the Board and General Meetings) on various aspects of corporate law and practices. The Company has complied with each one of them, which are mandatory.

### WHISTLE BLOWER POLICY (VIGIL MECHANISM)

Pursuant to Sections 177(9) and (10) of the Companies Act, 2013 and Regulation 22 of the SEBI (Listing Obligations and

Disclosure Requirements) Regulations, 2015, the Company has a Vigil Mechanism through a Whistle Blower Policy. The details about the whistle blower policy are provided in the Annual Report Disclosures under Regulation 34 read with Schedule V of the SEBI (Listing Obligations and Disclosure Requirements) Regulations, 2015.

#### INDUSTRIAL RELATIONS

Industrial relations continued to remain congenial during the current year. The Directors thank the employees for their contribution to the progress of the Company during the year under review.

### **ACKNOWLEDGMENT**

The Directors wish to thank the Chinese Authorities, Officers of Haiyan County, Jiaxin City, Zhejiang province, Chinese tax and other administrative authorities for the support extended to Sundram Fasteners (Zhejiang) Limited, a step-down subsidiary. The Directors wish to thank One North East, the Regional Development Authority for Cramlington Precision Forge Limited, United Kingdom for the continued support extended to the step- down subsidiary. The Directors wish to thank the Company's bankers, State Electricity Boards in Tamil Nadu, Pondicherry, Telangana, Andhra Pradesh and Uttarakhand, customers and vendors, employees for all the assistance rendered by them from time to time.

On behalf of the Board

**SURESH KRISHNA** 

Chairman DIN: 00046919

May 6, 2021 Chennai

Particulars of loans, guarantees and investments under Section 186 of the Companies Act, 2013 during the financial year ended March 31, 2021 ₹ in crores

Name of the Body Corporate	Nature of relationship	Nature of transaction	Amount of transaction	Purpose for which the loan / security / acquisition / guarantee utilized by the recipient
Cramlington Precision Forge Limited, United Kingdom	Step-down subsidiary	Guarantee	28.07	For availing working capital facility from Bank
Sundaram Asset Management Co. Limited, Chennai, India:-				
(i) Sundaram Money Fund Scheme		Investment in	(i) 58.50	
(ii) Sundaram Overnight Direct Growth Fund Scheme	NA	Mutual Funds	(ii) 596.96	Treasury investments
(iii) Sundaram Ultra Short Term Fund Direct Growth Scheme			(iii) 26.00	
TVS Engineering Limited	Wholly-owned subsidiary	Investment in equity shares	0.90	For working capital and general corporate purposes.
Ki Mobility Solutions Private Limited	Please refer Note No 36 to the Financial Statement in Page No 125.	Investment in Compulsorily Convertible Preference Shares (Series A)	7.50	Investments (Digital technology / businesses in the after market service)

Annexure - II

Annexure - I

### Form No. AOC-2

(Pursuant to clause (h) of sub-section (3) of Section 134 of the Act and Rule 8(2) of the Companies (Accounts) Rules, 2014)

Form for disclosure of particulars of contracts / arrangements entered into by the Company with related parties referred to in sub-section (1) of section 188 of the Companies Act, 2013 including certain arms-length transactions under third proviso thereto

- Details of contracts or arrangements or transactions not at arm's length basis
   All contracts / arrangements / transactions with related parties were on arm's length basis and in the ordinary course of business.
- Details of material contracts or arrangement or transactions at arm's length basis
   There was no material related party contract or arrangement or transaction during the year.

On behalf of the Board

SURESH KRISHNA Chairman DIN: 00046919

May 6, 2021 Chennai

Annexure - III

The conservation of energy, technology absorption, foreign exchange earnings and outgo pursuant to the provisions of Section 134(3) (m) of the Companies Act, 2013 read with the Companies (Accounts) Rules, 2014:

#### **CONSERVATION OF ENERGY**

#### Conservation of Electrical Power:

The Company has taken specific initiatives towards conservation of both thermal and electrical energy, usage of alternate / renewable energy.

The total renewable power consumption aggregates to 1,016.14 lakh units during the financial year 2020-2021 (978 lakh units during the financial year 2019-2020) which represents 50.64% of total power consumption. The higher use of renewable power sources has resulted in reduction of emission of Green House Gases equivalent to 83,332.81 MT CO<sub>2</sub>.

All manufacturing units continue to maintain power factor towards unity.

a. The steps taken or impact on conservation of energy

Your company also focused on energy savings through various energy conservation projects as follows:-

- 1. Usage of Liquefied Petroleum Gas (LPG) Fired furnace in the process of melting aluminium for pressure die casting in the place of diesel fired furnace. Better combustion with LPG resulted in Fuel cost savings.
- 2. Installation of OFF delay timer to avoid Idle run of Forging machines motors in clutch type Forging Machines.
- 3. Minimizing lighting power consumption through replacement of 250W Metal Halide lamps with 120W LED lamps.
- 4. Usage of Cooling water as utility instead of Chilled water leveraging the higher heat transfer area in Heat exchangers.
- 5. Use of Variable Frequency Drive (VFD) control with Squirrel cage induction motor in heavy Duty Wire Drawing machine. Replacement of the existing slip ring induction motor enabled usage of VFD.
- 6. Voltage Optimization in Transformer for Motor energy loss.
- 7. Conventional man cooler replaced with energy efficient Brushless Direct Current (BLDC) man cooler.
- 8. Geomet cooling zone fan idle running eliminated by introducing interlock with product entry detection through sensor.
- 9. Installation of high efficiency IE3 motors on blowers.
- 10. Waste heat recovery with usage Heat pump in Dephos and Rinsing heater area.
- 11. Installation of energy efficient brush less DC motor driven ceiling fans in Canteen.
- 12. Arresting leakage of Compressed air and optimal utilization of Air compressor based on demand.
- b. The steps taken by the Company for utilizing alternate sources of energy:

During the year under review, the installation of roof top solar of 0.353 MWp capacity at the Company's Krishnapuram Unit added to the existing capacity of 2.344 MWp taking the total installed roof top solar power plant of capacity to 2.697 MWp. The total generation from onsite RT Solar generated 30.78 lakhs units of solar power during the Financial Year 2020-21 (29 lakhs units during the Financial Year 2019-2020).

### **TECHNOLOGY ABSORPTION**

(i)	The efforts made towards technology absorption	Development of enhanced hexalobular head screws/bolts for drivetrain applications in automotive applications.     Development of Spline formation in cold forging.		
(ii)	The benefits like product improvement, cost reduction, product development or import substitution;	The efforts made towards technology absorption has led to:  i. Development of products for new applications and market.  ii. Reduction of manufacturing lead time / costs through elimination change in process		
(iii)	Imported Technology			
	a) Details of technology imported			
	b) The year of import			
	c) Whether the technology has been fully absorbed	Not Applicable		
	d) If not fully absorbed, areas where absorption has not taken place, and the reasons thereof; and			
(iv)	Expenditure on Research and Development	Capital Expenditure :	₹ 0.12 crores	
		Revenue Expenditure :	₹ 11.90 crores	
		Total Research & Development Expenditure:		
		(Net of revenue)	₹ 12.02 crores	

### FOREIGN EXCHANGE EARNINGS AND OUTGO

The total foreign exchange earned and used are as under:

Foreign exchange earned	₹ 935.97 <i>crores</i>
Foreign exchange used	₹ 262.30 <i>crores</i>

The Company continues to be a net foreign exchange earner.

Annexure - IV

### ANNUAL REPORT ON CORPORATE SOCIAL REPSONSIBILITY (CSR) ACTIVITIES FOR THE FINANCIAL YEAR 2020-2021

### 1. Brief Outline of the Company's CSR Policy

The Company has framed the CSR Policy pursuant to the Companies Act, 2013 and the Companies (Corporate Social Responsibility Policy) Rules, 2014 as amended by the Companies (CSR Policy) Amendment Rules, 2021.

### Our social responsibility initiatives

Sundram Fasteners Limited (the Company) believes that being socially responsible, delivering profitable growth and meeting expectations of our stakeholders is fundamental to preserve the strong reputation of the TVS brand. Further to its corporate social responsibility policy, the Company has been constantly creating newer opportunities for the community in which it operates by leveraging its resources. In such a process, the Company also collaborates with specialist organizations, to have a long-term positive impact in the community surrounding its operations and in remote villages. Among other areas, the Company has been primarily focusing on two important socially relevant themes-"education and healthcare". The Company is strongly progressing in this arena and has been creating its impact on society by contributing to the development of the community.

### **Educational initiatives**

Sundram Matriculation Higher Secondary School

The Company founded an English medium higher secondary co-educational school in Aviyur Village in Virudhunagar district of Tamil Nadu over 26 years ago to provide high-quality education with modern facilities to children. The School is run under the CSR arm of the company - Krishna Educational Society. The Company bears the entire cost of running the school. The project focuses on providing quality education to 480 students from 8 villages near Krishnapuram plant through Sundram Matriculation Higher Secondary School.

Primary education and higher education - Collaborating for positive impact

In addition to deploying our own resources, the Company has worked along with specialist organisations to expand its footprint in support of a project on primary education and higher education. With a view of supporting the higher education of indigent students, the Company extended support to meritorious students from Chennai for their undergraduate education, which otherwise they may not be able to afford and would have deterred them from completing their education.

Apart from this, the Company also supported the Clarke School for the Deaf, a school that aims to educate, train and rehabilitate the hearing impaired, intellectually challenged, deaf-blind and differently abled children and to help them avail all the privileges that are available to the able bodied. The Company extended its support to Vidyaniketan Matriculation Higher Secondary School for providing sponsorship to students from backward families and unemployed parents.

The Company also supported on a request from the Andhra Pradesh Government in its initiative 'Connect to Andhra', a registered society under the Andhra Pradesh Societies Registration Act, 2001 for construction of class rooms, wash rooms, black boards and other amenities in five Government Primary schools identified by the Government of Andhra Pradesh.

The Company had extended to support other external educational and welfare schemes.

Support to the underprivileged and marginalized sections of the society

Through BALM – Sundram Fasteners "Centre for Research and Social Action in Mental Health" the Company has augmented its support to bridge the treatment gap in mental health in the country. The Centre liaisons with various Government bodies to provide community mental health programme by strengthening the District Mental Health Programme (DMHP), creating exit pathways for people with mental illness incarcerated in the state mental hospitals by reintegrating them with their family and/or providing access to independent living options etc. The Centre actively conducts research to support the formulations of policies for Evidence-Based Practices in Mental Health Care in India.

The Centre also undertakes the training of mental health professionals through post graduate and diploma courses. So far, 7 batches of the post graduate program (287 students) have graduated and 9 batches (184 students) have completed the diploma courses. The students at the Centre have the opportunity to be part of a completely immersive education system, with strong roots in practice, and exposure to the real world. The Centre's success lies in student's applying the values they have learnt at the Centre in day-to-day practice, as changemakers in the sector.

SFL has also supported to setup a Central library for the students at BALM providing them access to world-class research and studies on Mental Health.

#### Healthcare

In view of the widespread inadequacies and inequalities in the rural areas, it is imperative to identify and assess development needs and initiatives required for the community that will address their needs consistently and effectively to ensure balanced growth. In this context, the Company has identified rural health as an important factor in rural development. The Company offers free of cost medical facilities to villages near its Krishnapuram plant (Aviyur, Virudhunagar district near the outskirts of Madurai) through its CSR arm, Krishna Educational Society thereby benefitting about 2,500 families through the programme. The medical centre has a dual role in providing medical care and educating people through training programmes on various health-related issues. The Company also provides primary medical care to people belonging to a poor community in eight villages in Nagapattinam district of Tamil Nadu.

In addition to the above, the Company also supports children diagnosed with cancer, heart surgeries for needy children suffering from congenital and rheumatic heart disease, leprosy but cannot afford the cost of the treatment. The Company covers the complete treatment expense of these children for the entire period of treatment.

Apart from this, the Company has contributed towards construction of the new Dementia Care Centre by Schizophrenia Research Foundation (India). This facility will be a unique, state of the art facility to provide comprehensive care to persons with Dementia and their families. The facility will also have a dedicated research center - "Sundram Fasteners Centre for Dementia Research".

### Relief measures to combat Coronavirus (Covid-19) Pandemic

The Company has taken various measures and initiatives to support the nation's fight against the Coronavirus Pandemic. The Company had contributed a sum of ₹ 3 Crores to Tamil Nadu Chief Minister's Public Relief Fund, which was subsequently transferred to Tamil Nadu State Disaster Management Authority towards relief measures to combat Covid-19.

Apart from the above, the Company has donated critical medical care equipments to hospitals / healthcare facilities. The Company also extended support to various Non-Governmental Organisations by supplying food kits such as rice, grains, water, other necessary provisions and hygiene kits like face masks, disinfectant, sanitisers to provide relief to the vulnerable and most needy sections of the society.

### Art and culture

With a view to promoting art and culture, the Company has extended support towards workshops that are aimed at supporting the practices of young art students and engage them in process-intensive and practice-based learning.

### Sustainable environment

The Company has been making a documentary to showcase the rich diversity of species and habitats that Tamil Nadu state holds and use this film as an opportunity to communicate key environmental issues of our times including examples where people continue to share space and co-exist with wildlife.

### Other social development initiatives by employees of the Company

The Company has always been encouraging its employees to volunteer their time and effort in CSR initiatives to serve the disadvantaged and make a difference by volunteering at least one working day per year towards a social cause of their choice. The employees participate in various CSR initiatives, in the area of education, health and community outreach programmes initiated either by the Company or in association with other organizations and NGOs.

Initiated in the year 2013, employees have strongly supported the CSR volunteering movement led by the motto "SFL and You can make a difference". Every year, 100% of the employees participate in the monetary donation program towards societal needs as well as the employee-volunteering program.

The Company will continue to strive towards its commitment to be socially responsible and provide avenues to make employees volunteering efforts meaningful and impactful.

### 2. Composition of CSR Committee

S. No.	Name of the Director	Designation / Nature of Directorship	Number of meetings of CSR Committee held during the year	Number of Meetings of CSR Committee attended during the year
1	Sri Suresh Krishna Chairman	Chairman of the Committee	1	1
2	Ms Arathi Krishna Managing Director	Member of the Committee	1	1
3	Ms Arundathi Krishna Joint Managing Director	Member of the Committee	1	1
4	Sri R Srinivasan Independent and Non-Executive Director	Member of the Committee	1	1

### 3. The Web-Link

The Company has framed a CSR Policy pursuant to the Companies Act, 2013. Our Corporate Social Responsibility Policy, composition of CSR Committee and the CSR projects approved by the Board can be accessed at <a href="http://www.sundram.com/investors.php">http://www.sundram.com/investors.php</a>

- **4.** Impact Assessment of CSR Projects carried out in pursuance of sub-rule (3) of rule 8 of the Companies (Corporate Social Responsibility Policy) Rules 2014, if applicable: **Not Applicable**
- 5. Details of the amount available for set off in pursuance of sub-rule (3) of rule 7 of the Companies (Corporate Social Responsibility Policy) Rules 2014 and amount required to set off for the financial year, if any: Nil
- 6. Average Net Profit of the Company as per Section 135(5): ₹ 51,871.94 Lakhs
- 7. (a) Two percent of average net profit of the Company as per Section 135 (5): ₹ 1,037.44 lakhs
  - (b) Surplus arising out of the CSR projects/programmes of the previous financial year: ₹ 53.60 lakhs
  - (c) Amount required to be set off for the financial year, if any: Nil
  - (d) Total CSR obligation for the financial year (7a+7b-7c): ₹ 1,091.04 lakhs
- 8. (a) CSR amount spent or unspent for the Financial Year

Total Amount		Amo	unt unspent (₹ in	lakhs)	
Spent for the Financial Year (₹ in lakhs)		sferred to Unspent per Section 135(6)		•	fied under Schedule 135(5)
(* III laklis)	Amount	Date of Transfer	Name of the Fund	Amount	Date of Transfer
1,091.94	N	IL		NIL	1

(b) Details of CSR amount spent against ongoing projects for the financial year:

CSR Name Registration No.						State District			
Mode of Implementation - Through Implementing Agency	Mode of Implementation – Direct (Yes/ No)	Amount spent in transferred to Lihe current Unspent CSR Account as Year (₹ in per Section Lakhs) 135(6) (in ₹)	Amount spent in for the the current project Financial (₹ in Year (₹ in Lakhs)	Amount allocated for the project (₹ in Lakhs)	Project duration	Location of the Project	Local area (Yes/No)	Item from the list of activities Local in area Schedule (Yes/No) VII to the Act.	Name of the Project
(11)	(10)	(6)	(8)	(7)	(9)	(2)	(4)	(3)	(2)

(c) Details of CSR amount spent against other than ongoing projects for the financial year:

₹ in Lakhs

(1)	of Implementation – Through implementing agency.	CSR Registration No*	Registration in progress	CSR00000593	Registration in progress	CSR00000593
(8)	Mode of Implementation – Through implementing agency.	Name	In association with Sugun Thomas Foundation	Through Krishna Educational Society, the CSR Arm of the Company	In association with Swami Dayananda Educational Trust (Aim for Seva)	In association with ZRII Trust through Krishna Educational Society (KES)
(7)	Mode of Implementation on	Direct (Yes/No)	o N	O Z	<u>8</u>	ON.
(9)	Amount spent for the	Project (र in Lakhs)	15.00	256.74	8.00	16.20
(5)	Location of the project	District	Chennai	Tamil Nadu Virudhunagar Andhra Chittoor (Near Pradesh Sricity, Tada Village)	Tiruvarur	Chennai
	Location c	State	Tamil Nadu	Tamil Nadu Andhra Pradesh	Tamil Nadu	Tamil Nadu
(4)	Local Area	(Yes/No)	Yes	Yes	Yes	Yes
(3)	Item from the list of activities in	Schedule VII to the Act.	Education	Education	Education	Education
(2)	Name of the Project		Scholarship for bright but marginalized children for their bigher studies	1 1	Supply of laptops / desktops to cater to the students' needs	Remedial classes for children with learning difficulties
(1)	တ	2	-	a	က	4

							Γ	
	ntation – Through ig agency.	CSR Registration No*	CSR00000593	Registration in progress	CSR00000593	CSR00001202	Registration in progress	
(8)	Mode of Implementation – Through implementing agency.	Name	In association with Clarke School for the Deaf and Mentally Retarded through Krishna Educational Society (KES)	In association with Connect to Andhra, a registered society under the Andhra Pradesh Societies Registration Act.	uith Vidyaniketan Matriculation Higher Secondary School through Krishna Educational Society (KES)	In association with Vaastu Foundation	In association with BALM – Banyan Academy of Leadership in Mental Health	
(7)	Mode of Implementation on	Direct (Yes/No)	o Z	°Z	°Z	No No	o <sub>N</sub>	Yes
(9)	Amount spent for the	Project (रै in Lakhs)	43.10	52.07	39.26	25.00	160.87	300.00
(5)	Location of the project	District	Chennai	Chittoor (Near Sricity, Tada Village)	Chennai	Nagapattinam	Chennai	Chennai
	Location	State	Tamil Nadu	Andhra Pradesh	Tamil Nadu	Tamil Nadu	Tamil Nadu	Tamil Nadu
(4)	Local Area	(Yes/No)	Yes	Yes	Yes	Yes	Yes	Yes
(3)	Item from the list of activities in	Schedule VII to the Act.	Education	Education	Education	Healthcare	Healthcare	Healthcare
(2)	Name of the Project		Support in operation of a school for the deaf and mentally retarded	Construction of class rooms, wash rooms, black boards and other amenities in Government Primary schools	Sponsorship to students from backward families and unemployed parents	Medical Welfare Project	Centre for Research and Social Action in Mental Health	Contribution to Tamil Nadu Chief Minister's Public Relief Fund, which was subsequently transferred to Tamil Nadu State Disaster Management Authority towards relief measures to combat Coronavirus (Covid-19) Pandemic.
(1)	တ	No	5	9	7	8	6	10

_								
	ıtation – Through ıg agency.	CSR Registration No*	CSR00000593	Registration in progress	Registration in progress	CSR0000593	Registration in progress	
(8)	Mode of Implementation – Through implementing agency.	Name	In association with Ray of Light Foundation through Krishna Educational Society (KES)	In association with Children's Heart Internationale MIOT (CHIME)	In association with Schizophrenia Research Foundation (India)	In association with Sasakawa -India Leprosy Foundation through Krishna Educational Society (KES)	In association with Kochi Biennale Foundation	Implemented by Nature InFocus Media Private Limited
(7)	Mode of Implementation on	Direct (Yes/No)	<b>8</b>	0 N	°N	O <sub>N</sub>	ON.	No
(9)	Amount spent for the	Project (₹ in Lakhs)	25.00	15.00	68.60	5.00	10.00	47.10
(5)	Location of the project	District	Chennai	Chennai	Chennai	New Delhi	Ernakulam	Tamil Nadu
	Location c	State	Tamil Nadu	Tamil Nadu	Tamil Nadu	New Delhi	Kerala	Tam
(4)	Local Area	(Yes/No)	Yes	Yes	Yes	ON.	ON.	Yes
(3)	Item from the list of activities in	Schedule VII to the Act.	Healthcare	Healthcare	Healthcare	Healthcare	Art and Culture	Environmental Sustainability
(2)	Name of the Project		Treatment for children suffering from cancer, whose families are below poverty line or belonging to low income groups	Free heart surgeries for needy children suffering from congenital and rheumatic heart disease	Construction of Dementia Care	Financial support for the welfare and care of children affected by Leprosy	Educational Workshop Support - The workshops are aimed at supporting the practices of young art students and engage them in process-intensive and practice-based learning.	Production of a documentary on Wildlife
£	တ	2	=	12	13	4	15	16

$\Xi$	(2)	(3)	(4)	)	(5)	(9)	(7)	(8)	3)
S	Name of the Project	Item from the list of activities in	Local Area	Location or	ocation of the project	Amount spent for the	Mode of Implementation on	Mode of Implemei implementi	Mode of Implementation – Through implementing agency.
2		Schedule VII to the Act.	(Yes/No)	State	District	Project (₹ in Lakhs)	Direct (Yes/No)	Name	CSR Registration No*
17	17   Livelihood enhancement project	Livelihood	Yes	Tamil Nadu	Chennai	2.00	No	In association	Registration in
	-Children's Home, Health clinic   Enhancement etc.	Enhancement						with East West Foundation	progress
					Total	1,091.94			

respect to the contribution made towards CSR activities for the Financial Year 2020-2021. However, unique registration numbers have been obtained by Krishna Educational Society and Vaastu Foundation during April 2021. Hence, the same has been disclosed against the contribution made to Krishna Pursuant to the CSR Amendment Rules, 2021 notified by the Ministry of Corporate Affairs, the requirement of obtaining unique CSR Registration Number by filing an e-form CSR-1 was effective April 1, 2021. In view of the above, the unique registration numbers has not been mentioned by the Company with Educational Society and Vaastu Foundation.

Amount spent in Administrative Overheads: Nil **©**  Amount spent on Impact Assessment, if applicable: Nil

(e)

Total Amount spent for the Financial Year (8b + 8c+8d +8e): ₹ 1,091.94 Lakhs

Excess amount for set off, if any

S No	Particulars	Amount (₹ in Lakhs)
( <u>i</u> )	Two percent of average net profit of the Company as per Section 135(5)	1,037.44
(ii)	Total Amount spent for the Financial Year	1,091.94
(iii)	Excess amount spent for the Financial Year [(ii) – (i)]	54.50
(iv)	Surplus arising out of the CSR projects or programmes or activities of the previous financial year, if any.	53.60
(x)	Amount available for set off in succeeding years [(iii) – (iv)]	06.0

Details of Unspent CSR amount for the preceding three financial years: (a) 6

Amount remaining to	be spent in succeeding financial year (in ₹)	
	t Sate of transfer fir	
Amount transferred to any fund specified under Schedule VII as per Section 135(6), if any.	Amount (₹ in Lakhs)	
Amount transf Schedule V	Name of the Fund	NIL
Amount spent	in the reporting Financial Year (₹ in Lakhs)	
Amount transferred to	unspent CSR Account under Section 135(6) (₹ in Lakhs)	
	Preceding Financial Year	
	S No	

28

(b) Details of CSR amount spent in the financial year for ongoing projects of the preceding financial year(s)

			NIL					
					commenced			
	Year (₹ in Lakhs)	Year (₹ in Lakhs)	(₹ in Lakhs)		project was			
	reporting Financial	reporting Financial	Project		which the			
spent at the end of Completed / Ongoing	spent at the end of	on the project in the	allocated for the	Duration	Yearin	Project	□	
Status of the Project –	Total Amount spent   Cumulative amount   Status of the Project	Total Amount spent	Total Amount	Project	Financial	Name of the	Project	s No

10. In case of creation or acquisition of capital asset, furnish the details relating to the asset so created or acquired through CSR spent in the Financial Year (Asset wise details): Not Applicable

- (a) Details of creation or acquisition of the capital asset: Not Applicable
- (b) Amount of CSR spent for creation or acquisition of capital asset: Nil
- (c) Details of the entity or public authority or beneficiary under whose name such capital Asset is registered, their address if any: Not Applicable
- (d) Provide details of the capital assets created or acquired (including complete address and location of the capital asset): Not Applicable
- 11. Specify the reasons, if the company has failed to spend two per cent of the average net profit as per Section 135(5)

Not Applicable. The Company has duly spent two percent of the average net profit towards CSR activities during the Financial Year 2020-2021.

Arathi Krishna

Managing Director DIN: 00517456

Chennai May 6, 2021

Suresh Krishna
Chairman and Non-Executive Director
Chairman of the CSR Committee
DIN: 00046919

Annexure V

### Statement of particulars as per Rule 5 of Companies (Appointment and Remuneration of Managerial Personnel) Rules, 2014

(i) The ratio of the remuneration of each Director to the median remuneration of the employees of the Company for the financial year and the percentage increase in remuneration of each Director, Chief Financial Officer, Chief Executive Officer, Company Secretary or Manager, if any, in the financial year:

S. No.	Name of the Directors	Designation	Ratio (times)	Percentage increase in remuneration
1	Sri Suresh Krishna	Chairman	10.04	# (81.33%)
2	Ms Arathi Krishna	Managing Director	24.11	# (63.17%)
3	Ms Arundathi Krishna	Joint Managing Director	23.58	#(66.98%)
4	Ms Preethi Krishna*	Director	0.55	50%
5	Sri R Srinivasan*	Director	0.88	41%
6	Sri B Muthuraman*	Director	0.59	45%
7	Sri Heramb R. Hajarnavis*	Director	0.85	17.9%
8	Sri S Mahalingam*	Director	0.64	-
9	Dr Nirmala Lakshman*	Director	0.59	14.2%
10	Sri S Meenakshisundaram	Whole-Time Director and Chief Financial Officer	19.49	(13.54%)
11	Sri R Dilip Kumar	Vice President – Finance & Company Secretary	N.A.	(8.31%)

<sup>\*</sup> Sitting fees were paid for attending Board / Committee meetings.

- (ii) The percentage increase in the median remuneration of employees in the financial year: 3.47%
- (iii) The number of permanent employees on the rolls of Company as on March 31, 2021: 2,968
- (iv) Average percentile increase already made in the salaries of employees other than the managerial personnel in the last financial year and its comparison with the percentile increase in the managerial remuneration and justification thereof and point out if there are any exceptional circumstances for increase in the managerial remuneration.
  - Average percentile increase / (decrease) made in the salaries of employees other than the managerial personnel in the last financial year i.e. 2020-2021 was (2.44%) whereas the decrease in the managerial remuneration for the same financial year was (69.72%).
- (v) It is hereby affirmed that the remuneration paid is as per the Remuneration Policy for Directors, Key Managerial Personnel and other Employees.

<sup>#</sup> The payment of Commission for the Financial Year 2020-2021 was voluntarily waived by the Chairman, Managing Director and the Joint Managing Director. Further, the Chairman had also voluntarily reduced his remuneration from ₹ 1 Crore to ₹ 50 lakhs during the Financial Year 2020-2021.

#### Form No. MR-3

### Secretarial Audit Report for the financial year ended March 31, 2021

[Pursuant to Section 204(1) of the Companies Act, 2013 and Rule No.9 of the Companies (Appointment and Remuneration of Managerial Personnel) Rules, 2014]

To the Members of

### Sundram Fasteners Limited.

[CIN:L35999TN1962PLC004943] 98-A, VII Floor, Dr. Radhakrishnan Salai, Mylapore, Chennai 600004

We have conducted a Secretarial Audit of the compliance of applicable statutory provisions and adherence to good corporate practices by SUNDRAM FASTENERS LIMITED (hereinafter called "the Company") during the financial year from April 1, 2020 to March 31, 2021 ("the year"/"audit period"/"period under review").

We conducted the Secretarial Audit in a manner that provided us a reasonable basis for evaluating the Company's corporate conducts/statutory compliances and expressing our opinion thereon.

We are issuing this report based on:

- (i) Our verification of the books, papers, minute books and other records maintained by the Company and furnished to us and scanned copies of some of them provided to us through e-mail where the same could not be physically furnished for verification due to the Central Government / State Government imposed lock-down restrictions, forms / returns filed and compliance related action taken by the Company during the financial year as well as after March 31, 2021 but before the issue of this audit report;
- (ii) Our **observations** during our visits to the registered office and some of the factories of the Company;
- (iii) Compliance certificates confirming compliance with all laws applicable to the Company given by the key managerial personnel / senior managerial personnel of the Company and taken on record by the Audit Committee/ Board of Directors; and
- (iv) Representations made, documents shown and information provided by the Company, its officers, agents and authorised representatives during our conduct of the Secretarial Audit.

We hereby report that, in our opinion, during the audit period covering the financial year ended on March 31, 2021 the Company has:

- Complied with the statutory provisions listed hereunder; and
- (ii) Board processes and compliance mechanism in place

to the extent, in the manner and subject to the reporting made hereinafter.

The members are requested to read this report along with our letter of even date annexed to this report as Annexure – A.

### Compliance with specific statutory provisions We further report that:

- 1.1. We have examined the books, papers, minute books and other records maintained by the Company and the forms, returns, reports, disclosures and information filed or disseminated during the year according to the applicable provisions / clauses of the Acts, Rules, Regulations, Standards and Agreements set out hereunder.
- 1.2. During the period under review, and also considering the compliance related action taken by the Company after March 31, 2021 but before the issue of this report, to the best of our knowledge and belief and based on the records, information, explanations and representations furnished to us, the Company's compliance with the said applicable provisions/ clauses of the Acts, Rules, Regulations, Standards and Agreements are as set out hereunder.

### 1.3. The Company has complied with:

- The Companies Act, 2013 and the rules made thereunder (the Act);
- (ii) The Securities Contracts (Regulation) Act, 1956 and the rules made thereunder;
- (iii) The Depositories Act, 1996 and the regulations and bye-laws framed thereunder;
- (iv) The Securities and Exchange Board of India (Substantial Acquisition of Shares and Takeovers) Regulations, 2011;
- (v) The Securities and Exchange Board of India (Prohibition of Insider Trading) Regulations, 2015;
- (vi) The Securities and Exchange Board of India (Listing Obligations and Disclosure Requirements) Regulations, 2015 (LODR);
- (vii) The listing agreements entered into by the Company with the National Stock Exchange of India Limited (NSE) and BSE Limited (BSE) (Agreements)

### 1.4. The Company has generally / broadly complied with:

 Foreign Exchange Management Act, 1999 and the rules and regulations made thereunder to the extent of

- (a) Overseas Direct Investment; and
- (b) External Commercial Borrowings.
- (ii) The following laws that are specifically applicable to the Company (Specific laws):
  - (a) The Special Economic Zones Act, 2005 and the rules made thereunder (for the units located in Special Economic Zones); and
  - (b) Export Oriented Unit Scheme (for the Company's units having letters of approval under the Scheme)
- (iii) The following Secretarial Standards issued by The Institute of Company Secretaries of India (Secretarial Standards):
  - (a) Meetings of the Board of Directors (SS-1) to the extent applicable to Board meetings; and
  - (b) On General Meetings (SS-2) to the extent applicable to the 57<sup>th</sup> Annual General Meeting and the 10<sup>th</sup> postal ballot.
- (iv) The Company has not adopted the Secretarial Standards on Dividend (SS-3) and the Secretarial Standards on Board's Report (SS-4) issued by the Institute of Company Secretaries of India, since they are not mandatory.
- 1.5. The Company was not required to comply with the following on account of the non - occurrence of events during the year:
  - Foreign Exchange Management Act, 1999 and the rules and regulations made thereunder to the extent of Foreign Direct Investments;
  - (ii) The Securities and Exchange Board of India (Registrars to an Issue and Share Transfer Agents) Regulations, 1993, regarding the Act and dealing with client;
  - (iii) The Securities and Exchange Board of India (Buyback of Securities) Regulations, 2018;
  - (iv) The Securities and Exchange Board of India (Issue and Listing of Debt Securities) Regulations, 2008;
  - (v) The Securities and Exchange Board of India (Issue of Capital and Disclosure Requirements) Regulations, 2018;
  - (vi) The Securities and Exchange Board of India (Delisting of Equity Shares) Regulations, 2009;and
  - (vii) The Securities and Exchange Board of India (Share Based Employee Benefits) Regulations, 2014.

### 2. Board processes:

### We further report that:

2.1 The constitution of the Board of Directors of the Company during the year was in compliance with the applicable provisions of the Act and LODR.

- 2.2 As on March 31, 2021 the Board has ten directors, out of whom there are:
  - Three Executive Directors;
  - (ii) Two Non-Executive Non-Independent Directors; and
  - (iii) Five Independent Directors.
- 2.3 As on March 31, 2021, the Board has four women directors out of whom there are:
  - (i) Two Executive Directors;
  - (ii) One Non-Executive Non-Independent director; and
  - (iii) One Independent Director.
- 2.4 The processes relating to the following changes in the composition of the Board of Directors during the year were carried out in compliance with the provisions of the Act and LODR:
  - (i) Appointment of a Whole-Time Director (Designated as Whole-Time Director and Chief Financial Officer) from June 11, 2020 to June 10 2022, subject to retirement by rotation;
  - (ii) Re-appointment of the Director retiring by rotation at the 57<sup>th</sup> Annual General Meeting held on September 16, 2020.
  - (iii) Re-appointment of the Chairman and Non-Executive Director for 5 (five) years from July 1, 2021, not subject to retirement by rotation, approved by the members through postal ballot on March 16, 2021; and
  - (iv) Re-appointment of Managing Director for 5 (five) years from May 3, 2021, approved by the members through postal ballot on March 16, 2021.
- 2.5 Adequate notice was given to all the Directors to enable them to plan their schedule for the Board meetings and the shorter notice given for 1 (one) meeting was in due compliance with statutory requirements.
- 2.6 Notice of Board meetings were sent at least 7 (seven) days in advance, except for 1 (one) meeting which was called at 5 (five) days' notice. The shorter notice was statutorily permissible on account of the presence of more than 1 (one) Independent Director at the said meeting.
- 2.7 Agenda and detailed notes on agenda were sent to the directors at least 7 (seven) days before the Board meetings (except in respect of the meeting held at a shorter notice) with the exception of the following items, which were either circulated separately or at the Board meetings and consent of the Board for so circulating them was duly obtained as required under SS-1:
  - (i) Supplementary agenda notes and annexures in respect of unpublished price sensitive information such as audited accounts/ results, unaudited financial results and connected papers; and
  - Additional subjects/information/ presentations and supplementary notes.

- 2.8 A system exists for directors to seek and obtain further information and clarifications on the agenda items before the meetings and for their meaningful participation at the meetings.
- 2.9 We noted from the minutes that, at the Board meetings held during the year:
  - (i) Majority decisions were carried through; and
  - (ii) No dissenting views were expressed by any Board member on any of the subject matters discussed, that were required to be captured and recorded as part of the minutes.

### 3. <u>Compliance mechanism</u> We further report that:

3.1 There are reasonably adequate systems and processes in the Company, commensurate with the Company's

Date: May 6, 2021 Place: Chennai size and operations, to monitor and ensure compliance with applicable laws, rules, regulations and guidelines. There is scope for further improvement in the compliance systems and processes, keeping pace with the growth in operations and increasing statutory requirements.

### 4. Specific events / actions We further report that:

4.1 There were no specific events and actions during the audit period, having a major bearing on the Company's affairs in pursuance of the above referred laws, rules, regulations and standards, during the year.

For S Krishnamurthy & Co.,

Company Secretaries, (Peer Review Certificate No 739/2020)

K Sriram,

Partner.

Membership No: F6312

Certificate of Practice No: 2215 UDIN: F006312C000250677

### Annexure – A to Secretarial Audit Report of even date

To the Members of Sundram Fasteners Limited, [CIN:L35999TN1962PLC004943] 98-A, VII Floor, Dr. Radhakrishnan Salai, Mylapore, Chennai 600004

Our Secretarial Audit Report (Form MR-3) of even date for the financial year ended March 31, 2021 is to be read along with this letter.

- 1. The Company's management is responsible for maintenance of secretarial records and compliance with the provisions of corporate and other applicable laws, rules, regulations and standards. Our responsibility is to express an opinion on the secretarial records produced for our audit.
- 2. We have followed such audit practices and processes as we considered appropriate to obtain reasonable assurance about the correctness of the contents of the secretarial records.
- 3. While forming an opinion on compliance and issuing this report, we have taken an overall view based on the compliance practices and procedures followed by the Company; and also considered compliance related action taken by the Company after March 31, 2021 but before the issue of this report.
- 4. We have considered compliance related actions taken by the Company based on independent legal / professional opinion obtained as being in compliance with law, wherever there was scope for multiple interpretations.
- 5. We have verified the secretarial records furnished to us on a test basis to see whether the correct facts are reflected therein. We also examined the compliance procedures followed by the Company on a test basis. We believe that the processes and practices we followed provide a reasonable basis for our opinion.
- 6. We have not verified the correctness and appropriateness of financial records and books of accounts of the Company.
- 7. We have obtained the Management's representation about compliance of laws, rules and regulations and happening of events, wherever required.
- 8. Our Secretarial Audit report is neither an assurance as to the future viability of the Company nor of the efficacy or effectiveness with which the management has conducted the affairs of the Company.

For S Krishnamurthy & Co.,

Company Secretaries,

(Peer Review Certificate No 739/2020)

K Sriram,

Partner.

Membership No: F6312 Certificate of Practice No: 2215 UDIN: F006312C000250677

Date: May 6, 2021 Place: Chennai

### Management Discussion and Analysis - FY: 2020-2021

### Industry structure and developments

The Company made a smart recovery in the second half of the fiscal year 2020-2021 and has achieved a quarter on quarter performance unparalleled in its history although the Coronavirus (Covid-19) Pandemic wreaked havoc on the global economy, unleashing the worst economic downturn since the Great Depression. The complete nationwide lockdown imposed by the Central and State Governments to contain the spread of the Covid-19 Pandemic had a negative impact on the social and economic factors with economic activity coming to a standstill since the last week of March 2020. This resulted in the aggregate demand plummeting across sectors aggravated by the global economic slowdown.

Given the lockdown, Companies were forced to completely close the manufacturing units for about 45 days. Consequently, the migrant workers had faced hardships and returned to their hometown. The automotive sector alone suffered about ₹ 2,300 Crores losses per day and an estimated job loss of about 3.5 lakh.

The pandemic resulting in shutting down of manufacture, loss of jobs and economies stuttering, meant a steep reduction in trade-both imports and exports. The fall in imports after the pandemic led to a huge imbalance in the demand and supply of containers, hitting the availability of containers for exports. In effect, containers remained stationary because of the fall in global trade. This impacted exports and worse, increased costs of shipping as compared to the pre-Covid rates.

The infrastructure and construction sectors had faced the headwinds from the Covid-19 Pandemic. The demand for the construction projects fell due to poor business sentiments, lower operating surpluses and incomes, diversion of funds for Covid-19 management, and credit and liquidity problems. In this entire crisis, the growth in the agricultural output resulted in healthy cash flows for the farming community and was favourable for the tractor industry. The tractor industry outperformed despite the Covid-19 pandemic. Riding on the pent-up demand, festive sales uptick and growing preference for personal mobility, the Country's leading passenger vehicle manufacturers started to show recovery since Q2 of the fiscal year 2021. The Commercial Vehicles (CVs) demand picked up in October 2020 due to local goods transportation resuming back to the pre-Covid levels. The rise in demand for the CVs followed the trend in the passenger vehicle sales seen in September 2020 and was a strong indicator of the impending recovery in the economy. The demand in the consumer electronics industry led to a surge in global demand for semiconductors, a critical component in the manufacturing of automotive electronics. Despite the shortage of semiconductors, the Company benefitted from export customers not altering their production schedules.

After a steep decline in April 2020, the overall growth rate of industrial production of core industries, namely, construction, mining, steel and cement sector started showing signs of progress. Due to an improvement in mining and infrastructural activities along with a pickup in the demand from the E-commerce sector, commercial vehicles saw a V-shaped recovery as the domestic sales in Q2-FY21 more than quadrupled sequentially. During Q3 of the fiscal year 2021, Automotive Original Equipment Manufacturers (OEMs) increased the production and pushed the inventories to dealers in anticipation of the rise in demand during the festive season. There was also pre-buying from Global OEMs due to a sharp economic recovery in the US market ahead of the US Presidential elections.

Towards the end of the year 2020, the situation normalised and the manufacturers started to get back on track. But the relief was little, as the increase in raw material prices, especially of steel, aluminium, copper and rubber affected the margins. Steel prices alone could adversely impact the most since the metal accounts for about 40 per cent of the input costs. The trend is likely to persist in the foreseeable future. The companies have been focusing on cost rationalisation to balance the rising material cost.

To support the economy, the Government announced various measures to infuse liquidity into the system. As a result, the economy was flushed with liquidity and credit availability was made to support the businesses. The exchange rate for the USD INR currency pair was stable for a major part of the year under review and is expected to be stable at INR 76 in the year ahead. The Company is a net foreign exchange earner and may stand to benefit on account of INR depreciation.

Power has been one of the major cost elements affecting the cost of manufacturing in India. The Central Electricity Authority has laid a roadmap for achieving 300 GW of Solar and 140 GW of Wind Capacity by 2030 to minimize the cost of generation. This is expected to be of huge benefit in terms of the cost of power besides contributing to environmental protection.

# **Segment-wise or Product Wise Performance**

The following table depicts the production trend of various segments in the automotive industry.

Category	Production				
0		April-March			
Segment/Sub-segment	2020-21	2019-20	% Change		
I Passenger Vehicles ( PVs )					
Passenger Cars	17,72,972	21,56,868	(17.80)		
Utility Vehicles (UVs)	11,82,085	11,36,209	4.04		
Vans	1,07,164	1,31,487	(18.50)		
Total Passenger Vehicles ( PVs )	30,62,221	34,24,564	(10.58)		
Il Commercial Vehicles (CVs)					
M&HCVs					
Passenger Carrier	10,010	44,289	(77.40)		
Goods Carrier	1,71,232	1,88,125	(8.98)		
Total M & HCVs	1,81,242	2,32,414	(22.02)		
LCVs					
Passenger Carrier	15,475	45,291	(65.83)		
Goods Carrier	4,28,222	4,79,020	(10.60)		
Total LCVs	4,43,697	5,24,311	(15.38)		
Total Commercial Vehicles	6,24,939	7,56,725	(17.42)		
III Three Wheelers					
Passenger Carrier	5,21,918	10,16,261	(48.64)		
Goods Carrier	89,253	1,16,721	(23.53)		
Total Three Wheelers	6,11,171	11,32,982	(46.06)		
IV Two Wheelers					
Scooter	45,56,398	60,26,741	(24.40)		
Motor Cycles	1,31,54,501	1,43,56,051	(8.37)		
Mopeds	6,36,218	9,05,189	(28.23)		
Electric Two Wheelers	2,824	6,49,678	(28.23)		
Total Two Wheelers	457	(2.07)	(14.14)		
Quadricycle	3,836	6,095	37.06		
Grand Total of All Categories	2,26,52,108	2,63,53,293	(14.04)		

Source: Society of Indian Automobile Manufacturers

# **Revenues**

# **Domestic Sales:**

Domestic sales of the Company increased by 3% from ₹ 1,900.97 Crores to ₹ 1,966.90 Crores, a creditable achievement considering the lockdown during Q1. The increase in domestic sales is attributable to strong domestic OEMs demand during  $3^{rd}$  and  $4^{th}$  quarter of the fiscal year 2021.

# **Export Sales:**

Export sales for the year was at ₹ 1,009.71 Crores, a reduction of 10% over the previous year export sales of ₹ 1,117.16 crores. The Company's continued investments towards the development and manufacture of new products are expected to result in improvement in performance in the years ahead.

## **Operating Revenues:**

The operating revenue of the Company was at ₹ 3,065.03 Crores (PY: ₹ 3,124.57 Crores).

## **Financial Performance:**

Steel is one of the principal raw materials used by the Company. The rise in commodity prices and domestic demand led to a sharp increase in steel prices during the year. Through judicious sourcing of steel through importation, the Company had been able to maintain the stability in the cost of materials. The Company mitigates its major raw material price risks, namely, steel by entering into long term supply contracts with the select suppliers. The Company's contracts with major OEMs provides for passing on to them, the increase in raw material costs.

The Company, through procuring from cost-effective alternative sources, has managed to keep the cost of power under control. The manpower cost has been kept under control by optimising the deployment of manpower. The payment of commission was voluntarily waived by the managerial personnel resulting in a substantial reduction in managerial remuneration as compared to the previous year.

During the financial year 2020-2021, PBIDT (Profit before interest, foreign exchange fluctuation, depreciation, exceptional income and tax) was at ₹ 598.85 Crores as against ₹ 568.07 Crores in the previous year, an increase of 5%.

Financing costs amounted to ₹ 14.16 Crores (₹ 43.86 Crores). The reduction in finance costs was due to a combination of reduction in average borrowings on account of efficient working capital management during the year under review and lower interest costs prevailing due to various measures introduced by the Reserve Bank of India to support the Government in its fight against the Coronavirus Pandemic. There has been a favourable exchange rate movement resulting in exchange gains in respect of the foreign currency borrowings.

Profit before tax was higher at ₹ 438.11 Crores (₹ 376.40 Crores). After providing for taxes, the Profit after Tax amounted to ₹ 328.14 Crores (₹ 314.04 Crores).

Summary of Operating Results:		₹ in Crores
Particulars	2020-21	2019-20
Net Revenue From Operations	3,065.03	3,124.57
Other Income	16.57	20.44
Total Income	3,081.60	3,145.01
Total Expenditure	2,482.75	2,576.94
Profit Before Interest, Depreciation And Tax (PBIDT)	598.85	568.07
Finance Cost	14.16	43.86
Depreciation/Amortization	146.58	136.51
Provision for impairment of investments in subsidiaries	-	11.30
Profit Before Tax (PBT)	438.11	376.40
Current Tax	104.64	93.96
Deferred Tax	5.33	(31.60)
Profit After Tax (PAT)	328.14	314.04

## Details of significant changes in key financial ratios:

Sr. No.	Key Ratios	Unit of measurement	Current year 2020-21	Previous year 2019-20	Significant change compared with previous year i.e. 25% or more	Detailed explanation for significant change
1	Debtors Turnover	Days	76	58	*	*
2	Inventory Turnover	Days	70	60	N.A.	N.A.
3	Interest Coverage Ratio	Times	21.57	13.08	*	*
4	Current Ratio	Times	1.65	1.30	*	*
5	Debt Equity Ratio	Times	0.20	0.34	*	*
6	Operating Profit Margin (%)	%	14.60	13.72	N.A.	N.A.
7	Net Profit Margin (%)	%	10.60	10.00	N.A.	N.A.

<sup>\*</sup> There was a surge in performance during the 3rd and 4th quarter resulting in higher level of receivables and inventory.

Details of any change in Return on Net Worth as compared to the immediately previous financial year along with a detailed explanation thereof:

Particulars	2020-21	2019-20
Return on Net worth**	15.1%	16.0%

<sup>\*\*</sup>The performance of the Company was affected during lockdown resulting in subdued performance, consequently the return on net worth is lower compared to the previous year.

The Company registered strong performance owing to increase in demand from domestic OEMs supported by festive sales uptick and growing preference for personal mobility, which resulted in higher turnover ratios.

# **Consolidated Performance:**

The total revenue from operations of the Company and its subsidiaries on a consolidated basis during the year under review was at ₹ 3,649.35 Crores as against ₹ 3,723.23 Crores.

# Capacities and Capital Expenditure:

During the year, the Company incurred ₹ 139.84 Crores towards capital expenditure on existing and new projects. The capital investments were incurred in tandem with the production plans of key customers.

## Awards:

During the year under review, the Company received Awards for its various units as given hereunder:-

- i. The Company's Autolec division located in Velappanchavadi, Chennai has won the 'Best Quality Performance' Award for the year 2020 from Danfoss, Denmark.
- ii. The Company's Metal Forms Division located in Hosur, Tamil Nadu received the "Perfect Quality 2020" Award from Nexteer Automotive.
- iii. The Company's Fasteners Division located in Puducherry has won the "Platinum Level' Award from Caterpillar Inc. for the year 2020.
- iv. The Company's Hot and Warm Forgings Division located in Puducherry received the Appreciation Certificate from John Deere India Private Limited for significant Quality Parts Per Million (PPM) Improvement for the year 2020.

## Human Resources, Total Quality Management, Industrial Relations, Learning and Development:

The Company believes that Human Resources are its key assets.

The Company continues its focus on the principles of Total Quality Management (TQM). During the Financial Year 2020-2021, the Company has initiated support to sub-contractors for implementing TQM systems and procedures through guidance and intensive training to improve their internal quality besides sustaining its existing Total Quality Management (TQM) activities. This has helped the organization to ensure zero customer complaints and also a reduction in internal rejections.

Employee safety was the topmost priority in the past year. During the difficult period of the national lockdown, the Company ensured regular communication with all its employees. From the time the pandemic started, the Company have constantly been creating awareness on preventive measures. Helpline numbers were provided to support the mental health of all employees. On reopening of the factories post lockdown, elaborate procedures were put in place covering all aspects of employee safety – right from company transportation to personal hygiene. Vigilance Officers were nominated at each location to ensure implementation and adherence to all the procedures. All employees were provided with masks, their temperature is checked and recorded in an exclusive 'SFL Nalam' app, an IT tool built to monitor and track the health of employees and their family members. Special arrangements have been made at the canteen to avoid crowding and to ensure social distancing. Measures were taken to ensure that even families of employees are taken care of by talking to them and creating awareness on Covid protocols.

As a part of Learning & Development initiatives, the Company conducted training programs on 'Mental Well-being' and 'Financial Well-Being' for all the employees. The aim of the programs was to create awareness on methods of taking care of mental health and avenues for investments and savings during difficult times. A unique feature during the year was that all the training programs were conducted through the online mode only. Employees took initiative and came forward to impart their knowledge to colleagues. There has been an increase in the number of internal trainers.

Even during Covid times, all the employees continued to contribute back to society by way of monetary support. CSR activities were focused on 'Health' during this year.

All the HR initiatives were moved to the online mode this year. Mentors and mentees met regularly through the medium of zoom. The focus on Total Employee Involvement (TEI) activities continued. Employees participate and bring about positive improvements through activities such as Suggestions, Quality Control Circles (QCC) and Quality Improvement Teams (QIT).

Industrial relations continued to remain cordial at all the manufacturing locations.

The focus for the organization in the coming year is to ensure that all employees and their family members are vaccinated, to ensure a healthy and productive workforce.

## Health, Safety and Environment:

The Company strives to manufacture products with zero pollution and zero accidents, by continuously improving its environmental and occupational health and safety management systems. The Company accords paramount importance to the health and safety of its employees. All major factories have obtained certification for conformance to ISO 18001 standards (Occupational Health and Safety Assessment Series).

The Company's manufacturing facilities primarily focus on energy efficiency, water conservation, usage of renewable energy including solar power, waste management and reduction in the use of hazardous chemicals. All major factories have obtained certification to ISO 14001 standards (Environmental Management Standards).

The Company took significant efforts to protect the health and safety of its employees at all levels since the Covid-19 outbreak. Stringent measures were taken to keep all our workplaces highly safe. The Company had put in place nearly 200 Standard Operating Procedures (SOPs) covering all the areas such as employee entry, exit, attendance recording, hand wash, canteens, material handling, transport vehicles etc. to ensure all the precautionary measures – disinfection of workplaces, hand sanitization, social distancing, hand washing, wearing a mask, temperature checking etc. were incorporated in day-to-day working. Modifications were done in the workstations, canteens, hand-wash areas, drinking water points, transport vehicles etc. to follow social distancing norms and other preventive measures. A massive vaccination drive was held encouraging the employees to get vaccinated as per the Government guidelines. The major health and safety measures taken during the fiscal year 2020-21 include,

- The Inception of Occupational Health Center at Hosur factory with round the clock medical staff.
- Installation of full-fledged fire hydrant systems with an exclusive water storage facility in Pondy, Hosur, Madurai, Mahindra City and Autolec plants.
- Sustained adherence to the Occupational Health & Safety Systems (ISO 45001 / ISO 18001) meeting all the standards.

The Company quickly adopted digital ways of conducting all its business meetings thus avoiding human contacts in groups.

On the environment front, the Company had gone in for modernization of Effluent Treatment Plants. The Company has successfully sustained ISO 14001 certification in all its plants meeting all the compliance requirements of an efficient and effective Environment Management System.

#### **Internal Control Systems:**

The Company has incorporated a well-aligned Enterprise Resource Planning (ERP) system. The ERP system integrates all transactions (end to end) executing all major functions i.e. sourcing and Procurement, Manufacturing, Costing, Finance, Dispatch and Sales with built-in checks and controls, benchmarked with the industry standards. Periodical review and evaluation is carried out on the adequacy, effectiveness and suitable improvements that are implemented in line with the requirements of the organization's operations and business.

Internal Policies and Standard Operating Procedures of the Company ensure accuracy and consistency in handling all key business transactions. Internal audit evaluates and reports on the relevance and adequacy of the Policies, Standard Operating Procedures, Checks and Controls covering all major processes. During the Financial Year 2020-2021, new initiatives have been implemented to enhance the effectiveness of the internal audit. On an ongoing basis, the Management and the Audit Committee review the internal controls covering operations, inventory, fixed assets, financial records and compliance to requirements under various statutes. The existing internal controls provide adequate assurance to the management for efficient business operations.

## Prospects, Risks and Concerns:

After two years of sluggishness, India's automobile sector is set to post double-digit growth next fiscal, supported by improving economic growth and personal incomes. Consumption data such as FMCG and auto sales, and Goods and Services Tax Act (GST) collections indicated demand recovery. With Government also allocating in the budget a sum of ₹ 5 Trillion for capital expenditure, it is expected to pave the way for faster growth in the automotive segment. This coupled with Government's initiative on rolling out vaccination drive and with a market shift for personal mobility-safety measures, the industry is expected to post strong performance in FY22.

The roll-out of financial subsidies under the Production-Linked Incentive (PLI) Scheme augurs well for the automotive sector. The new rules are likely to favour the creation of large manufacturing capacities by following the global standards in the Country. As per the Government's vision for Aatmanirbhar India, the PLI scheme is expected to incentivise global and domestic manufacturers to engage in high-volume, high-value production thereby increasing self-reliance and also, increasing exports. To support growth, the Government has also allocated funds for creating dedicated freight corridors to create a future-ready railway system by 2030, bringing down the logistic cost for the industry.

Focus on urban transportation will help to address congestion and adopt environment-friendly measures which will provide a fillip to the automotive sector. Innovative PPP (Public-Private Partnership) models will be in place to run more than 20,000 buses.

To support the passenger vehicle manufacturers, the Government has unveiled a vehicle scrapping policy under which consumers will get scrap value for the old vehicle. In addition, the registration fees is also proposed to be waived for the purchase of a new vehicle against the scrapping certificate besides a 25% rebate on the road tax. The voluntary vehicle scrappage policy along with mandatory vehicle fitness tests will aid personal and commercial vehicle demand. The continued focus on building rural and agricultural infrastructure and prioritising agriculture credit growth will have a long-term positive impact on the rural demand for passenger, small and light commercial vehicles. The enhanced outlay for infrastructure – railways, metro rail, rural – development projects will benefit the commercial vehicle, construction equipment and tractor segment.

The Government initially proposed for implementation of the new Labour Code with effect from April 1, 2021. However, the implementation was deferred based on representations received from various industry bodies. The Company is evaluating the impact of the implementation of the new Labour Code.

Despite easy monetary policies from the Reserve Bank of India (RBI) and other central banks, financial conditions have started tightening in 2021. The stress persists because of weak bank credit growth, high term premium and wider spreads on lower-rated corporate bonds. It is anticipated that 2022 could see tighter conditions owing to higher government borrowing leading to firmer government bond yields, moderation of excess liquidity by the RBI, adverse global factors like rising commodity prices, US treasury yields, and inflation.

India's FY 2021–22 defence budget addressed significant challenges due to the face-off on the northern borders. The armed forces have already made emergency purchases to plug the equipment and ammunition shortfalls. They required significant budgetary allocation to sustain the combat capability and build strong deterrence. The reduction in the customs duty on import of components or parts, including engines, for the manufacture of aircraft from 2.5% to nil is a welcome move. In India, the aerospace industry is growing significantly with the rising activities from both the defence and civil aviation sector. Defence and aerospace continue to be a strong pillar for India and key Government initiatives such as 'Make in India' to succeed. Government policies to promote self-reliance in defence and aerospace manufacturing have centred on the implementation of advanced technologies, thus improving the potential of domestic manufacturing and provide more opportunities for your Company.

# **Cautionary Statement**

Statements in this management discussion and analysis describing the Company's objectives, projections, estimates and expectations may be 'forward looking statements' within the meaning of applicable laws and regulations. Actual results might differ substantially or materially from those expressed or implied. Important developments that could affect the Company's operations include second wave of pandemic, a downtrend in the automobile industry – global or domestic or both, significant changes in the political and economic environment in India or key markets abroad, tax laws, litigation, labour relations, foreign currency fluctuations and interest costs. The impact of COVID-19 pandemic is yet to subside and may also affect the Company's operations.

41

# **Business Responsibility Report for the Financial Year 2020-21**

# Section A: General Information about the Company

1. Corporate Identity Number (CIN) of the Company: L35999TN1962PLC004943

2. Name of the Company: Sundram Fasteners Limited

3. Registered address: 98A, VII Floor, Dr Radhakrishnan Salai, Mylapore, Chennai 600 004

4. Website: www.sundram.com

5. E-mail id: investorshelpdesk@sfl.co.in

6. Financial Year reported: 2020-2021

7. Sector(s) that the Company is engaged in (industrial activity code-wise)

As per National Industrial Classification - 2008:

Section	Division	Description
C - Manufacturing	25	Manufacture of fabricated metal products, except machinery and equipment – Metal Fasteners.
G – Manufacture of motor vehicles, trailers and semi-trailers	29	Manufacture of motor vehicles, trailers and semitrailers – Parts and accessories for motor vehicles.

- 8. List three key products / services that the Company manufactures / provides (as in balance sheet)
  - i. High Tensile Fasteners
  - ii. Pump Assemblies, Engine and Transmission Components
  - iii. Hubs and Shafts
- 9. Total number of locations where business activity is undertaken by the Company

i. Number of international locations (details of major 5): 2

ii. Number of national locations : 11

10. Markets served by the Company – Local / State / National / International:

Local / State / National / International

## Section B: Financial Details of the Company (as on 31-03-2021)

1. Paid-up capital: ₹ 21.01 Crores

2. Total turnover: ₹3,081.60 Crores

3. Total profit after taxes: ₹ 328.14 Crores

4. Total Spending on Corporate Social Responsibility (CSR) as percentage of profit after tax (%)

The Company's total spending on CSR for FY 2020-2021 is 2% of the average profit after taxes in the previous three financial years.

- 5. List of activities in which expenditure in 4 above has been incurred:
  - i. Education
  - ii. Healthcare
  - iii. Environmental sustainability
  - iv. Art and Culture
  - v. Livelihood Enhancement

## **Section C: Other Details**

1. Does the Company have any Subsidiary Company / Companies?

Yes. The Company has 6 Domestic Subsidiaries and 5 Overseas Subsidiaries as on March 31, 2021.

- 2. Do the Subsidiary Company / Companies participate in the BR Initiatives of the parent Company? If yes, then indicate the number of such subsidiary company(s).
  - Business Responsibility initiatives of the Parent Company are generally followed by its manufacturing subsidiaries to the extent possible.
- 3. Do any other entity / entities (e.g. suppliers, distributors etc.) that the Company does business with participate in the BR initiatives of the Company? If yes, then indicate the percentage of such entity / entities? [Less than 30%, 30-60%, More than 60%]

No.

# **Section D: BR Information**

- 1. Details of Directors responsible for BR
  - (a) Details of the Director / Directors responsible for implementation of the BR policy / policies

DIN Number	Name	Designation		
00517456	Ms Arathi Krishna	Managing Director		

## (b) Details of the BR Head

S. No.	Particulars	Details
1	DIN Number	00517456
2	Name	Ms Arathi Krishna
3	Designation	Managing Director
4	Telephone Number	044-28478500
5	E-Mail ID	mdoffice@sfl.co.in

- 2. Principle wise BR Policy / Policies (Reply Y/N)
  - (a) Details of compliance (Reply in Y/N)

S. No.	Questions	Business Ethics	Product Responsibility	Wellbeing of Employees	Stakeholder Engagement	Human Rights	Environment	Public Policy	CSR	Customer Relations
1	Do you have a policy / policies for	Υ	Υ	Υ	Υ	Υ	Υ	NA	Υ	Y
2	Has the policy being formulated in consultation with the relevant stakeholders?	Υ	Υ	Υ	Υ	Υ	Υ	-	Υ	Y
3	Does the policy conform to any national / international standards? If yes, specify.*	Υ	Υ	Υ	Υ	Υ	Υ	-	Y	Y
4	Has the policy been approved by the Board? If yes, has it been signed by MD/owner/CEO/appropriate Board Director?	Υ	Y	Y	Y	Y	Υ	-	Υ	Y
5	Does the company have a specified committee of the Board / Director / Official to oversee the implementation of the policy?	Υ	Y	Y	Υ	Y	Υ	-	Υ	Y
6	Indicate the link for the policy to be viewed online?	**	**	**	**	**	**	-	**	**

S. No.	Questions	Business Ethics	Product Responsibility	Wellbeing of Employees	Stakeholder Engagement	Human Rights	Environment	Public Policy	CSR	Customer Relations
7	Has the policy been formally communicated to all relevant internal and external stakeholders?	Υ	Y	Υ	Υ	Υ	Υ	-	Y	Y
8	Does the Company have in-house structure to implement the policy / policies?	Υ	Υ	Υ	Υ	Υ	Υ	-	Υ	Υ
9	Does the Company have a grievance redressal mechanism related to the policy / policies to address stakeholders' grievances related to the policy / policies?	Y	Y	Υ	Υ	Υ	Υ	-	Y	Y
10	Has the Company carried out independent audit/ evaluation of the working of this policy by an internal or external agency?	N	N	Υ	N	N	Υ	-	Υ#	-

<sup>\*</sup> The policy with respect to Product Responsibility is in line with international standards and practices such as ISO/TS 16949 – 2009 and ISO 14001:2004 standards. The policies with respect to Environment are in line with ISO 14001 standards. The policy with respect to business ethics, wellbeing of employees and CSR meets the national regulatory requirements, such as Corporate Laws, Environmental Laws and the SEBI (Listing Obligations and Disclosure Requirements) Regulations, 2015.

# (b) If answer to S. No. 1 against any principle, is 'No', please explain why: (Tick up to 2 options)

S. No.	Questions	Business Ethics	Product Responsibility	Wellbeing of Employees	Stakeholder Engagement	Human Rights	Environment	Public Policy	CSR	Customer Relations
1	The Company has not understood the Principles	-	-	-	-	-	-	-	-	-
2	The Company is not at a stage where it finds itself in a position to formulate and implement the policies on specified principles	-	-	-	-	-	-	-	-	-
3	The Company does not have financial or manpower resources available for the task	-	-	-	-	-	-	-	-	-
4	It is planned to be done within next 6 months	-	-	-	-	-	-	-	-	-
5	It is planned to be done within the next 1 year	-	-	-	-	-	-	-	-	-
6	Any other reason	-	-	-	-	-	-	*	-	-

<sup>\*</sup> Considering the nature of Company's business, these principles have limited applicability. The Company complies with Regulations governing its operations and has taken initiatives to promote inclusive growth and environmental sustainability.

# 3. Governance related to BR

Indicate the frequency with which the Board of Directors, Committee of the Board or CEO to assess the BR performance of the Company. Within 3 months, 3-6 months, Annually, More than 1 year

The Company assesses the BR Report / performance on a quarterly basis.

Does the Company publish a BR or a Sustainability Report? What is the hyperlink for viewing this report? How frequently it is published?

Yes. The Business Responsibility Report is published annually and is available on the website under the following web link: <a href="http://www.sundram.com/investor.php">http://www.sundram.com/investor.php</a>

<sup>\*\*</sup>www.sundram.com/investor.php

<sup>\*</sup> As a part of Secretarial Audit by the Secretarial Auditor

## Section E: Principle wise performance

## Principle 1: Businesses should conduct and govern themselves with Ethics, Transparency and Accountability.

1. Does the policy relating to ethics, bribery and corruption cover only the Company? Yes / No. Does it extend to the Group / Joint Ventures / Suppliers / Contractors / NGOs / Others?

Yes. The Code of Business Conduct and Ethics policy covers only the Company.

2. How many stakeholder complaints have been received in the past financial year and what percentage was satisfactorily resolved by the management? If so, provide details thereof, in about 50 words or so.

From	Received during the year 2020-2021	Resolved during the year 2020-2021
Shareholders	1	1

One of the Shareholders of the Company had lodged a complaint with the Ministry of Corporate Affairs (MCA) with respect to Non-Receipt of Annual Report for the Financial Year 2019-2020.

In view of the massive outbreak of the Coronavirus pandemic, the Ministry of Corporate Affairs ("MCA") vide its circular dated May 5, 2020 read with circulars dated April 8, 2020, April 13, 2020 (collectively referred to as "MCA Circulars") and the Securities and Exchange Board of India vide its circular dated May 12, 2020 had permitted the dispatch of Notice of the Annual General Meeting (AGM) along with the Annual Report for the financial year 2019-2020 only through electronic mode to those Members whose email addresses are registered with the Company / Depositories. The AGM of the Company was also held virtually on September 16, 2020 in compliance with the aforesaid circulars.

It may be noted that the Company had dispatched physical copy of the Annual Report for the Financial Year 2019-2020 as and when we received the request from the shareholders, though the requirement of dispatch of physical copy of the Annual Report was dispensed by the MCA / SEBI in line with the above-mentioned circulars.

However, on receipt of the complaint received from the shareholder, the Company had dispatched a hard copy of the Annual Report for the Financial Year 2019-2020 to the said shareholder at his address registered with the Company / Depositories.

# Principle 2: Businesses should provide goods and services that are safe and contribute to sustainability throughout their life cycle

1. List up to 3 of your products or services whose design has incorporated social or environmental concerns, risks and/or opportunities.

The Company is environmentally conscious and is committed in creating, maintaining and ensuring a safe and clean environment. The Company is expanding and strengthening its position in the domestic and export markets, balancing commercial ambitions with environmental concern. The Company, by adopting appropriate green initiatives and practices ensures to make processes and businesses more environment friendly.

Three products or services whose design has incorporated social or environmental concerns, risks and opportunities:-

- i. Sprocket [Variable Valve Timing (VVT) Application]
- ii. Variable Displacement Oil Pump (VDOP)
- iii. Backing Plate for Automotive Transmission
- iv. Shift Fork
- v. Change in process hazard free coatings
- vi. Development of Electric Water Pump Engine Brake System
- vii. Integrated Front Cover
- viii. Exhaust Brake Valve
- 2. For each such product, provide the following details in respect of resource use (energy, water, raw material etc.) per unit of product (optional):
  - a. Reduction during sourcing / production / distribution achieved since the previous year throughout the value chain?
  - b. Reduction during usage by consumers (energy, water) has been achieved since the previous year? Change in process hazard free coatings:

Sprocket [Variable Valve Timing (VVT) Application]

Sprocket Variable Valve Timing Application adjusts the opening and closing of the intake and exhaust valves and enables the engine to run more efficiently at different speeds. VVT always boosts the power of engines. In order to meet the growing demand for low-emission, high-economy diesel units, all vehicle manufacturers offer a Lean NOx Trap (LNT) to further minimize emissions and fulfil the Euro 6 / BS VI emission targets.

## Variable Displacement Oil Pump

A Variable Displacement Oil Pump (VDOP) is an approach to reduce the parasitic losses wherein the oil flow is regulated based on the mechanical needs of the engine.

## Backing Plate for Automotive Transmission:

The backing plate used in Automotive Transmission which was earlier manufactured through forging route is now being manufactured through sintered route / powder metallurgy route, resulting in minimum noise and elimination of wastage.

#### Shift Fork

While the functional location of the component required alloyed iron powder for high strength and wear resistance, the non-functional portion required unalloyed powder. Technology was developed with mixture of powder (alloyed iron and unalloyed iron powder) and the component was produced, thus saving alloy material.

## Change in process – hazard free coatings

As a part of reducing hazardous material substitution, the process of coating has been changed to hazard free coatings. The chrome VI passivation after Zinc plating has been substituted with chrome III passivation. Further, electroplating has been replaced with zinc flake coating which completely avoids chrome in any form.

Development of Electric Water Pump Engine Brake System:

Development of Electric Water Pump Engine Brake System and a version of water / oil pumps in order to be compliant to Bharat Stage (BS) VI norms.

## Integrated Front Cover:

Development of Integrated Front Cover through which power consumption / friction is reduced in internal combustion.

- 3. Does the Company have procedures in place for sustainable sourcing (including transportation)?
  - If yes, what percentage of your inputs was sourced sustainably? Also, provide details thereof, in about 50 words or so.

The Company had initiated the introduction of new quality system standard IATF 16949:2016, which replaces ISO/TS 16949:2009 and is in line with the revised ISO 9001:2015 Quality Management Standard (QMS) in all its plants that establishes the requirements for a QMS, specifically for the automotive sector. The Company has procedures in place for sustainable reporting. Some of the initiatives are given hereunder:-

- a. Constantly encourages the use of biodegradable / reusable materials for packing and storing of materials.
- b. Materials like oils, lubes, steel etc. are conserved and mainly focused to reduce loss and wastage and to maximize utilisation of materials.
- c. Vehicles are permitted inside the factory, only if they comply with the pollution control norms
- d. Specifically focussed on the storage, handling and disposal of hazardous chemicals
- e. Specialised agencies are employed to treat the chemical wastes.
- 4. Has the Company taken any steps to procure goods and services from local & small producers, including communities surrounding their place of work?

If yes, what steps have been taken to improve their capacity and capability of local and small vendors?

Yes. The steps taken by the Company to improve the capacity and capability of local and small vendors are given hereunder:-

- i. Indigenization / localisation plans are given top priorities
- ii. A strong sub-contractors base has been created at various locations to support the manufacturing plants.

- iii. Top priority of buying is given to the domestic sources for raw materials and consumables.
- iv. Indigenization achieved in raw materials and consumables buying.
- v. Suppliers / Vendor meets and surveys are conducted, to receive feedback and to improve their processes and output.
- vi. Total Quality Management (TQM) training was extended to sub-contractors to support them to manufacture and supply good high quality products to us.
- vii. Vendors contributing for the indigenization are awarded and encouraged.
- viii. Extend technical and financial support to the local small vendors and sub-contractors.
- 5. Does the Company have a mechanism to recycle products and waste? If yes what is the percentage of recycling of products and waste (separately as <5%, 5-10%, >10%). Also, provide details thereof, in about 50 words or so.

Yes. The Company has a mechanism to recycle products and waste. The recycling / re-usage of tools and consumables, maximizing the life of oils, lubes are part of manufacturing process on a routine basis. Since, most of the products manufactured by the Company are made out of steel, re-usage / recycling is done by melting and the scrap generated from products / processes are provided as inputs to the steel melting plants.

## Principle 3: Businesses should promote the well-being of all employees

- Please indicate the Total number of employees 2,968
- 2. Please indicate the Total number of employees hired on temporary / contractual / casual basis.
- Please indicate the number of permanent women employees.
   137
- 4. Please indicate the number of permanent employees with disabilities
- 5. Do you have an employee association that is recognized by management.
- 6. What percentage of your permanent employees is members of this recognized employee association? 1,165 (39%)
- 7. Please indicate the number of complaints relating to child labour, forced labour, involuntary labour, sexual harassment, discriminatory employment in the last financial year and pending, as on the end of the financial year.

S. No.	Category	No of complaints filed during the financial year	No of complaints pending as on end of the financial year
1	Child labour / forced labour / involuntary labour	-	-
2	Sexual harassment	-	-
3	Discriminatory employment	-	-

8. What percentage of your under-mentioned employees were given safety and skill upgradation training in the last year?

S. No.	Category	% of safety & skill upgradation training in the last year	
1	Permanent Employees		
2	Permanent Women Employees	1000/	
3	Casual / Temporary / Contractual Employees	100%	
4	Employees with Disabilities		

# Principle 4: Businesses should respect the interests of, and be responsive towards all stakeholders, especially those who are disadvantaged, vulnerable and marginalized.

- 1. Has the Company mapped its internal and external stakeholders? Yes/No
  - Yes. The Company has mapped its internal and external stakeholders. It uses both formal and informal mechanisms to engage with various stakeholders to understand their concerns and expectations. Individual departments within the organisation have roles and responsibilities identified and defined to engage with various stakeholders.
- 2. Out of the above, has the company identified the disadvantaged, vulnerable & marginalized stakeholders? Yes.
- 3. Are there any special initiatives taken by the company to engage with the disadvantaged, vulnerable and marginalized stakeholders? If so, provide details thereof, in about 50 words or so.
  - Please refer Page Nos. 22 to 29 (Annual Report on CSR Activities).

# Principle 5: Businesses should respect and promote human rights

- 1. Does the policy of the Company on human rights cover only the company or extend to the Group / Joint Ventures / Suppliers / Contractors / NGOs / Others?
  - The Affirmation of Compliance to Code of Conduct forming part of Company's 'Code of Business Conduct and Ethics', 'SFL's Policies on Prevention of Sexual Harassment of Women at Workplace' and, Prevention of Human Trafficking and non-discrimination & equal employment cover the aspects of ensuring human rights. The policy covers the Company and its subsidiaries to the extent possible.
- 2. How many stakeholder complaints have been received in the past financial year and what percent was satisfactorily resolved by the management?
  - One (100%)

# Principle 6: Business should respect, protect, and make efforts to restore the environment

- 1. Does the policy relate to Principle 6 cover only the Company or extends to the Group / Joint Ventures / Suppliers / Contractors / NGOs / others?
  - The Company encourages employees as well as other stakeholders to actively participate in protecting / restoring environment. The Company over the years has inculcated sustainable business practices through well-defined processes. Best practices are shared to all stakeholders as a part of horizontal deployment. The policy covers the Company and its subsidiaries to the extent possible.
- 2. Does the Company have strategies / initiatives to address global environmental issues such as climate change, global warming, etc? Y/N. If yes, please give hyperlink for webpage etc.
  - Yes. The Company has a well evolved structure for environmental conservation. All the units / plants have a vast area under green belt with natural flora and fauna. The Company has been focusing on reducing its emissions from its operations which impact the environment. Water conservation is a key theme addressed by the top management with focus on reduction / recycling.
- 3 Does the Company identify and assess potential environmental risks? Y / N
  - Yes. All the units of the Company identify and assess potential environmental risks as a part of the ISO 14000 Environmental Management Systems (EMS) standard. Periodical review is done by top management on the steps taken to mitigate the potential risks identified.
- 4. Does the Company have any project related to Clean Development Mechanism? If so, provide details thereof, in about 50 words or so. Also, if Yes, whether any environmental compliance report is filed?
  - The Company has been in the fore front of utilising renewable energy for its units situated in Tamil Nadu, generating green power and feeding to its units through grid. In addition, wind energy is sourced through Group Captive arrangements. During the financial year 2020-2021, the share of renewable wind energy amounted to 49.11% of total consumption of all its units in India.

Apart from wind energy, the Company has also consumed power from roof top solar plant to the tune of 1.53%, thus the total renewable energy consumption amounts to 50.64% of total energy consumed. This has resulted in a reduction equivalent to 83,332.81 MT of CO2 during 2020-2021. Further addition to solar power roof top capacity is planned in the financial year 2021-2022.

5. Has the Company undertaken any other initiatives on – clean technology, energy efficiency, renewable energy, etc. Y / N. If yes, please give hyperlink for web page etc.

The Company has a continuous focus on conservation of energy. Targets in terms of sourcing mix and cost are set every year and action plans are drawn. Constant review is done by the top management and the audit committee on a quarterly basis. Energy conservation measures include energy savings, use of alternate sources of energy i.e. wind power, bio gas.

Apart from maximising renewable energy usage, energy conservation projects like:

- Usage of Liquefied Petroleum Gas (LPG) Fired furnace in the process of melting aluminium for pressure die casting in the place of diesel fired furnace. Better combustion with LPG resulted in Fuel cost savings.
- ii. Installation of OFF delay timer to avoid Idle run of Forging machines motors in clutch type Forging Machines.
- iii. Minimizing lighting power consumption through replacement of 250W Metal Halide lamps with 120W LED lamps.
- iv. Usage of cooling water as utility instead of Chilled water leveraging the higher heat transfer area in Heat exchangers.
- v. Use of Variable Frequency Drive (VFD) control with Squirrel cage induction motor in in heavy Duty Wire Drawing machine. Replacement of the existing slip ring induction motor enabled usage of VFD.
- vi. Voltage Optimization in Transformer for Motor energy loss.
- vii. Conventional man cooler replaced with energy efficient Brushless Direct Current (BLDC) man cooler.
- viii. Geomet cooling zone fan idle running eliminated by introducing interlock with product entry detection through sensor.
- ix. Installation of high efficiency IE3 motors on blowers.
- x. Waste heat recovery with usage Heat pump in Dephos and Rinsing heater area.
- xi. Installation of energy efficient brush less Direct Current (DC) motor driven ceiling fans in Canteen.
- xii. Arresting leakage of Compressed air and optimal utilization of Air compressor based on demand.
- 6. Are the Emissions / Waste generated by the company within the permissible limits given by CPCB / SPCB for the financial year being reported?
  - All the units of the company are in compliance with the prescribed norms of Central Pollution Control Board (CPCB) / State Pollution Control Board (SPCB) for Effluent discharge, Air Emissions, hazardous solid and liquid disposals.
- 7. Number of show cause / legal notices received from CPCB / SPCB which are pending (i.e. not resolved to satisfaction) as on end of Financial Year.

Nil

# Principle 7: Businesses, when engaged in influencing public and regulatory policy, should do so in a responsible manner

1. Is your Company a member of any trade and chamber or association? If yes, name only those major ones that your business deals with:

Yes.

- a. Automotive Component Manufacturers Association of India
- b. Madras Chamber of Commerce & Industry
- c. The Confederation of Indian Industry

2. Have you advocated / lobbied through above associations for the advancement or improvement of public good? Yes / No; if yes specify the broad areas (drop box: Governance and Administration, Economic Reforms, Inclusive Development Policies, Energy security).

Yes. Representations have been made to Chambers of Commerce and industry associations on various matters for the improvement of regulatory policies.

# Principle 8: Businesses should support inclusive growth and equitable development

- 1. Does the Company have specified programmes / initiatives / projects in pursuit of the policy related to Principle 8? If yes, details thereof.
  - Please refer Page Nos. 22 to 29 (Annual Report on CSR Activities).
- 2. Are the programmes / projects undertaken through in-house team / own foundation / external NGO / government structures / any other organization?
  - CSR initiatives are undertaken both by the Company with its own resources as well as working in partnership with specialist organisations, NGOs. Please refer Page Nos. 22 to 29 (Annual Report on CSR Activities).
- 3 Have you done any impact assessment of your initiative?
  - Yes, we do review the projects through field visits. Our factories also undergo Greenco certification assessment that assess and analyse the environmental impact of the company's activities or operations.
- 4. What is your Company's direct contribution to community development projects Amount in INR and the details of the projects undertaken.
  - Please refer Page Nos. 22 to 29 (Annual Report on CSR Activities).
- 5. Have you taken steps to ensure that this community development initiative is successfully adopted by the community? Please explain in 50 words, or so.
  - Please refer Page Nos. 22 to 29 (Annual Report on CSR Activities).

# Principle 9: Businesses should engage with and provide value to their customers and consumers in a responsible manner

- 1. What percentage of customer complaints / consumer cases are pending as on the end of financial year.
  - Nil.
- 2. Does the Company display product information on the product label, over and above what is mandated as per local laws? Yes / No / N.A. / Remarks (additional information)
  - Yes. The Company displays product information on the product label as specified under the applicable laws and Rules made thereunder.
- 3. Is there any case filed by any stakeholder against the company regarding unfair trade practices, irresponsible advertising and / or anti-competitive behaviour during the last five years and pending as on end of financial year. If so, provide details thereof, in about 50 words or so.

No.

4. Did your Company carry out any consumer survey / consumer satisfaction trends?

No.

# B S R & Co. LLP Chartered Accountants

KRM Tower, 1<sup>st</sup> & 2<sup>nd</sup> Floor, No. 1, Harrington Road, Chetpet, Chennai 600 031, India

# INDEPENDENT AUDITOR'S CERTIFICATE ON CORPORATE GOVERNANCE

#### To the Members of Sundram Fasteners Limited

This Certificate is issued in accordance with the terms of our engagement letter date March 28, 2019.

We have examined the compliance of conditions of Corporate Governance by Sundram Fasteners Limited ('the Company'), for the year ended March 31, 2021, as per Regulations 17 to 27, clauses (b) to (i) of Regulation 46 (2) and paragraph C, D and E of Schedule V of the Securities and Exchange Board of India (Listing Obligations and Disclosure Requirements) Regulations, 2015 ('the Listing Regulations') as amended from time to time, pursuant to the Listing Agreement of the Company with Stock exchanges.

# Management's Responsibility for compliance with the conditions of SEBI Listing Regulations

The Company's management is responsible for compliance of conditions of Corporate Governance requirements as stipulated under the Listing Regulations. This responsibility includes the design, implementation and maintenance of corporate governance process relevant to the compliance of the conditions. Responsibility also includes collecting, collating and validating data and designing, implementing and monitoring of Corporate Governance process suitable for ensuring compliance with the above mentioned Listing Regulations.

# **Auditor's Responsibility**

Pursuant to the requirements of the above mentioned Listing Regulations, our examination was limited to procedures and implementation thereof, adopted by the Company for ensuring the compliance of the conditions of the Corporate Governance. It is neither an audit nor an expression of opinion on the financial statements of the Company.

We conducted our examination of the corporate governance compliance by the Company in accordance with the Guidance Note on Reports or Certificates for Special Purposes (Revised 2016), Guidance Note on Certification of Corporate Governance, both issued by the Institute of Chartered Accountants of India (ICAI) and the Standards on Auditing specified under the Section 143 (10) of the Companies Act, in so far as applicable for the purpose of this certificate. The Guidance Note on Reports or certificates for Special Purposes requires that we comply with the ethical requirements of the Code of Ethics issued by the ICAI.

We have complied with the relevant applicable requirements of the Standard on Quality Control (SQC) 1, Quality Control for Firms that Perform Audits and Reviews of Historical Financial Information, and Other Assurance and Related Services Engagements.

#### Opinion

In our opinion and to the best of our information and according to the explanations given to us, we certify that the Company has complied with the conditions of Corporate Governance as per regulations 17 to 27, clause (b) to (i) of regulation 46(2) and paragraph C, D and E of Schedule V of the Listing Regulations, as applicable.

We state that such compliance is neither an assurance as to the future viability of the Company nor the efficiency or effectiveness with which the management has conducted the affairs of the Company.

## Restrictions on use

This Certificate has been solely issued for the purpose of complying with the aforesaid Regulations and may not be suitable for any other purpose. Accordingly, we do not accept or assume any liability or duty of care for any other purpose or to any other person to whom this report is shown or into whose hands it may come save where expressly agreed by our prior consent in writing.

## for B S R & Co. LLP

Chartered Accountants

Firm's Registration number: 101248W/W-100022

# S Sethuraman

Partner

Membership No. 203491

ICAI UDIN: 20203491AAAABN7826

Place:Chennai Date: May 6, 2021

ANNUAL REPORT DISCLOSURES AS SPECIFIED UNDER REGULATION 34 READ WITH SCHEDULE V OF SEBI (LISTING OBLIGATIONS AND DISCLOSURE REQUIREMENTS) REGULATIONS, 2015

## A. Related Party Disclosures

The necessary disclosures as stipulated under the SEBI (Listing Obligations and Disclosure Requirements) Regulations, 2015 (SEBI Listing Regulations, 2015) are provided in the financial statement.

Details of transactions with entities belonging to the promoter / promoter group which hold(s) 10% or more shareholding in the Company:

₹ in Crores

Nature of transaction	Entities belonging to the promoter / promoter group which hold(s) 10% or more shareholding in the Company		
Nature of transaction	T V Sundram Iyengar & Sons Private Limited	Southern Roadways Private Limited	
Services received	1.78	3.39	
Sale of Goods	77.41	-	
Purchase of Fixed Assets	0.81	-	
Sale of Fixed Assets	0.30	-	
Dividend paid	6.93	6.60	
Due to the Company	12.49	-	
Due by the Company	0.47	0.38	

# **B.** Management Discussion And Analysis

Management Discussion and Analysis is provided in the Annual Report in Page Nos. 35 to 41.

Necessary disclosures relating to accounting treatment as prescribed in the Indian Accounting Standards (Ind AS) are provided in the financial statements.

## C. Corporate Governance Report

## 1. Company's Philosophy on Code of Governance

The Company, in line with TVS philosophy, truly believes in independence, responsibility, transparency, professionalism, accountability and code of ethics, which are the basic principles of corporate governance. The Company always stressed in achieving optimum performance at all levels by adopting and adhering to best corporate governance practices. The Company has focused on corporate governance as a means to maximize long-term stakeholders' value through disciplined and sustained growth and value creation.

The Company strives hard to achieve establishment of internal controls and risk management; internal and external communications; and high standards of safety, health and environment management, accounting fidelity, product and service quality. The Company also believes that for a Company to succeed, it must consistently maintain commendable standards of corporate conduct towards its employees, customers, society and other stakeholders.

## 2. Board of Directors

Composition of the Board

The Board has ten Directors, with optimum combination of Executive and Non-Executive Directors. The Managing Director, Joint Managing Director and the Whole-Time Director hold Executive positions. There are seven Non-Executive Directors, of whom five are independent. The Non-Executive Directors, use independent judgment in the Board deliberations and decisions.

The Company immensely benefits from the professional expertise of the Independent Directors in their capacity as Independent Professional / Business Executives and through their invaluable experience in achieving corporate excellence.

Directors' attendance record and directorships, committee meetings held during the year under review

Name and Category of	DIN	Attend	dance	No. of Directorships held	Committee M (including		Name of the listed entities in which the person is a	
the Director	DIN	Board	AGM	in Companies (including SFL)®	Chairman / Chairperson	Member	Director and the category of Directorship	
Sri Suresh Krishna* Chairman	00046919	6	Yes	6	1	-	Sundram Fasteners Limited Chairman	
Ms Arathi Krishna Managing Director	00517456	6	Yes	3	-	1	Sundram Fasteners Limited Managing Director	
Ms Arundathi Krishna Joint Managing Director	00270935	6	Yes	4	-	-	Sundram Fasteners Limited Joint Managing Director	
Ms Preethi Krishna Non-Executive Non-Independent Director	02037253	6	Yes	1	-	-	Sundram Fasteners Limited Non-Executive Non-Independent Director	
Sri R Srinivasan Independent Non-Executive Director	00043658	6	Yes	6	2	3	(i) Sundram Fasteners Limited (ii) TTK Prestige Limited (iii) Yuken India Limited Independent Non-Executive Director	
Sri B Muthuraman Independent Non-Executive Director	00004757	6	Yes	3	1	1	Sundram Fasteners     Limited     Narayana Hrudayalaya     Limited Independent Non-Executive Director	
Sri Heramb R Hajarnavis Independent Non-Executive Director	01680435	6	Yes	1	-	1	Sundram Fasteners Limited Independent Non-Executive Director	
Sri S Mahalingam Independent Non-Executive Director	00121727	5	Yes	7	4	2	(i) Sundram Fasteners Limited (ii) JSW Steel Limited (iii) Sundaram Finance Limited Independent Non-Executive Director	
Dr Nirmala Lakshman Independent Non-Executive Director	00141632	6	Yes	2	-	1	Sundram Fasteners Limited Independent Non-Executive Director	
S Meenakshisundaram** Whole-Time Director and Chief Financial Officer	00513901	6	Yes	4	-	-	Sundram Fasteners Limited Whole-Time Director and Chief Financial Officer	

<sup>@</sup> Excludes private, foreign companies and companies registered under Section 8 of the Companies Act, 2013.

None of the Directors is a member of more than ten Board-level Committees or Chairman of more than five such Committees, as required under Regulation 26 of the SEBI Listing Regulations, 2015, across all companies in which they are Directors. None of the Independent Directors are whole-time directors of any listed entity.

# Number of Board Meetings

There were six Board Meetings during the year ended March 31, 2021, which were held on June 11, 2020, August 12, 2020, November 4, 2020, February 4, 2021, March 24, 2021 and March 30, 2021. The maximum interval between any two meetings was not more than 120 days.

<sup>#</sup> Includes only the membership of Audit and Stakeholders' Relationship Committee.

<sup>\*</sup> Resigned from the Board of TVS Supply Chain Solutions Limited effective November 27, 2020.

<sup>\*\*</sup> Appointed as Whole-Time Director (Re-designated as Whole-Time Director and Chief Financial Officer) effective June 11, 2020

Disclosure on relationships between directors inter se

Sri Suresh Krishna, Chairman is the relative of Ms Arathi Krishna, Managing Director, Ms Arundathi Krishna, Joint Managing Director and Ms Preethi Krishna, Director.

Number of shares held by Non-Executive Directors in the Company as at March 31, 2021

Name of the Director	Number of Equity Shares	% holding
Ms Preethi Krishna	-	-
Sri R Srinivasan	9,200	0.0044
Sri B Muthuraman	-	-
Sri Heramb R Hajarnavis	-	-
Sri S Mahalingam	-	-
Dr Nirmala Lakshman	-	-

The Company has not issued any convertible instruments.

#### Familiarisation programme

Details about the familiarization programme for the financial year 2020-2021 can be accessed under the web link: http://sundram.com/pdf/SFLFamiliarisationprogramme20201.pdf

Chart setting out the skills / expertise / competence of the Board of Directors as required in the context of its business and sectors for it to function effectively:

Name of the Director	Category of Directorship	Nature of expertise in specific functional area		
Sri Suresh Krishna	Chairman	General Management / Marketing / Sales		
Ms Arathi Krishna	Managing Director	Project Management / Risk Management / Human		
Ms Arundathi Krishna	Joint Managing Director	Resources		
Ms Preethi Krishna	Non-Executive Non-Independent Director	Corporate Strategy and General Management		
Sri R Srinivasan				
Sri B Muthuraman		Engineering / Corporate Strategy / Finance / General Management / Marketing / Sales / Risk Management / Project Management / Human Resources		
Sri Heramb R Hajarnavis	Non-Executive Independent Directors			
Sri S Mahalingam				
Dr Nirmala Lakshman				
Sri S Meenakshisundaram	Whole-Time Director and Chief Financial Officer	Finance, Accounting, Taxation, Secretarial, Legal, Risk Management, General Management and Administration		

<sup>(</sup>i) In the opinion of the Board, the Independent Directors fulfil the conditions specified in the SEBI (Listing Obligations and Disclosure Requirements) Regulations, 2015 and are independent of the management.

# 3. Audit Committee

Brief description of terms of reference

The Terms of Reference / Role of the Audit Committee cover the matters specified under Regulation 18 and Part C of Schedule II of the SEBI Listing Regulations, 2015 read with Section 177 of the Companies Act, 2013 which includes, among other things, the following:-

- Oversight of the listed entity's financial reporting process.
- · Recommendation for appointment, remuneration and terms of appointment of auditors.
- · Reviewing, with the management, the annual financial statements and auditor's report.

<sup>(</sup>ii) There was no Independent Director who had resigned during the financial year 2020-2021.

- · Scrutiny of inter-corporate loans and investments.
- Internal financial controls and risk management systems.
- Reviewing, with the management, performance of statutory and internal auditors, adequacy of the internal control systems
  and reviewing the adequacy of internal audit function.
- Management discussion and analysis of financial condition and results of operations.
- Reviewing the statement of significant related party transactions.

In addition to the above, the Audit Committee looks into controls and security of the Company's critical IT applications, the internal and statutory audit reports of all units / divisions and reviews deviations, if any.

Meetings, Composition of Audit Committee of the Board, and the attendance record of Committee Members

The Audit Committee met five times during the year on June 11, 2020, August 12, 2020, November 3, 2020, February 3, 2021 and March 24, 2021.

Name of the Committee Member	Category	No. of meetings attended
Sri R Srinivasan	Chairperson of the Committee	5
Sri Heramb R Hajarnavis	Independent Director	5
Sri S Mahalingam	Independent Director	4

Sri R Dilip Kumar, Vice President – Finance & Company Secretary acted as Secretary of the Committee. Sri S Meenakshisundaram, Whole-time Director and Chief Financial Officer, Sri V V S Ramakrishnan, General Manager -Internal Audit and the Statutory Auditors are invited to attend and participate at meetings of the Committee.

Sri R Srinivasan, Chairperson of the Audit Committee was present at the 57th Annual General Meeting (AGM) held on September 16, 2020 through Video Conference (VC') / Other Audio Visual Means ('OAVM').

# 4. Nomination and Remuneration Committee (NRC)

Brief description of terms of reference

The NRC had approved the Policy on Board diversity appropriate to the business requirements of the Company. The scope of the Remuneration policy and terms of the reference of NRC is as per Section 178 of the Companies Act, 2013 and Part D of Schedule II of the SEBI Listing Regulations, 2015, which includes the following matters:-

- The criteria which a person should possess to be considered eligible for appointment as an Independent Director or senior managerial personnel.
- · Criteria for performance evaluation of Independent Directors and the Board of Directors
- The criteria for determining qualifications, positive attributes and independence of a Director.
- · Remuneration for the Directors.
- Remuneration for the Key Managerial Personnel (i.e. Managing Director, Whole-time Director, Manager, CEO, CFO and Company Secretary); and
- Remuneration of senior management personnel and other employees.

Meetings, Composition of Nomination and Remuneration Committee of the Board and the attendance record of Committee Members

The Committee met two times during the financial year on June 11, 2020 and February 3, 2021.

The attendance of each Member of the Committee is given below:

Name of the Committee Member	Category	No. of meetings attended
Sri R Srinivasan	Chairperson of the Committee	2
Sri Heramb R Hajarnavis	Independent Director	2
Sri Suresh Krishna	Chairman	2

Sri R Srinivasan, Chairperson of the Committee was present at the 57th AGM held on September 16, 2020 through VC / OAVM.

#### Performance Evaluation

The Nomination and Remuneration Committee lays down the criteria for performance evaluation of independent directors, Board of Directors and Committees of the Board of Directors. The criteria for performance evaluation encompass the following areas relevant to their functioning as independent directors, member of Board or Committees of the Board.

- Attendance to the Board and Committee meetings, and active participation thereof.
- · Flow of information to the Board.
- Experience and competencies, performance of specific duties and obligations.
- How their performance is reflected in the overall engagement of the Board and its Committees with the Company.

# 5. Remuneration to Directors for the year ended March 31, 2021

₹ in Lakhs

Name of the Director	Sitting Fee	Salaries and Allowances	Perquisites	Company's Contribution to Provident Fund and Superannuation Fund	Commission and Performance Linked Incentive	Total
Sri Suresh Krishna	N.A.	50.00	4.55	Nil	Nil	54.55
Ms Arathi Krishna	N.A.	94.80	20.65	12.96	Nil	130.94
Ms Arundathi Krishna	N.A.	95.16	19.36	11.34	Nil	128.06
Ms Preethi Krishna	3.00	N.A.	N.A.	N.A.	N.A.	3.00
Sri R Srinivasan	4.80	N.A.	N.A.	N.A.	N.A.	4.80
Sri B Muthuraman	3.20	N.A.	N.A.	N.A.	N.A.	3.20
Sri Heramb R Hajarnavis	4.60	N.A.	N.A.	N.A.	N.A.	4.60
Sri S Mahalingam	3.50	N.A.	N.A.	N.A.	N.A.	3.50
Dr Nirmala Lakshman	3.20	N.A.	N.A.	N.A.	N.A.	3.20
Sri S Meenakshisundaram*	N.A.	105.60	0.28	Nil	N.A.	105.88

<sup>\*</sup> Appointed as Whole-Time Director (Re-designated as Whole-Time Director and Chief Financial Officer) effective June 11, 2020.

The tenure of office of Managing Directors / Whole-Time Director is for five years / two years from their respective dates of appointment. The sitting fees paid to non-executive directors and independent directors are within the limit prescribed under the Companies Act, 2013. Sitting fee indicated above also includes payment for Board-level committee meetings and independent directors meetings. There is no separate provision for payment of severance fees. The notice period is mutually agreed between the Directors and the Board. The Company does not have any stock option scheme. Other than above mentioned fees, no other remuneration is paid to non-executive directors. The Company has no pecuniary relationship / transaction with any of the Non-Executive Directors other than those disclosed elsewhere in this Annual Report. The criteria of making payments to non-executive Directors can be accessed under the web link: http://sundram.com/investor.php.

## 6. Stakeholders' Relationship Committee

The Committee met two times during the year on June 11, 2020 and February 4, 2021.

Composition of Stakeholders' Relationship Committee of the Board and the attendance record of Committee Members

Name of the Committee Member	Category	No. of meetings attended
Sri Suresh Krishna	Chairman (Chairperson of the Committee)	2
Ms Arathi Krishna	Managing Director	2
Dr Nirmala Lakshman	Independent Director	-

Sri R Dilip Kumar, Vice President-Finance & Company Secretary is the Compliance Officer.

The Committee deals inter alia with redressal of investors/shareholders complaints relating to transfer of shares, non-receipt of annual report and non-receipt of declared dividends.

During the year, one complaint was received from a shareholder / investor (through the Ministry of Corporate Affairs), which have been resolved to the satisfaction of the shareholder. There are no pending complaints as at March 31, 2021.

# 7. Risk Management Committee

Brief description of terms of reference

The Terms of Reference / role of Risk Management Committee is to monitor and review the risk management plan and such other functions, as it may deem fit, including the function covering cyber security, commodity risks through:-

- i. continuous review of business parameters by the management, including commodity hedging positions in a more transparent, detailed and uniform manner;
- ii. exercising prudence while incurring capital expenditure or outlays on new projects;
- iii. entering into long term contracts with customers to underwrite the capacities created;
- iv. adoption of a diversified business model in terms of products, market segments, geography and customers to ensure that Company is able to withstand any instability in the entire business eco-system;
- v. judicious approach to proportionate sourcing of inputs from indigenous and overseas markets in order to take advantage of commodity prices and exchange rate movements; and
- vi. monitoring, reviewing and hedging foreign exchange risks in accordance with the risk management policy.

Meetings, Composition of Risk Management Committee of the Board, and the attendance record of Committee Members The Risk Management Committee met once during the year on December 30, 2020.

Name of the Committee Member	Category	No. of meetings attended
Sri Suresh Krishna	Chairman (Chairperson of the Committee)	1
Ms Arathi Krishna	Managing Director	1
Ms Arundathi Krishna	Joint Managing Director	1

Sri R Dilip Kumar, Vice President - Finance & Company Secretary acted as Secretary of the Committee.

# 8. Independent Directors and compliance of their obligations

All the independent directors have fulfilled their obligations as specified under Regulation 25 of the SEBI Listing Regulations, 2015.

## Separate Meeting of Independent Directors

As stipulated by the Code of Independent Directors under the Companies Act, 2013 and the SEBI (Listing Obligations and Disclosure Requirements) Regulations, 2015, a separate meeting of the Independent Directors of the Company was held on February 4, 2021, to review the frequency and procedures for conducting the separate meetings of the Independent Directors, to review the performance of Non-independent Directors (including the Chairman) and the Board as whole. The Independent Directors also reviewed the quality, content and timeliness of the flow of information between the Management and the Board and its Committees, which is necessary to effectively and reasonably perform and discharge their duties.

Attendance of the Independent Directors present at the meeting

Sri R Srinivasan, Sri B Muthuraman, Sri Heramb R Hajarnavis, Sri S Mahalingam and Dr Nirmala Lakshman are the Independent Directors of the Company as on March 31, 2021. All the Independent Directors attended the meeting.

### 9. General Meetings

Details of the location, date and time of the last three Annual General Meetings (AGM) and the details of special resolutions passed at the AGMs or passed by Postal Ballot:

Year	Location	Date	Time
2020	AGM held through Video Conference ('VC') / Other Audio Visual Means ('OAVM')	16-09-2020	10.00 am
2019	The Music Academy	08-08-2019	10.00 am
2018	T T Krishnamachari Auditorium (Main Hall) New No.168, T T K Road, Royapettah	24-08-2018	10.00 am
	Chennai – 600 014		

No special resolution was passed during the Annual General Meeting held on August 24, 2018 and September 16, 2020.

The details of Special Resolution which was passed during the Annual General Meeting held on August 8, 2019 and voting pattern thereon is as follows:-

	Date of Passing	Voting Pattern	
Particulars of Special Resolution	of the Resolution	Votes cast in favour	Votes cast against
Re-appointment of Sri R Srinivasan (DIN: 00043658) as a Non-Executive Independent Director of the Company for a term of two consecutive years commencing from September 22, 2019 to September 21, 2021.		15,01,20,164 99.09%	13,76,037 0.91%
Issue of Non-Convertible Debentures upto ₹ 500 crores on private placement basis	-	15,14,95,066 99.99%	3,318 0.01%

The details of Special Resolution which was passed through postal ballot during the year under review and voting pattern thereon is as follows:-

Postal		Date of Passing	Voting Pattern		
Ballot No.	Particulars of Special Resolution	of the Resolution	Votes cast in favour	Votes cast against	
10	Re-appointment of Sri Suresh Krishna as Chairman and Non-Executive Director, and payment of remuneration for a period of 5 (five) years with effect from July 1, 2021.		14,27,88,940 (87.14%)	2,10,68,641 (12.86%)	
	Approval of remuneration payable to Sri Suresh Krishna (DIN: 00046919), Chairman and Non-Executive Director for the financial year ending March 31, 2022 which may exceed 50% of the total annual remuneration payable to all Non-Executive Directors for the said financial year.	101011 10, 2021	14,04,91,820 (85.74%)	2,33,65,390 (14.26%)	

Sri K Sriram, Practicing Company Secretary (CP No.2215), Partner, M/s Krishnamurthy & Co., Company Secretaries, who was appointed as the Scrutiniser, conducted the postal ballot process in a fair and transparent manner.

As on date of this report, there is no proposal to pass any special resolution through Postal Ballot.

## Procedure for Postal Ballot

The Postal Ballot has been carried out as per the procedure stipulated under the Companies (Management and Administration) Rules, 2014. During the process of Postal Ballot, shareholders are provided the remote e-voting facility pursuant to Regulation 44 of the SEBI Listing Regulations, 2015 and the said rules.

# 10. Means of Communication

- The quarterly, half yearly and annual results are published in widely circulating national and local dailies such as Business Line, The Hindu (English) and Makkal Kural (Tamil) newspapers. These are not sent individually to the shareholders.
- The financial results are displayed on the website of the Company www.sundram.com and also in the websites of BSE Limited and National Stock Exchange of India Limited. The Company's website also displays official press releases and other disclosures made to the Stock Exchanges.
- No presentation was made to the institutional investors / analysts.

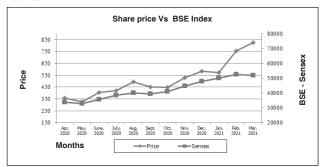
# 11. General Shareholder Information

а	Annual General Meeting Date, Time and Venue	Day and Date: Friday, August 20, 2021 Time: 10.00 a.m. Venue: The Company is conducting the meeting through Video Conferencing (VC) / Other Audio Visual Means (OAVM) as set out in the Notice of the Annual General Meeting.
b	Financial year	April 2021 to March 2022  First Quarter Results – on or before August 14, 2021  Second Quarter/Half-yearly Results – on or before November 14, 2021  Third Quarter Results – on or before February 14, 2022  Annual Results for the year ending March 31, 2022 - on or before May 30, 2022  The timelines are subject to any extension of time that may be granted by the Regulators.
С	Dividend Payment date for dividends declared during FY 2020-2021	Interim Dividend - Financial year 2020-2021 - paid on November 27, 2020
d	Name and address of Stock Exchange(s) at which company's shares are listed	, , , , , , , , , , , , , , , , , , , ,
е	Stock Code	Code: 500 403 – BSE Ltd (BSE) SUNDRMFAST – National Stock Exchange of India Ltd
f	Market Price Data – High, Low duri	ng each month in last financial year

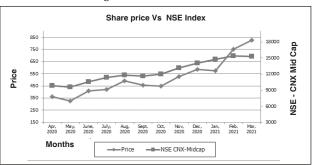
		В	SE Limited		Nati	onal Stock	c Exchange of	f India Ltd.
Month	Price	- Rs.	Index- Se	ensex	Price-	Rs.	Inde	ex- Nifty
	High	Low	High	Low	High	Low	High	Low
Apr, 2020	359.30	250.00	33,887.25	27,500.79	360.00	248.50	9,889.05	8,055.80
May, 2020	327.00	278.00	32,845.48	29,968.45	327.55	276.05	9,598.85	8,806.75
June, 2020	406.65	300.00	35,706.55	32,348.10	407.65	300.00	10,553.15	9,544.35
July, 2020	420.90	373.00	38,617.03	34,927.20	419.95	373.30	11,341.40	10,299.60
Aug, 2020	495.00	395.00	40,010.17	36,911.23	493.20	400.55	11,794.25	10,882.25
Sept, 2020	453.65	391.50	39,359.51	36,495.98	455.65	391.50	11,618.10	10,790.20
Oct, 2020	446.35	397.00	41,048.05	38,410.20	447.70	398.45	12,025.45	11,347.05
Nov, 2020	528.55	417.80	44,825.37	39,334.92	528.95	418.85	13,145.85	11,557.40
Dec, 2020	585.00	513.40	47,896.97	44,118.10	585.90	512.00	14,024.85	12,962.80
Jan, 2021	573.45	516.70	50,184.01	46,160.46	575.00	516.00	14,753.55	13,596.75
Feb, 2021	755.00	543.00	52,516.76	46,433.65	751.00	540.00	15,431.75	13,661.75
Mar, 2021	824.35	695.45	51,821.84	48,236.35	825.00	695.25	15,336.30	14,264.40

# g Share Performance in comparison to broad-based indices

# BSE Ltd.



# National Stock Exchange of India Ltd.



h	Disclosure on suspension of trading	Not applicable
i	(acting as common agency) for all investor servicing activities relating	Integrated Registry Management Services Private Limited (Formerly known as Integrated Enterprises (India) Limited), Kences Towers, 2nd Floor, No. 1, Ramakrishna Street, North Usman Road, T Nagar, Chennai 600 017.
to both electronic and physical segments)		Telephone: +91 44 28140801 - 803 Fax : +91 44 28142479 <b>E-Mail : srirams@integratedindia.in</b>
		Investor Contacts: Sri. K Suresh Babu, Director Sri. S Sriram, Deputy General Manager
j	Share Transfer System	All the transfers in physical form are processed by the Company's Registrar and Share Transfer Agent, Integrated Registry Management Services Private Limited. Share transfer / Remat requests are processed within the timelines stipulated by SEBI. Demat requests are processed within the period stipulated under the SEBI Regulations.
		The Company's Registrar and Share Transfer Agent, Integrated Registry Management Services Private Limited has adequate infrastructure to process the share transfers. The Board of Directors has delegated the powers to approve transfer of shares, transmission of shares, transposition of shares, consolidations of shares, split of shares, change of name, issue of new share certificates in lieu of old / mutilated certificates, dematerialization of shares and rematerialisation of shares ("Transactions") and rejection of the said transactions on technical grounds to the authorized officers of the Company (delegated authority). The delegated authority attends to share transfer formalities at such intervals as required. Later, Stakeholders' Relationship Committee and the Board takes on record the approved transactions.

Distribution of shareholding						
or of Chargo	Shareho	lders	No. of Shares			
ei di Silales	Number	%	Number	%		
00	36,586	59.17	10,52,049	0.50		
50	8,267	13.37	14,69,588	0.70		
00	5,809	9.39	22,17,216	1.06		
000	3,755	6.07	29,40,194	1.40		
5000	6,167	9.97	1,46,12,202	6.95		
10000	750	1.21	53,98,978	2.57		
and above	508	0.82	18,24,38,143	86.82		
Total	61,842	100.00	21,01,28,370	100.00		
hysical Mode	2,103	3.40	24,34,482	1.16		
Demat Mode	59,739	96.60	20,76,93,888	98.84		
Total	61,842	100.00	21,01,28,370	100.00		
	er of Shares  00  50  00  000  5000  10000  and above  Total hysical Mode  Demat Mode	Shareho           Number           00         36,586           50         8,267           00         5,809           000         3,755           5000         6,167           10000         750           and above         508           Total         61,842           hysical Mode         2,103           Demat Mode         59,739	Shareholders           Number         %           00         36,586         59.17           50         8,267         13.37           00         5,809         9.39           000         3,755         6.07           5000         6,167         9.97           10000         750         1.21           and above         508         0.82           Total         61,842         100.00           hysical Mode         2,103         3.40           Demat Mode         59,739         96.60	Shareholders         No. of Number           Number         %         Number           00         36,586         59.17         10,52,049           50         8,267         13.37         14,69,588           00         5,809         9.39         22,17,216           000         3,755         6.07         29,40,194           5000         6,167         9.97         1,46,12,202           10000         750         1.21         53,98,978           and above         508         0.82         18,24,38,143           Total         61,842         100.00         21,01,28,370           hysical Mode         2,103         3.40         24,34,482           Demat Mode         59,739         96.60         20,76,93,888		

Categ	Categories of Shareholding as on March 31, 2021					
	Category	Shares			% holding	
Promo	oter Companies	10,40,	,85,280		49.53	
Mutua	l Funds	2,31,	,09,445		11.00	
Insura	nce Companies, Financial Institutions & Banks	1,36,	,31,346		6.49	
Foreig	n Portfolio Investors (FPIs)	2,28,	,32,428		10.87	
Public	Private Limited Companies	24,	,08,139		1.15	
Reside	ent Individuals	4,01,	,07,817		19.08	
Others	8	39,	,53,915		1.88	
	Total	21,01,	,28,370		100.00	
I.	Dematerialisation of Shares and liquidity	Shares of the Company can be held and traded in electronic form. As stipulated by SEBI, the shares of the Company are accepted in the Stock Exchanges for delivery compulsorily only in dematerialised form.  98.84% of total equity capital (including holding of promoter companies) is held in dematerialised form with NSDL and CDSL as on March 31, 2021.				
		The volume of shares tr	aded du	ring FY 20	)20-2021:-	
		Stock During Monthly Average Exchange FY 2020-2021 Volume				
		BSE	2	3,93,100	1,99,425.00	
		NSE	3,3	1,14,621	27,59,551.75	
		Thus, shares of the Com NSE, and hence have g			traded in the BSE and	
m	Outstanding GDRs/ADRs/Warrants or any convertible instruments	Not issued.				

n	and hedging activities	k The foreign exchange risks are hedged from time to time. The Company closely monitors the exchange risks.  The Company mitigates its major raw material price risks, namely, steel by entering into a long term supply contracts with the select suppliers.					
		Total expos ₹ 808.15 Cro		ompany to	various comm	nodities:	
		Commodity Name	Exposure in INR towards the particular Commodity (₹ in Crores)	Exposure in quantity terms towards the particular Commodity	% of such exposure hedged through commodity derivatives Domestic & International Market – OTC & Exchange	Total %	
		Steel	677.16	1,01,398 Metric Ton	Nil	Nil	
		M S Scrap & other components	55.79	15,150 Metric Ton	Nil	Nil	
		Ferrous, Non-Ferrous and Powders	129.33	8,683 Metric Ton	Nil	Nil	
		Aluminium Ingots	50.40	3,809 Metric Ton	Nil	Nil	
		Blank alloy steel slug (tappet), child parts for assembly, other components	14.33	1,79,32,927 Nos.	Nil	Nil	
		Total	927.01				
		Less: Inter Plant transfers	118.86				
		Total	808.15				
0	Plant Location	2) Harita, Hos 3) Krishnapur 4) Mittamand 5) Velappand 6) SIPCOT In 7) Auto Ancill Natham Su	ram, Aviyur 62 agapet Village havadi, Chen Idustrial Comp ary SEZ, Mah Ib Post, Chen Uram District 6 Pondicherry) Jettapakkam (	Krishnagiri Di 26 160, Virud e 605 106, Vi nai 600 077 blex, Gummic sindra World ( galpet, 603 002	strict hunagar Distric Ilupuram Distric dipoondi 601 02 City,	t	

		I
		<u>Telangana</u>
		9) Bonthapally Village 502 313, Medak District
		Andhra Pradesh
		10) SEZ Unit, Sri City, Andhra Pradesh
		<u>Uttarakhand</u>
		11) Pantnagar, Integrated Industrial Estate
		Rudrapur, Dist. Udam Singh Nagar
	Address for Osmosos and an as	Uttarakhand 263 153
р	Address for Correspondence	Sri R Dilip Kumar Vice President - Finance & Company Secretary
		Sundram Fasteners Limited
		98A, 7th Floor, Dr Radhakrishnan Salai
		Mylapore, Chennai 600 004
		Telephone: +91-44-28478500 Extn: 212 / 213 / 217
		Fax: +91-44-28478510
		Exclusive E-mail id for redressal of investor complaints
		E-mail: investorshelpdesk@sfl.co.in
		Website - www.sundram.com
		Shareholders holding shares in electronic form should address all their correspondence relating to change in address / instructions
		regarding dividend etc. to their respective <b>Depository Participant</b> ( <b>DP</b> ).
q	List of all credit ratings obtained by the entity	
	along with any revisions thereto during the	
	relevant financial year, for all debt instruments of	1
	such entity or any fixed deposit programme or any scheme or proposal of the listed entity involving	financial year 2020-2021 and there has been no revision thereto during the said financial year.
	mobilization of funds, whether in India or abroad.	duning the said ilitaticial year.

## 12. OTHER DISCLOSURES

Materially significant related party transactions during the year ended March 31, 2021:

There were no materially significant related party transactions made by the Company with its Promoters, their subsidiaries, Directors or Management or relatives etc. that may have potential conflict with the interests of the Company at large. All the related party transactions are at arm's length basis and in the ordinary course of business.

The Company's policies on Material Subsidiaries and Related Party Transactions are available on the website under the following web link: http://www.sundram.com/investors.php

Details of non-compliances during last three years

There were no instances of non-compliance by the Company, penalties, and strictures imposed on the Company by the Stock Exchange or SEBI or any authority on any matter related to capital markets during the last three years.

The Company has complied with all matters relating to the capital market and the SEBI Listing Regulations, 2015. The Company has complied with all mandatory requirements. Adoption of non-mandatory requirements is provided under Item No.14 of this report.

Whistle Blower Policy (Vigil Mechanism)

Pursuant to Sections 177(9) and (10) of the Companies Act, 2013 and Regulation 22 of the SEBI (Listing Obligations and Disclosure Requirements) Regulations, 2015, the Company has established a Vigil Mechanism through a Whistle Blower Policy. The policy enables stakeholders, including individual employees and their representative bodies, to freely communicate their concerns about illegal or unethical practices, if any, reporting of concerns by directors and employees about unethical behaviour, actual or suspected fraud or violation of the Company's code of conduct or ethics policy or any other genuine concerns or grievances, to provide for adequate safeguards against victimisation of employees and directors who avail of the vigil mechanism and also provide for direct access to the Chairperson of the Audit Committee. No personnel has approached the Audit Committee till date.

Details about the Whistle Blower Policy can be accessed at: http://www.sundram.com/investors.php

Disclosure on Commodity price risks and commodity hedging activities

The Company mitigates its major raw material price risks, namely steel by entering into a long term supply contracts with the select suppliers.

Details of utilization of funds raised through preferential allotment or qualified institutions placement as specified under Regulation 32 (7A).

The Company has not raised funds through preferential allotment or qualified institutions placement during the financial year 2020-2021.

## **Certificate from Company Secretary in Practice**

(In terms of Regulation 34(3) read with Schedule V Para C(10)(i) to the Securities and Exchange Board of India (Listing Obligations and Disclosure Requirements) Regulations, 2015)

To the Members of

Sundram Fasteners Limited, [CIN: L35999TN1962PLC004943]

98-A, VII Floor, Dr. Radhakrishnan Salai, Mylapore,

Chennai 600 004.

We hereby certify that, in our opinion, none of the Directors on the Board of **SUNDRAM FASTENERS LIMITED** ('the Company') as on **March 31**, **2021**, as listed below, have been debarred or disqualified from being appointed or continuing as Directors of companies, by the Securities and Exchange Board of India (SEBI) or the Ministry of Corporate Affairs, Government of India (MCA):

SI. No.	Name of the Director	Nature of Directorship	Director Identification Number (DIN)
1.	Suresh Krishna	Chairman, Non-Executive, Non-Independent	00046919
2.	Arathi Krishna	Managing Director	00517456
3.	Arundathi Krishna	Joint Managing Director	00270935
4.	Preethi Krishna	Non-Executive, Non-Independent	02037253
5.	Srinivasan Rangarajan		00043658
6.	Muthuraman Balasubramanian		00004757
7.	Heramb Ravindra Hajarnavis	Non-Executive, Independent	01680435
8.	Mahalingam Seturaman		00121727
9.	Nirmala Lakshman		00141632
10.	Meenakshisundaram Srinivasan	Whole-time Director	00513901

We are issuing this certificate based on the following, which to the best of our knowledge and belief were considered necessary in this regard:

- 1. Our verification of the information relating to the Directors available in the official website of the Ministry of Corporate Affairs; and;
- 2. Our verification of the disclosures / declarations / confirmations provided by the said Directors to the Company and other relevant information, explanation and representations provided by the Company, its officers and agents

We wish to state that the management of the Company is responsible to ensure the eligibility of a person for appointment / continuation as a Director on the Board of the Company. Our responsibility is to express an opinion on this, based on our verification. This certificate is neither an assurance as to the future viability of the Company nor of the efficacy or effectiveness of the Corporate Governance processes followed by the management of the Company.

For S Krishnamurthy & Co.,

Company Secretaries,

(Peer Review Certificate No 739/2020)

K Sriram,

Partner.

Membership No: F6312 Certificate of Practice No.:2215 UDIN: F006312C000251392

Place: Chennai Date: May 6, 2021 Recommendation by the Committees to the Board of Directors

The Board has accepted the recommendations made by its Committees during the financial year 2020-2021.

#### Audit fee:

Total fees for all services paid by the Company and its subsidiaries, on a consolidated basis, to the Statutory Auditors and all entities in the network firm/network entity of which the statutory auditor is a part.

The total fee for all services paid by the Company and its subsidiaries, on a consolidated basis, to M/s B S R & Co. LLP, Chartered Accountants, Statutory Auditors of the Company and all entities in the network of Statutory Auditor / network entity of which the Statutory Auditor is a part during the financial year 2020-2021 is ₹ 87,63,916/-.

Disclosures in relation to the Sexual Harassment of Women at Workplace (Prevention, Prohibition and Redressal) Act, 2013

Number of complaints filed during the financial year	0
Number of complaints disposed off during the financial year	0
Number of complaints pending as on end of the financial year	0

13. There was no non-compliance of any requirement of corporate governance report of para (2) to (12) mentioned above.

# 14. DISCLOSURE ON NON-MANDATORY REQUIREMENTS (DISCRETIONARY REQUIREMENTS)

#### The Board

Pursuant to the approval by the shareholders through a postal ballot on August 8, 2018, the Chairman and Non-Executive Director of the Company is entitled to maintain a Chairperson's office at the Company's expense and also entitled for reimbursement of expenses incurred in performance of his duties.

# Shareholder Rights - Quarterly/Half yearly/Annual results

The quarterly / half yearly/annual results, after they are taken on record by the Board of Directors, are forthwith sent to the Stock Exchanges with whom the Company has listing arrangements. The results, in prescribed proforma, are published in Business Line, The Hindu (English) and Makkal Kural (Tamil) newspapers.

# Audit Qualification

There is no audit qualification / reservation / adverse remark / disclaimer with regard to financial statement by the Statutory Auditors in the Auditors' Report or by the Company Secretary in Practice in the Secretarial Audit Report for the financial year 2020-2021.

## Reporting of Internal Auditors

The Internal Auditor of the Company reports to the Audit Committee.

# 15. COMPLIANCE OF CORPORATE GOVERNANCE CONDITIONS

The Company has complied with the requirements of corporate governance report as specified in Regulation 17 to 27 and clauses (b) to (i) of sub-regulation (2) of Regulation 46 and Schedule V of the SEBI (Listing Obligations And Disclosure Requirements) Regulations, 2015. The Company has submitted the quarterly compliance reports on corporate governance to the stock exchanges within the timelines prescribed by the SEBI for all the quarters during the financial year 2020-2021.

## CODE OF CONDUCT

The Board of Directors has laid down a code of conduct for all Board members and senior management of the Company. The code of conduct is available on the website of the Company www.sundram.com. All Board members and senior management personnel have affirmed compliance with the code of conduct. The Code of Conduct has incorporated the duties of independent directors as laid down under the Companies Act, 2013. A declaration signed by the Managing Director to this effect is as follows:

May 6, 2021

To

## The members of Sundram Fasteners Limited

# DECLARATION TO THE MEMBERS PURSUANT TO SCHEDULE V OF THE SEBI (LISTING OBLIGATIONS AND DISCLOSURE REQUIREMENTS) REGULATIONS, 2015

I, Arathi Krishna, Managing Director, hereby declare that all Board members and senior management personnel have affirmed compliance with the Code of Business Conduct and Ethics formulated by the Company for the financial year ended March 31, 2021.

# Arathi Krishna

Managing Director

# DISCLOSURES IN RESPECT OF DEMAT SUSPENSE ACCOUNT / UNCLAIMED SUSPENSE ACCOUNT

Particulars	Number of Shareholders	Number of Shares
Aggregate number of shareholders and the outstanding shares lying in the Unclaimed Suspense Account at the beginning of the year.	859	8,37,391
Number of Shareholders who approached the issuer and claimed their shares and to whom shares were transferred from the Unclaimed Suspense Account during the year.	19	21,609
Aggregate number of shareholders and the shares transferred to Investor Education and Protection Fund Authority from the Unclaimed Suspense Account during the year.	20	9,080
Aggregate number of shareholders and the outstanding shares lying in the Unclaimed Suspense Account at the end of the year / voting rights on the shares shall remain frozen till the rightful owner of such shares claims the shares.		8,06,702

# B S R & Co. LLP Chartered Accountants

KRM Tower, 1<sup>st</sup> & 2<sup>nd</sup> Floor, No. 1, Harrington Road, Chetpet, Chennai 600 031, India

# Independent Auditor's Report To the Members of Sundram Fasteners Limited

# Report on the Audit of the Standalone Ind AS financial statements Opinion

We have audited the Standalone Ind AS financial statements of Sundram Fasteners Limited ("the Company"), which comprise the standalone balance sheet as at March 31, 2021, the standalone statement of profit and loss (including other comprehensive income), standalone statement of changes in equity and standalone statement of cash flows for the year then ended, and notes to the Standalone Ind AS financial statements, including a summary of the significant accounting policies and other explanatory information (hereinafter referred to as "the Standalone Ind AS financial statements").

In our opinion and to the best of our information and according to the explanations given to us, the aforesaid Standalone Ind AS financial statements give the information required by the Companies Act, 2013 ("Act") in the manner so required and give a true and fair view in conformity with the accounting principles generally accepted in India, of the state of affairs of the Company as at March 31, 2021, and profit and other comprehensive income, changes in equity and its cash flows for the year ended on that date.

# **Basis for Opinion**

We conducted our audit in accordance with the Standards on Auditing (SAs) specified under section 143(10) of the Act. Our responsibilities under those SAs are further described in the *Auditor's Responsibilities for the Audit of the Standalone Ind AS financial statements* section of our report. We are independent of the Company in accordance with the Code of Ethics issued by the Institute of Chartered Accountants of India together with the ethical requirements that are relevant to our audit of the Standalone Ind AS financial statements under the provisions of the Act and the Rules thereunder, and we have fulfilled our other ethical responsibilities in accordance with these requirements and the Code of Ethics. We believe that the audit evidence we have obtained is sufficient and appropriate to provide a basis for our opinion on the Standalone Ind AS financial statements.

### **Key Audit Matters**

Key audit matters are those matters that, in our professional judgment, were of most significance in our audit of the Standalone Ind AS financial statements of the current period. These matters were addressed in the context of our audit of the Standalone Ind AS financial statements as a whole, and in forming our opinion thereon, and we do not provide a separate opinion on these matters.

Description of Key Audit Matter

# Impairment assessment of long-term investments in subsidiaries

# The key audit matter

The Company has long-term investments in subsidiaries as at March 31, 2021. The Company assesses investment in subsidiaries at each reporting date for any impairment indicators, based on internal or external sources of information. Where, such indicators exist, the Company performs impairment testing.

The changes in business environment including impact of COVID-19 pandemic on budgets and forecasts and uncertainties caused by external factors affecting estimated performance of subsidiaries has triggered impairment testing in respect of certain subsidiaries.

As impairment assessment involves significant estimates and judgements, it is a key area of focus in our audit.

Refer Notes 3 and 6 to the standalone financial statements.

## How the matter was addressed in our audit

In view of the significance of the matter, we performed the following key audit procedures:

- Assessed the design, implementation and operating effectiveness of key controls in respect of the Company's impairment analysis process including evaluation and approval of forecasts, and the valuation model used:
- Examined the valuation reports of the independent third-party specialists as engaged by the Company;
- Evaluated and challenged the key assumptions considered in cash flow forecasts for assessing the recoverable amount such as growth rates, profitability, discount rates etc., with reference to our understanding of the business and historical trends;
- Involved our valuation specialists to examine the valuation methodology and key assumptions;
- Performed sensitivity analysis considering possible changes in key assumptions used;
- Evaluated the adequacy of disclosures made in the standalone financial statements.

# Taxation and contingent liability related matters

## The key audit matter

Determination of tax provisions and assessment of contingent liabilities involves judgment with respect to various tax positions on deductibility of expenditure, interpretation of laws and regulations etc. Judgment is also required in assessing the range of possible outcomes for these matters.

The Company makes an assessment to determine the outcome of these matters and records an accrual or discloses this as a contingent liability in accordance with applicable accounting standards.

Accordingly, taxation and contingent liability related matters are areas of focus in the audit.

Refer Notes 3, 18 and 35 to the standalone financial statements.

#### How the matter was addressed in our audit

In view of the significance of the matter, we applied the following key audit procedures:

- Involved our tax specialists and evaluated and challenged the underlying judgements used in respect of estimation of provisions, exposures and contingencies.
- Considered third party advice received by the Company where applicable, status of recent and current tax assessments, outcome of previous claims, judgmental positions taken in tax returns and developments in tax environment.
- Evaluated the adequacy of disclosures on tax provisions and contingent liabilities made in the standalone financial statements.

## Revenue recognition

## The key audit matter

The Company's revenue is derived primarily from sale of automobile spare parts and components ("goods"). Revenue from the sale of goods is recognised upon the transfer of control of the goods to the customer.

The Company and its external stakeholders focus on revenue as a key performance metric and the Company uses various shipment terms across its operating markets.

Revenue recognition has been identified as a key audit matter as there could be an incentive or external pressures to meet expectations resulting in revenue being overstated or recognized before control has been transferred.

Refer 3 and 23 to the standalone financial statements.

#### How the matter was addressed in our audit

In view of the significance of the matter we applied the following key audit procedures in this area:

- Assessed the Company's accounting policy for revenue recognition as per applicable accounting standards.
- Tested the design, implementation and operating effectiveness of key controls relating to revenue recognition.
- Performed substantive testing of revenue transactions recorded during the year using statistical sampling by verifying the underlying documents.
- Tested samples of revenue transactions recorded closer to the year-end by verifying underlying documents, to assess the accuracy of the period in which revenue was recognized.
- Tested manual journal entries posted to revenue.

# Information Other than the Standalone Ind AS financial statements and Auditors' Report Thereon

The Company's management and Board of Directors are responsible for the other information. The other information comprises the information included in the Company's annual report, but does not include the financial statements and our auditors' report thereon.

Our opinion on the Standalone Ind AS financial statements does not cover the other information and we do not express any form of assurance conclusion thereon.

In connection with our audit of the Standalone Ind AS financial statements, our responsibility is to read the other information and, in doing so, consider whether the other information is materially inconsistent with the Standalone Ind AS financial statements or our knowledge obtained in the audit or otherwise appears to be materially misstated. If, based on the work we have performed, we conclude that there is a material misstatement of this other information, we are required to report that fact. We have nothing to report in this regard.

# Management's and Board of Directors' Responsibility for the Standalone Ind AS financial statements

The Company's Management and Board of Directors are responsible for the matters stated in section 134(5) of the Act with respect to the preparation of these Standalone Ind AS financial statements that give a true and fair view of the state of affairs, profit/loss and other comprehensive income, changes in equity and cash flows of the Company in accordance

with the accounting principles generally accepted in India, including the Indian Accounting Standards (Ind AS) specified under section 133 of the Act. This responsibility also includes maintenance of adequate accounting records in accordance with the provisions of the Act for safeguarding of the assets of the Company and for preventing and detecting frauds and other irregularities; selection and application of appropriate accounting policies; making judgments and estimates that are reasonable and prudent; and design, implementation and maintenance of adequate internal financial controls that were operating effectively for ensuring accuracy and completeness of the accounting records, relevant to the preparation and presentation of the Standalone Ind AS financial statements that give a true and fair view and are free from material misstatement, whether due to fraud or error.

In preparing the Standalone Ind AS financial statements, the Management and Board of Directors are responsible for assessing the Company's ability to continue as a going concern, disclosing, as applicable, matters related to going concern and using the going concern basis of accounting unless the Board of Directors either intends to liquidate the Company or to cease operations, or has no realistic alternative but to do so.

The Board of Directors is also responsible for overseeing the Company's financial reporting process.

## Auditor's Responsibilities for the Audit of the Standalone Ind AS financial statements

Our objectives are to obtain reasonable assurance about whether the Standalone Ind AS financial statements as a whole are free from material misstatement, whether due to fraud or error, and to issue an auditor's report that includes our opinion. Reasonable assurance is a high level of assurance, but is not a guarantee that an audit conducted in accordance with SAs will always detect a material misstatement when it exists. Misstatements can arise from fraud or error and are considered material if, individually or in the aggregate, they could reasonably be expected to influence the economic decisions of users taken on the basis of these Standalone Ind AS financial statements.

As part of an audit in accordance with SAs, we exercise professional judgment and maintain professional skepticism throughout the audit. We also:

- Identify and assess the risks of material misstatement of the Standalone Ind AS financial statements, whether due
  to fraud or error, design and perform audit procedures responsive to those risks, and obtain audit evidence that is
  sufficient and appropriate to provide a basis for our opinion. The risk of not detecting a material misstatement resulting
  from fraud is higher than for one resulting from error, as fraud may involve collusion, forgery, intentional omissions,
  misrepresentations, or the override of internal control.
- Obtain an understanding of internal control relevant to the audit in order to design audit procedures that are appropriate
  in the circumstances. Under section 143(3)(i) of the Act, we are also responsible for expressing our opinion on whether
  the company has adequate internal financial controls with reference to financial statements in place and the operating
  effectiveness of such controls.
- Evaluate the appropriateness of accounting policies used and the reasonableness of accounting estimates and related disclosures in the Standalone Ind AS financial statements made by the Management and Board of Directors.
- Conclude on the appropriateness of the Management and Board of Directors use of the going concern basis of accounting and, based on the audit evidence obtained, whether a material uncertainty exists related to events or conditions that may cast significant doubt on the Company's ability to continue as a going concern. If we conclude that a material uncertainty exists, we are required to draw attention in our auditor's report to the related disclosures in the Standalone Ind AS financial statements or, if such disclosures are inadequate, to modify our opinion. Our conclusions are based on the audit evidence obtained up to the date of our auditor's report. However, future events or conditions may cause the Company to cease to continue as a going concern.
- Evaluate the overall presentation, structure and content of the Standalone Ind AS financial statements, including the
  disclosures, and whether the Standalone Ind AS financial statements represent the underlying transactions and events
  in a manner that achieves fair presentation.

We communicate with those charged with governance regarding, among other matters, the planned scope and timing of the audit and significant audit findings, including any significant deficiencies in internal control that we identify during our audit.

We also provide those charged with governance with a statement that we have complied with relevant ethical requirements regarding independence, and to communicate with them all relationships and other matters that may reasonably be thought to bear on our independence, and where applicable, related safeguards.

From the matters communicated with those charged with governance, we determine those matters that were of most significance in the audit of the Standalone Ind AS financial statements of the current period and are therefore the key audit matters. We describe these matters in our auditors' report unless law or regulation precludes public disclosure about the matter or when, in extremely rare circumstances, we determine that a matter should not be communicated in our report because the adverse consequences of doing so would reasonably be expected to outweigh the public interest benefits of such communication.

## Report on Other Legal and Regulatory Requirements

- 1. As required by the Companies (Auditors' Report) Order, 2016 ("the Order") issued by the Central Government in terms of section 143 (11) of the Act, we give in the "Annexure A" a statement on the matters specified in paragraphs 3 and 4 of the Order, to the extent applicable.
- 2. (A) As required by Section 143(3) of the Act, we report that:
  - a) We have sought and obtained all the information and explanations which to the best of our knowledge and belief were necessary for the purposes of our audit;
  - b) In our opinion, proper books of account as required by law have been kept by the Company so far as it appears from our examination of those books;
  - c) The standalone balance sheet, the standalone statement of profit and loss (including other comprehensive income), the standalone statement of changes in equity and the standalone statement of cash flows dealt with by this Report are in agreement with the books of account.
  - d) In our opinion, the aforesaid Standalone Ind AS financial statements comply with the Ind AS specified under section 133 of the Act.
  - e) On the basis of the written representations received from the directors as on March 31, 2021 taken on record by the Board of Directors, none of the directors is disqualified as on March 31, 2021 from being appointed as a director in terms of Section 164(2) of the Act.
  - f) With respect to the adequacy of the internal financial controls with reference to financial statements of the Company and the operating effectiveness of such controls, refer to our separate Report in "Annexure B".
  - (B) With respect to the other matters to be included in the Auditors' Report in accordance with Rule 11 of the Companies (Audit and Auditors) Rules, 2014, in our opinion and to the best of our information and according to the explanations given to us:
    - i. The Company has disclosed the impact of pending litigations as at March 31, 2021 on its financial position in its Standalone Ind AS financial statements Refer Note 35 to the Standalone Ind AS financial statements;
    - ii. The Company did not have any long-term contracts including derivative contracts for which there were any material foreseeable losses;

- iii. There has been no delay in transferring amounts, required to be transferred, to the Investor Education and Protection Fund by the Company;
- iv. The disclosures in the Standalone Ind AS financial statements regarding holdings as well as dealings in specified bank notes during the period from November 8, 2016 to December 30, 2016 have not been made in these financial statements since they do not pertain to the financial year ended March 31, 2021.
- (C) With respect to the matter to be included in the Auditors' Report under Section 197(16):

In our opinion and according to the information and explanations given to us, the remuneration paid by the company to its directors during the current year is in accordance with the provisions of Section 197 of the Act. The remuneration paid to any director is not in excess of the limit laid down under Section 197 of the Act. The Ministry of Corporate Affairs has not prescribed other details under Section 197(16) which are required to be commented upon by us.

# for B S R & Co. LLP Chartered Accountants

Firm's Registration number: 101248W/W-100022

#### S Sethuraman

Partner

Membership No.: 203491

ICAI UDIN: 21203491AAAACP5395

Place: Chennai
Date: May 6, 2021

# B S R & Co. LLP Chartered Accountants

KRM Tower, 1<sup>st</sup> & 2<sup>nd</sup> Floor, No. 1, Harrington Road, Chetpet, Chennai 600 031, India

#### Annexure A to the Independent Auditor's Report

To the Members of Sundram Fasteners Limited on the Standalone Ind AS financial statements for the year ended March 31, 2021

(Referred to in paragraph 1 under 'Report on Other Legal and Regulatory Requirements' section of our report of even date)

- (i) (a) The Company has maintained proper records showing full particulars, including quantitative details and situation of fixed assets.
  - (b) The Company has a regular programme of physical verification of its fixed assets by which all fixed assets are verified in a phased manner. In our opinion, this periodicity of physical verification is reasonable having regard to the size of the Company and the nature of its assets.
  - (c) According to the information and explanations given to us and on the basis of our examination of the records of the Company, the title deeds of immovable properties are held in the name of the Company.
- (ii) The inventory, except goods in transit and certain stocks lying with third parties, has been physically verified by the management during the year. In our opinion, the frequency of such verification is reasonable. The discrepancies noticed on verification between the physical stocks and the book records were not material. For stock lying with third parties at the year end, written confirmations have been obtained by the management.
- (iii) (a) According to the information and explanations given to us, during the year, the Company has not granted any loans, secured or unsecured to companies, firms, Limited Liability Partnerships or other parties covered in the register maintained under section 189 of the Act. Accordingly, the provisions of clause (iii) (a) of the Order are not applicable to the Company.
  - (b) The Company has granted loans in the earlier years to companies covered in the register maintained under section 189 of the Act. The schedule of repayment of principal and payment of interest has been stipulated for the loans granted and borrowers have been regular in payment of principal and interest, as applicable.
  - (c) There are no amounts overdue for more than ninety days in respect of loans granted to companies listed in the register maintained under section 189 of the Act.

- (iv) According to the information and explanations given to us, the Company has complied with the provisions of sections 185 and 186 of the Act with respect to loans, investments, guarantees and security, as applicable.
- (v) In our opinion, and according to the information and explanations given to us, the Company has not accepted any deposits. Accordingly, paragraph 3(v) of the Order is not applicable.
- (vi) We have broadly reviewed the books of account maintained by the Company pursuant to the rules made by the Central Government for the maintenance of cost records under subsection (1) of Section 148 of the Act in respect of products manufactured and are of the opinion that prima facie, the prescribed accounts and records have been made and maintained. However, we have not made a detailed examination of the records.
- (vii) (a) According to the information and explanations given to us and on the basis of our examination of the records of the Company, amounts deducted / accrued in the books of account in respect of undisputed statutory dues including provident fund, employees state insurance, income tax, goods and services tax, duty of customs and other material statutory dues have generally been regularly deposited by the Company with the appropriate authorities. As explained to us, the Company did not have any dues on account of cess, sales tax, service tax, duty of excise, value added tax.

According to the information and explanations given to us, no undisputed amounts payable in respect of provident fund, employees state insurance, income tax, goods and services tax, duty of customs, and other material statutory dues were in arrears as at March 31, 2021 for a period of more than six months from the date they became payable.

(b) According to the information and explanations given to us, the dues set out in Appendix I in respect of income tax, sales tax, service tax, duty of customs, duty of excise, value added tax and Goods and Service tax have not been deposited by the Company on account of disputes.

- (viii) In our opinion and according to the information and explanations given to us, the Company has not defaulted in repayment of dues to banks or financial institutions. The Company has not taken any loans or borrowings from government and have not issued any debenture.
- (ix) The Company did not raise any money by way of initial public offer or further public offer (including debt instruments) during the year. According to information and explanations given to us, no money has been raised through term loans during the year by the Company.
- (x) According to the information and explanations given to us, no material fraud by the Company or on the Company by its officers or employees has been noticed or reported during the course of our audit.
- (xi) According to the information and explanations given to us and on the basis of our examination of the records of the Company, the managerial remuneration for the year ended March 31, 2021 has been paid or provided in accordance with the requisite approvals mandated by the provisions of section 197 read with Schedule V to the Act and rules framed thereunder.
- (xii) In our opinion and according to the information and explanations given to us, the Company is not a nidhi company. Accordingly, paragraph 3(xii) of the Order is not applicable.
- (xiii) According to the information and explanations given to us and based on our examination of the records of the Company, transactions with the related parties are in compliance with sections 177 and 188 of the Act,

- where applicable. The details of such related party transactions have been disclosed in the Standalone Ind AS financial statements as required under applicable accounting standards.
- (xiv) According to the information and explanations given to us and based on our examination of the records of the Company, the Company has not made any preferential allotment or private placement of shares or fully or partly convertible debentures during the year. Accordingly, paragraph 3(xiv) of the Order is not applicable.
- (xv) According to the information and explanations given to us and based on our examination of the records of the Company, the Company has not entered into any noncash transactions with directors or persons connected with them. Accordingly, paragraph 3(xv) of the Order is not applicable.
- (xvi) The Company is not required to be registered under section 45-IA of the Reserve Bank of India Act 1934. Accordingly, paragraph 3(xvi) of the Order is not applicable

#### for B S R & Co. LLP

Chartered Accountants

Firm's Registration number: 101248W/W-100022

#### S Sethuraman

Partner

Membership No.: 203491

ICAI UDIN: 21203491AAAACP5395

Place: Chennai
Date: May 6, 2021

# Appendix I as referred to under para (vii)(b) of Annexure A to the Independent Auditor's Report To the Members of Sundram Fasteners Limited on the Standalone Ind AS financial statements for the year ended March 31, 2021

Name of the Statute	Nature of the Dues	Amount* (₹ in crores)	Period to which the amount relates	Forum where the dispute is pending
Central Excise Act, 1944	Excise duty	2.26	FY 2004-16	Customs, Excise and Service tax Appellate Tribunal
		0.01	FY 2005-17	Commissioner - Appeals
		0.21	FY 2009-18	Adjudicating authority / Assessing Officer/ Division
Finance Act, 1994	Service tax	0.22	FY 2004-18	Customs, Excise and Service tax Appellate Tribunal
		0.06	FY 2008-16	Commissioner – Appeals
		0.34	FY 2008-17	Joint / Deputy / Assistant / Additional Commissioner
Income Tax Act, 1961	Income-tax dues	3.90	AY 2015-16	The Income tax Appellate Tribunal
		0.02	AY 2016-17	The Income tax Appellate Tribunal
		0.04	AY 2019-20	The Income tax Appellate Tribunal
Tamil Nadu Value Added Tax Act,	Sales tax	0.58	FY 2006-17	Joint / Deputy / Assistant / Additional Commissioner
2006, Telangana Value Added Tax		0.03	FY 2017-18	Joint / Deputy / Assistant / Additional Commissioner
Act, 2005, Central Sales Tax Act, 1956		0.34	FY 2014-17	High Court of Madras
Customs Act, 1962	Customs duty	0.69	FY 2014-15	Customs, Excise and Service tax Appellate Tribunal
		0.65	FY 2014-15	High Court of Madras

<sup>\*</sup> net of amount paid under protest

# B S R & Co. LLP Chartered Accountants

KRM Tower, 1<sup>st</sup> & 2<sup>nd</sup> Floor, No. 1, Harrington Road, Chetpet, Chennai 600 031, India

#### Annexure B to the Independent Auditor's Report

To the Members of Sundram Fasteners Limited on the Standalone Ind AS financial statements for the year ended March 31, 2021

Report on the internal financial controls with reference to the aforesaid standalone financial statements under Clause (i) of Sub-section 3 of Section 143 of the Companies Act, 2013

(Referred to in paragraph B (f) under 'Report on Other Legal and Regulatory Requirements' section of our report of even date)

#### **Opinion**

We have audited the internal financial controls with reference to financial statements of **Sundram Fasteners Limited** ("the Company") as of **March 31, 2021** in conjunction with our audit of the standalone financial statements of the Company for the year ended on that date.

In our opinion, the Company has, in all material respects, adequate internal financial controls with reference to financial statements and such internal financial controls were operating effectively as at **March 31**, **2021**, based on the internal financial controls with reference to financial statements criteria established by the Company considering the essential components of internal control stated in the Guidance Note on Audit of Internal Financial Controls over Financial Reporting (the "Guidance Note") issued by the Institute of Chartered Accountants of India ('ICAI').

## Management's Responsibility for Internal Financial Controls

The Company's management and the Board of Directors are responsible for establishing and maintaining internal financial controls based on the internal financial controls with reference to financial statements criteria established by the Company considering the essential components of internal control stated in the Guidance Note. These responsibilities include the design, implementation and maintenance of adequate internal financial controls that were operating effectively for ensuring the orderly and efficient conduct of its business, including adherence to company's policies, the safeguarding of its assets, the prevention and detection of frauds and errors, the accuracy and completeness of the accounting records, and the timely preparation of reliable financial information, as required under the Companies Act, 2013 (hereinafter referred to as "the Act").

#### Auditor's Responsibility

Our responsibility is to express an opinion on the Company's internal financial controls with reference to financial statements based on our audit. We conducted our audit in accordance with the Guidance Note and the Standards on Auditing, prescribed under section 143(10) of the Act, to the

extent applicable to an audit of internal financial controls with reference to financial statements. Those Standards and the Guidance Note require that we comply with ethical requirements and plan and perform the audit to obtain reasonable assurance about whether adequate internal financial controls with reference to financial statements were established and maintained and whether such controls operated effectively in all material respects.

Our audit involves performing procedures to obtain audit evidence about the adequacy of the internal financial controls with reference to financial statements and their operating effectiveness. Our audit of internal financial controls with reference to financial statements included obtaining an understanding of such internal financial controls, assessing the risk that a material weakness exists, and testing and evaluating the design and operating effectiveness of internal control based on the assessed risk. The procedures selected depend on the auditor's judgement, including the assessment of the risks of material misstatement of the standalone financial statements, whether due to fraud or error.

We believe that the audit evidence we have obtained is sufficient and appropriate to provide a basis for our audit opinion on the Company's internal financial controls with reference to financial statements.

## Meaning of Internal financial controls with reference to financial statements

A company's internal financial controls with reference to financial statements is a process designed to provide reasonable assurance regarding the reliability of financial reporting and the preparation of financial statements for external purposes in accordance with generally accepted accounting principles. A company's internal financial controls with reference to financial statements include those policies and procedures that (1) pertain to the maintenance of records that, in reasonable detail, accurately and fairly reflect the transactions and dispositions of the assets of the company; (2) provide reasonable assurance that transactions are recorded as necessary to permit preparation of financial statements in accordance with generally accepted accounting principles, and that receipts and expenditures of the company are being made only in accordance with authorisations of

management and directors of the company; and (3) provide reasonable assurance regarding prevention or timely detection of unauthorised acquisition, use, or disposition of the company's assets that could have a material effect on the Standalone financial statements.

## Inherent Limitations of Internal Financial controls with Reference to Financial Statements

Because of the inherent limitations of internal financial controls with reference to financial statements, including the possibility of collusion or improper management override of controls, material misstatements due to error or fraud may occur and not be detected. Also, projections of any evaluation of the internal financial controls with reference to Standalone financial statements to future periods are subject to the risk that the internal financial controls with reference to standalone financial statements may become inadequate because of changes in conditions, or that the degree of compliance with the policies or procedures may deteriorate.

#### for B S R & Co. LLP

Chartered Accountants

Firm's Registration number: 101248W/W-100022

#### S Sethuraman

Partner

Membership No.: 203491

ICAI UDIN: 21203491AAAACP5395

Place : Chennai Date : May 6, 2021

## STANDALONE BALANCE SHEET AS AT MARCH 31, 2021

(All amounts are in crores of Indian Rupees, except share data and as stated)

	Note	As at March 31, 2021	As at March 31, 2020
ASSETS		March 31, 2021	Maich 31, 2020
Non-current assets			
Property, plant and equipment	5 (a)	1,513.75	1,515.32
Capital work-in-progress	5 (b)	104.82	87.38
Investment property	5 (c)	0.39	0.41
Right of use assets	5 (d)	46.81	51.26
Intangible assets	5 (a)	3.05	3.78
Financial assets	0 (0)	0.00	0.70
- Investments	6	337.16	310.19
- Loans	7	7.78	7.40
- Other financial assets	8	30.82	32.19
Other tax assets, net	9	59.01	30.64
Other non-current assets	10	42.22	70.75
		2,145.81	2,109.32
Current assets			
Inventories	11	558.80	492.92
Financial assets			
- Trade receivables	12	715.06	539.64
- Cash and cash equivalents	13	12.85	11.96
- Bank balance other than cash and cash equivalents	13	4.04	4.45
- Loans	7	6.11	6.09
- Other financial assets	8	3.51	4.44
Other current assets	10	43.98	62.70 1,122.20
Total assets		1,344.35 3,490.16	3,231.52
EQUITY AND LIABILITIES		3,490.10	3,231.32
Equity Equity share capital	14	21.01	21.01
Other equity	14	2,312.03	1,995.93
Total equity		2,333.04	2,016.94
Total equity		2,000.04	2,010.04
Liabilities			
Non-current liabilities			
Financial liabilities			
- Borrowings	15	182.80	226.17
- Lease liabilities	16	4.16	8.86
Provisions	17	6.90	6.92
Deferred tax liabilities, net	18	115.02	106.60
Other tax liabilities, net	19	7.84	7.88
		316.72	356.43
Current liabilities			
Financial liabilities	45	000.07	400.50
- Borrowings - Lease liabilities	15 16	236.67 5.49	466.58
- Lease liabilities - Trade payables	20	5.49	4.55
Total outstanding dues of micro enterprises and small enterprises; and	20	35.94	18.15
Total outstanding dues of fried enterprises and small enterprises, and Total outstanding dues of creditors other than micro enterprises and small enterprises		417.60	277.64
- Other financial liabilities	21	90.56	63.86
Other current liabilities	22	6.27	6.27
Provisions	17	21.68	21.10
Other tax liabilities, net	19	26.19	
		840.40	858.15
Total liabilities		1,157.12	1,214.58
Total equity and liabilities		3,490.16	3,231.52
Significant accounting policies	3 and 4		

Significant accounting policies

The notes from 1 to 41 are an integral part of these standalone financial statements

As per our report of even date attached

for B S R & Co. LLP

Place: Chennai

Date: May 6, 2021

Chartered Accountants

Firm's registration number: 101248W/W-100022

S SETHURAMAN **ARATHI KRISHNA** Partner Managing Director Membership No.: 203491 (DIN: 00517456)

S MEENAKSHISUNDARAM

Whole Time Director & Chief Financial Officer

(DIN: 00513901)

For and on behalf of the Board of Directors of **SUNDRAM FASTENERS LIMITED** 

(CIN: L35999TN1962PLC004943)

**SURESH KRISHNA** Chairman (DIN: 00046919)

ARUNDATHI KRISHNA Joint Managing Director (DIN: 00270935)

**R DILIP KUMAR** 

Vice President - Finance & Company Secretary

(ACS Membership No.: A19802)

76

## STANDALONE STATEMENT OF PROFIT AND LOSS FOR THE YEAR ENDED MARCH 31, 2021

(All amounts are in crores of Indian Rupees, except share data and as stated)

	Note	Year ended March 31, 2021	Year ended March 31, 2020
Income			
Revenue from operations	23	3,065.03	3,124.57
Other income	24	16.57	20.44
Total income		3,081.60	3,145.01
Expenses			
Cost of materials consumed	25	1,267.70	1,244.79
Changes in inventories of finished goods and work-in-progress	26	(23.91)	49.88
Employee benefits expense	27	271.44	302.47
Finance costs	28	14.16	43.86
Depreciation and amortisation expense	29	146.58	136.51
Other expenses	30	967.52	979.80
Total expenses		2,643.49	2,757.31
Profit before exceptional item and tax		438.11	387.70
Exceptional item	6	-	11.30
Profit before tax		438.11	376.40
Tax expense	18		
a) Current tax		104.64	93.96
b) Deferred tax		5.33	(31.60)
Total tax expense		109.97	62.36
Profit for the year		328.14	314.04
Other comprehensive income			
Items that will not be reclassified to profit or loss			
(i) Re-measurement gains / (losses) on defined benefit plans		0.44	(1.23)
(ii) Fair value gains / (losses) on equity instruments		17.92	(28.04)
(iii) Income tax relating to items that will not be reclassified to profit or loss		(3.08)	5.87
Total other comprehesive income		15.28	(23.40)
Total comprehensive income for the year		343.42	290.64
(Comprising profit and other comprehensive income for the year)		0.101.12	
Earnings per equity share	31		
Basic (in ₹)	٠.	15.62	14.95
Diluted (in ₹)		15.62	14.95
Significant accounting policies	3 and 4		

Significant accounting policies

3 and 4

The notes from 1 to 41 are an integral part of these standalone financial statements

As per our report of even date attached

for B S R & Co. LLP

Place: Chennai

Date: May 6, 2021

Chartered Accountants

Firm's registration number: 101248W/W-100022

S SETHURAMAN
Partner
Membership No.: 203491

S MEENAKSHISUNDARAM

**ARATHI KRISHNA** 

Managing Director

(DIN: 00517456)

Whole Time Director & Chief Financial Officer (DIN: 00513901) For and on behalf of the Board of Directors of SUNDRAM FASTENERS LIMITED (CIN: L35999TN1962PLC004943)

> SURESH KRISHNA Chairman (DIN: 00046919)

ARUNDATHI KRISHNA Joint Managing Director (DIN: 00270935)

R DILIP KUMAR

Vice President - Finance & Company Secretary
(ACS Membership No.: A19802)

ioo memberarip ivo.. / 170002

77

## STANDALONE STATEMENT OF CHANGES IN EQUITY FOR THE YEAR ENDED MARCH 31, 2021

(All amounts are in crores of Indian Rupees, except share data and as stated)

A. Equity share capital	Note	Amount
Balance as at April 1, 2019	14A	21.01
Changes in equity share capital during the year		-
Balance as at March 31, 2020	14A	21.01
Changes in equity share capital during the year		-
Balance as at March 31, 2021	14A	21.01

#### **B.** Other equity

	Res	serves and sur	plus	Item compreh			
Particulars		Special Economic		Items be reclassif	Total		
	General reserve	Zone re-invest- ment reserve	Retained earnings	Fair valuation of equity instru- ments	Remeasure- ment of defined benefit obligations		
Balances as at April 1, 2019	1,617.99	35.73	188.03	45.67	-	1,887.42	
Profit for the year	_	-	314.04	-	-	314.04	
Other comprehensive income	-	-	-	(22.17)	(1.23)	(23.40)	
Dividends (refer note 14B(a))	-	-	(152.34)	-	-	(152.34)	
Dividend distribution tax (refer note 14B(a))	-	-	(29.79)	-	-	(29.79)	
Utilization of reserves (refer note 14B(c))	-	(35.73)	35.73	-	-	-	
Transfer from retained earnings	200.00	-	(201.23)	-	1.23	-	
Balances as at March 31, 2020	1,817.99	-	154.44	23.50	-	1,995.93	
Profit for the year	-	-	328.14	-	-	328.14	
Other comprehensive income	-	-	-	14.84	0.44	15.28	
Dividend (refer note 14B(a))	-	-	(27.32)	-	-	(27.32)	
Transfer from retained earnings	300.00	-	(299.56)	-	(0.44)	-	
Balances as at March 31, 2021	2,117.99	-	155.70	38.34	-	2,312.03	

Significant accounting policies

3 and 4

The notes from 1 to 41 are an integral part of these standalone financial statements

As per our report of even date attached

for B S R & Co. LLP

Chartered Accountants

Firm's registration number: 101248W/W-100022

S SETHURAMAN

Place: Chennai

Date: May 6, 2021

Partner Membership No.: 203491 **ARATHI KRISHNA** Managing Director

(DIN: 00517456)

**S MEENAKSHISUNDARAM** 

Whole Time Director & Chief Financial Officer (DIN: 00513901)

For and on behalf of the Board of Directors of **SUNDRAM FASTENERS LIMITED** (CIN: L35999TN1962PLC004943)

**SURESH KRISHNA** Chairman

(DIN: 00046919) ARUNDATHI KRISHNA

Joint Managing Director (DIN: 00270935)

R DILIP KUMAR

Vice President - Finance & Company Secretary (ACS Membership No.: A19802)

78

		Note	Year ended March 31, 2021	Year ended March 31, 2020
A.	Cash flows from operating activities			
	Profit before tax		438.11	376.40
	Adjustments for:			
	Depreciation and amortisation expense	29	141.44	131.08
	Amortisation of right of use assets	29	5.14	5.43
	Provision for diminution in value of investments		-	12.49
	Unrealised foreign exchange loss / (gain), net		2.50	(2.68)
	Mark to market (gain) / loss on derivative instruments		(0.09)	6.21
	Finance costs	28	14.16	43.86
	Interest income	24	(6.10)	(3.05)
	Dividend income	24	(1.20)	(3.22)
	(Profit) / loss on sale of property, plant and equipment, net		(0.03)	0.57
	Financial guarantee income		(1.06)	(0.97)
	Loss allowance on trade receivables		-	2.86
	Gain on sale of investment in mutual funds, net	24	(0.97)	(0.81)
	Operating profit before working capital changes		591.90	568.17
	A diverse contactor and a contactor and the cont			
	Adjustments for changes in working capital:		(CF 00)	07.51
	(Increase) / decrease in inventories		(65.88)	67.51
	(Increase) / decrease in financial assets		(176.26)	222.68
	Decrease in other assets		19.73	51.32
	Increase / (decrease) in financial liabilities		150.30	(144.56)
	Increase / (decrease) in other liabilities and provisions		1.00	(1.34)
	Cash generated from operating activities		520.79	763.78
	Income taxes paid, net		(106.86)	(103.60)
	Net cash from operating activities		413.93	660.18
В.	Cash flows from investing activities			
	Purchase of property, plant and equipment and intangibe assets (including capital work-in-progress and capital advances)		(128.15)	(306.11)
	Purchase of right of use assets		(1.36)	(4.31)
	Proceeds from sale of property, plant and equipment		0.77	0.76
	Acquisition of investments		(689.86)	(1,192.96)
	Proceeds from sale of investments		682.58	1,192.75
	Dividend received	24	1.20	3.22
	Interest received		5.78	2.76
	Net cash used in investing activities		(129.04)	(303.89)

## STANDALONE STATEMENT OF CASH FLOWS FOR THE YEAR ENDED MARCH 31, 2021 (Contd.)

(All amounts are in crores of Indian Rupees, except share data and as stated)

	Note	Year ended March 31, 2021	Year ended March 31, 2020
C. Cash flows from financing activities			
Repayment of short - term borrowings, net		(229.91)	(126.91)
Repayment of lease liabilities		(5.10)	(5.62)
Dividend paid (including dividend distribution tax)		(27.32)	(182.13)
Interest paid		(21.67)	(37.32)
Net cash used in financing activities		(284.00)	(351.98)
D. Net cash flows during the year (A+B+C)		0.89	4.31
E. Cash and cash equivalents at the beginning		11.96	7.65
F. Cash and cash equivalents at the end of the year (D+E)		12.85	11.96
Reconciliation of the cash and cash equivalents as per the cash flow statement			
Balances with banks in current accounts	13	12.59	10.11
Cash on hand	13	0.21	0.25
Deposits with maturity less than 3 months	13	0.05	1.60
		12.85	11.96

Significant accounting policies

3 and 4

The notes from 1 to 41 are an integral part of these standalone financial statements

As per our report of even date attached

For and on behalf of the Board of Directors of SUNDRAM FASTENERS LIMITED (CIN: L35999TN1962PLC004943)

for B S R & Co. LLP Chartered Accountants

Date: May 6, 2021

Firm's registration number: 101248W/W-100022

SURESH KRISHNA Chairman

(DIN: 00270935)

S SETHURAMAN
Partner
Membership No.: 203491

(DIN: 00046919)

ARUNDATHI KRISHNA

Joint Managing Director

S MEENAKSHISUNDARAM
Place : Chennai Whole Time Director & Chief Financial Officer

R DILIP KUMAR Vice President - Finance & Company Secretary (ACS Membership No.: A19802)

(DIN: 00513901)

**ARATHI KRISHNA** 

Managing Director

(DIN: 00517456)

(All amounts are in crores of Indian Rupees, except share data and as stated)

#### 1. Corporate information

Sundram Fasteners Limited ("the Company") is domiciled in India, with its registered office situated at No. 98-A, VII Floor, Dr. Radhakrishnan Salai, Mylapore, Chennai 600004. The Company has been incorporated under the provisions of the Companies Act, 1956 and its equity shares are listed on the National Stock Exchange ('NSE') and the Bombay Stock Exchange ('BSE') in India. The Company is primarily engaged in manufacture and sale of bolts and nuts, water pumps, sintered products, cold extruded components, hot and warm forged parts, radiator caps and other parts which have applications mainly in automobile industry.

#### 2. Basis of preparation

#### 2.1 Statement of compliance

These standalone financial statements of the Company have been prepared in accordance with Indian Accounting Standards (Ind AS) as per the Companies (Indian Accounting Standards) Rules, 2015 notified under Section 133 of Companies Act, 2013, (the 'Act') and other relevant provisions of the Act.

Accounting policies have been consistently applied except where a newly issued accounting standard is initially adopted or a revision to an existing accounting standard requires a change in the accounting policy hitherto in use.

The standalone financial statements for the year ended March 31, 2021 (including comparatives) are authorised by the Board on May 06, 2021.

Details of the Company's accounting policies are included in notes 3 and 4.

#### 2.2 Functional and presentation currency

These standalone financial statements are presented in Indian Rupees which is also the Company's functional currency. All amounts have been presented in crores of Indian Rupees (₹), except share data and as otherwise stated.

#### 2.3 Basis of measurement

The standalone financial statements have been prepared on the historical cost basis except for the following items;

Items	Measurement basis
Certain financial assets and liabilities	Fair value
Net defined benefit asset/ liability	Fair value of plan assets less present value of defined benefit obligations

#### 2.4 Use of estimates and judgments

In preparing these standalone financial statements, management has made judgements, estimates and assumptions that affect the application of accounting policies and the reported amounts of assets, liabilities, income and expenses. Actual results may differ from these estimates. Estimates and underlying assumptions are reviewed on an ongoing basis. Revisions to accounting estimates are recognised prospectively.

The Company has considered the possible effects that may result from the pandemic relating to COVID-19 on the carrying amounts of assets including trade receivables, inventories and other current / non-current assets. In developing the assumptions relating to the possible future uncertainties in the global economic conditions because of this pandemic, the Company has used internal and external sources of information on the expected future performance of the Company. The Company has performed sensitivity analysis (wherever applicable) on the assumptions used and based on current estimates expects that the carrying amount of these assets will be recovered. The Company will continue to closely monitor any material changes to future economic conditions.

#### **Judgements**

Information about judgements made in applying accounting policies that have the most significant effects on the amounts recognised in the standalone financial statements is included in the following notes:

- Note 3(7) and 38: Leases whether an arrangement contains a lease;
- Note 3(5), 3(8) and 34: Investment in subsidiaries and Financial instruments: Classification and measurement

#### Assumptions and estimation uncertainty

Information about estimates and assumptions that have the most significant effect on recognition and measurement of assets, liabilities, income and expenses is mentioned below. Actual results may be different from these estimates.

- Note 3(2), 3(3) and 3(4): Useful lives of property, plant and equipment, intangible assets and investment property
- Note 3(8) and 3(9): Impairment test on financial and non-financial assets; key assumptions underlying recoverable amounts;
- Note 3(10), 3(12), 17, 18 and 35: recognition and measurement of provisions and contingencies: key assumptions about the likelihood and

## NOTES TO STANDALONE FINANCIAL STATEMENTS FOR THE YEAR ENDED MARCH 31, 2021 (Contd.)

(All amounts are in crores of Indian Rupees, except share data and as stated)

magnitude of an outflow of resources including provision for income taxes and related contingencies

Note 17: measurement of defined benefit obligation; key actuarial assumptions;

#### 2.5 Measurement of fair values

A number of the Company's accounting policies and disclosures require the measurement of fair values, for both financial and non-financial assets and liabilities. Fair values are categorised into different levels in a fair value hierarchy based on the inputs used in the valuation techniques as follows.

Level 1: quoted prices (unadjusted) in active markets for identical assets or liabilities.

Level 2: inputs other than quoted prices included in Level 1 that are observable for the asset or liability, either directly (i.e. as prices) or indirectly (i.e. derived from prices).

Level 3: inputs for the asset or liability that are not based on observable market data (unobservable inputs).

When measuring the fair value of an asset or a liability, the Company uses observable market data as far as possible. The inputs used to measure the fair value of assets or liabilities fall into different levels of the fair value hierarchy. Accordingly, the fair value measurement is categorised in its entirety in the same level of the fair value hierarchy as the low level input that is significant to the entire measurement.

Management uses various valuation techniques to determine fair value of financial instruments (where active market quotes are not available). This involves developing estimates and assumptions consistent with how market participants would price the instrument. Management based on its assumptions on observable data as far as possible but where it not available, the management uses the best information available. Estimated fair values may vary from the actual prices that would be achieved in an arm's length transaction at the reporting date (also refer note 34). The Company recognises transfers between levels of the fair value hierarchy at the end of the reporting period during which the change has occurred.

#### 2.6 Current and non-current classification

All assets and liabilities have been classified as current or non-current as per the Company's normal operating cycle and other criteria set out in the Schedule III to the Companies Act, 2013. Based on the nature of products and time between the acquisition of assets for processing and their realization in cash

and cash equivalents, the Company has ascertained its operating cycle as twelve months for the purpose of current or non-current classification of assets and liabilities.

#### 3. Summary of accounting policies

These standalone financial statements have been prepared applying significant accounting policies and measurement bases summarized below.

#### 1. Revenue recognition

The Company generates revenue primarily from manufacture and sale of automotive parts and components. The Company also earns revenue from rendering of services.

#### 1.1 Sale of products:

Revenue is recognised when a promise in a customer contract (performance obligation) has been satisfied by transferring control over the promised goods to the customer. Control over a promised good refers to the ability to direct the use of, and obtain substantially all of the remaining benefits from, those goods. Control is usually transferred upon shipment, delivery to, upon receipt of goods by the customer, in accordance with the individual delivery and acceptance terms agreed with the customers. The amount of revenue to be recognized (transaction price) is based on the consideration expected to be received in exchange for goods, excluding amounts collected on behalf of third parties such as goods and services tax or other taxes directly linked to sales. If a contract contains more than one performance obligation, the transaction price is allocated to each performance obligation based on their relative stand-alone selling prices. Revenue from product sales are recorded net of allowances for estimated rebates, cash discounts and estimates of product returns, all of which are established at the time of sale.

#### 1.2 Revenue from rendering of services:

Revenue from rendering of services is recognized upon transfer of control of promised services to customers in an amount that reflects the consideration expected to be received in exchange for those services.

#### 1.3 Interest and dividend income:

Dividend income is recognised in statement of profit and loss on the date on which the Company's right to receive payment is established.

Interest income or expense is recognised using the effective interest method. The 'effective interest rate' is the rate that exactly discounts estimated future

(All amounts are in crores of Indian Rupees, except share data and as stated)

cash payments or receipts through the expected life of financial instrument to:

- the gross carrying amount of the financial asset;
   or
- the amortised cost of the financial liability.

In calculating interest income and expense, the effective interest rate is applied to the gross carrying amount of the asset (when the asset is not creditimpaired) or to the amortised cost of the liability.

However, for financial assets that have become creditimpaired subsequent to initial recognition, interest income is calculated by applying the effective interest rate to the amortised cost of the financial asset. If the asset is no longer credit-impaired, then the calculation of interest income reverts to the gross basis.

#### 1.4 Rental income

The Company earns rental income from operating leases of its investment property (also refer note 5). Rental income from investment property is recognised in statement of profit and loss on a straight-line basis over the term of the lease.

#### 2. Property, plant and equipment

#### 2.1 Recognition and measurement

Free hold land is stated at historical cost. Items of property, plant and equipment are measured at cost, which includes capitalised borrowing costs, less accumulated depreciation and accumulated impairment losses, if any. Cost of an item of property, plant and equipment comprises:

- purchase price, including import duties and non-refundable taxes on purchase (goods and service tax, value added tax), after deducting trade discounts and rebates.
- any directly attributable cost of bringing the item to its working condition for its intended use, estimated costs of dismantling and removing the item and restoring the site on which it is located.
- The cost of a self-constructed item of property, plant and equipment comprises the cost of materials and direct labour, any other costs directly attributable to bringing the item to working condition for its intended use, and estimated costs of dismantling and removing the item and restoring the site on which it is located.

Any gain/ loss on disposal of an item of property, plant and equipment is recognised in statement of profit and loss.

#### 2.2 Subsequent expenditure

Subsequent costs are included in asset's carrying amount or recognised as a separate asset, as appropriate, only when it is probable that future economic benefits associated with the item will flow to the Company.

#### 2.3 Component accounting

The component of assets are capitalized only if the life of the components vary significantly and whose cost is significant in relation to the cost of the respective asset, the life of the component in assets are determined based on technical assessment and past history of replacement of such components in the assets. The carrying amount of any component accounted for as separate asset is derecognised when replaced.

#### 2.4 Depreciation:

- a. Depreciation is recognized on a straight-line basis, over useful life of buildings and other equipment as prescribed under Schedule II of Companies Act, 2013, except in respect of certain assets, where useful life is different from those prescribed under Schedule II.
- b. Depreciation on property, plant and equipment is charged over the estimated useful life of the asset or part of the asset (after considering double/triple shifts) as evaluated on technical assessment and in accordance with Part A of Schedule II to the Companies Act, 2013, on a straight line basis.
- c. The estimated useful life of the property, plant and equipment on technical assessment followed by the Company is furnished below:

Asset category	Management estimate of useful life (in years)
Buildings	3-60
Plant and machinery	8-30
Furniture and fixtures	8-10
Office equipment	3-10
Vehicles	8-10

- d. The residual value for all the above assets are retained at 5% of the cost.
- e. Depreciation method, useful lives and residual values are reviewed at each financial year-end and adjusted if necessary, for each reporting period.
- f. On property, plant and equipment added/ disposed off during the year, depreciation is charged on pro-rata basis for the period for which the asset was purchased and used.

## NOTES TO STANDALONE FINANCIAL STATEMENTS FOR THE YEAR ENDED MARCH 31, 2021 (Contd.)

(All amounts are in crores of Indian Rupees, except share data and as stated)

## 3. Intangible assets and research and development expenditure

Intangible assets are initially measured at cost. Subsequently, such intangible assets are measured at cost less accumulated amortisation and any accumulated impairment losses.

#### 3.1 Subsequent expenditure

Subsequent expenditure is capitalised only when it increases the future economic benefits embodied in the specific asset to which it relates. All other expenditure, including expenditure on internally generated goodwill and brands, is recognised in statement of profit and loss as incurred.

#### 3.2 Amortisation

Intangible assets comprising of Computer softwares are amortised on a straight-line basis over the estimated useful life of 5 years. Amortisation method, useful lives and residual values are reviewed at the end of each financial year and adjusted if necessary, for each reporting period.

#### 3.3 Research and development expenditure

Expenditure are mainly on research activities and the same is recognised in statement of profit and loss as incurred.

#### 4. Investment property

Investment property is property held either to earn rental income or for capital appreciation or for both, but not for sale in the ordinary course of business, use in the production or supply of goods or services or for administrative purposes. Upon initial recognition, an investment property is measured at cost. Subsequent to initial recognition, investment properties are stated at cost less accumulated depreciation and impairment losses if any.

The Company has depreciated investment property as evaluated on technical assessment and in accordance with Part A of Schedule II to the Companies Act, 2013, on a straight-line basis. Any gain or loss on disposal of an investment property is recognised in the statement of profit and loss.

#### 5. Investments in subsidiaries

Investments in subsidiaries are carried at cost less accumulated impairment losses, if any. Where an indication of impairment exists, the carrying amount of investment is assessed and written down immediately to its recoverable amount. On disposal of investments in subsidiaries, the difference between net disposal proceeds and carrying amounts are recognized in statement of profit and loss.

#### 6. Inventories

Inventories are valued at lower of cost and net realizable value including necessary provision for obsolescence. Net realisable value is the estimated selling price in the ordinary course of business, less the estimated cost of completion and selling expenses. The comparison of cost and net realisable value is made on an item by item basis. The cost of raw materials, components, consumable stores and spare parts are determined using the weighted average method and includes freight, taxes and duties, net of duty credits wherever applicable. Finished goods, including stock in trade and work-inprogress are valued at lower of cost and net realisable value. Cost includes all direct costs including excise duty and applicable manufacturing overheads incurred in bringing them to their present location and condition.

#### 6.1 Raw materials

Raw materials are valued at cost of purchase net of duties and includes all expenses incurred in bringing such materials to the location of its use.

#### 6.2 Work-in-progress and finished goods

Work-in-progress and finished goods include conversion costs in addition to the landed cost of raw materials.

#### 6.3 Stores, spares and tools

Stores, spares and tools cost includes cost of purchase and other costs incurred in bringing the inventories to their present location and condition.

#### 7. Leases

#### 7.1 Assets held under leases

#### Assets taken on lease

The Company recognises a right-of-use asset and a lease liability at the lease commencement date. The right-of-use asset is initially measured at cost, which comprises the initial amount of the lease liability adjusted for any lease payments made at or before the commencement date, plus any initial direct costs incurred and an estimate of costs to dismantle and remove the underlying asset or to restore the underlying asset or the site on which it is located, less any lease incentives received.

The right-of-use asset is subsequently depreciated using the straight-line method from the commencement date to the end of the lease term, unless the lease transfers ownership of the underlying asset to the Company by the end of the lease term or the cost of the right-of-use asset reflects that the Company will

(All amounts are in crores of Indian Rupees, except share data and as stated)

exercise a purchase option. In that case the right-ofuse asset will be depreciated over the useful life of the underlying asset, which is determined on the same basis as those of property, plant and equipment. In addition, the right-of-use asset is periodically reduced by impairment losses, if any, and adjusted for certain remeasurements of the lease liability.

The lease liability is initially measured at the present value of the lease payments that are not paid at the commencement date, discounted using the Company's incremental borrowing rate.

The Company determines its incremental borrowing rate by obtaining interest rates from external financing sources that reflects the terms of the lease and type of the asset leased.

Lease payments included in the measurement of the lease liability comprise the following:

- fixed payments, including in-substance fixed payments;
- variable lease payments that depend on an index or a rate, initially measured using the index or rate as at the commencement date;
- amounts expected to be payable under a residual value guarantee; and
- exercise price under a purchase option that the Company is reasonably certain to exercise, lease payments in an optional renewal period if the Company is reasonably certain to exercise an extension option, and penalties for early termination of a lease unless the Company is reasonably certain not to terminate early.

The lease liability is measured at amortised cost using the effective interest method. It is remeasured when there is a change in future lease payments arising from a change in an index or rate, if there is a change in the Company's estimate of the amount expected to be payable under a residual value guarantee, if the Company changes its assessment of whether it will exercise a purchase, extension or termination option or if there is a revised in—substance fixed lease payment.

When the lease liability is remeasured in this way, a corresponding adjustment is made to the carrying amount of the right-of-use asset, or is recorded in the statement of profit and loss if the carrying amount of the right-of-use asset has been reduced to zero. The Company presents right-of-use assets and lease liabilities separately on the face of the balance sheet.

#### **Short-term leases**

The Company has elected not to recognise rightof-use assets and lease liabilities for short-term leases. The Company recognises the lease payments associated with these leases as an expense on a straight-line basis over the lease term.

#### Assets leased out

When the Company acts as a lessor, it determines at lease inception whether each lease is a finance lease or an operating lease. To classify each lease, the Company makes an overall assessment of whether the lease transfers substantially all of the risks and rewards incidental to ownership of the underlying asset. If this is the case, then the lease is a finance lease; if not, then it is an operating lease. As part of this assessment, the Company considers certain indicators such as whether the lease is for the major part of the economic life of the asset.

The Company recognises lease payments received under operating leases as income on a straight-line basis over the lease term as part of 'other operating revenue' or 'Other income'.

#### 8. Financial instruments

#### 8.1 Recognition and initial measurement:

Trade receivables are initially recognised when they are originated.

All other financial assets and financial liabilities are recognized when the Company becomes a party to the contractual provisions of the financial instrument and are measured initially at fair value adjusted for transaction costs, except for those carried at fair value through profit and loss which are measured initially at fair value.

The 'trade payable' is in respect of the amount due on account of goods purchased in the normal course of business. They are recognised at their transaction and services availed value if the transaction does not contain significant financing component.

#### 8.2 Financial assets

## 8.2.1 Classification and subsequent measurement of financial assets:

For the purpose of subsequent measurement, financial assets are classified and measured based on the entity's business model for managing financial asset and contractual cash flow characteristics of financial asset at:

- a. Those measured at amortised cost.
- b. Those to be measured at Fair value through other comprehensive Income (FVTOCI)
- Those to be measured at Fair value through profit and loss (FVTPL)

## NOTES TO STANDALONE FINANCIAL STATEMENTS FOR THE YEAR ENDED MARCH 31, 2021 (Contd.)

(All amounts are in crores of Indian Rupees, except share data and as stated)

#### a. Financial assets at amortised cost

Includes assets that are held within a business model where objective is to hold financial assets to collect contractual cash flows and contractual terms gives rise on specified dates to cash flows that are solely payments of principal and interest on principal amount outstanding.

These assets are measured subsequently at amortised cost using the effective interest method. Interest income, foreign exchange gains and losses, if any and impairment are recognised in the statement of profit and loss. Any gain or loss on de recognition is recognised in statement of profit and loss.

## b. Financial assets at Fair Value Through Other Comprehensive Income

Includes assets that are held within a business model where objective is both collecting contractual cash flows and selling financial assets along with contractual terms giving rise on specified dates to cash flows that are solely payments of principal and interest on principal amount outstanding. The Company has made an irrevocable election to present in other comprehensive income changes in fair value of an investment in an equity instrument that is not held for trading. This selection is made on instrument-by instrument basis.

Dividends are recognised as income in the statement of profit and loss unless it clearly represents a recovery of part of cost of the investment. Other net gains and losses are recognised in OCI and are not reclassified to the statement of profit and loss.

The fair values of financial assets in this category are determined by reference to active market transactions or using a valuation technique where no active market exists.

## c. Financial assets at Fair Value Through Profit and Loss

Financial assets at FVTPL include financial assets that are designated at FVTPL upon initial recognition and financial assets that are not measured at amortised cost or FVTOCI. All derivative financial instruments fall into this category, except for those designated and effective as hedging instruments, for which the hedge accounting requirements apply. Assets in this category are measured at fair value with gains or losses recognized in the statement of profit and loss. The fair values of financial assets in this category are determined by reference to

active market transactions or using a valuation technique where no active market exists.

The loss allowance in respect of FVTPL at each reporting period is evaluated based on expected credit losses for next 12 months and credit risk exposure. The Company also measures loss allowance for financial instrument at an amount equal to lifetime expected credit losses if the credit risk on that financial instrument has increased significantly since initial recognition. The allowance shall be recognised in the statement of profit and loss.

## 8.2.2 Derivative financial instruments and hedge accounting

Derivative financial instruments are accounted for at FVTPL except for derivatives designated as hedging instruments in cash flow hedge relationships, which require a specific accounting treatment. To qualify for hedge accounting, the hedging relationship must meet several strict conditions with respect to documentation, probability of occurrence of the hedged transaction and hedge effectiveness. These arrangements have been entered into to mitigate currency exchange risk arising from certain legally binding sales and purchase orders denominated in foreign currency. For the reporting periods under review, the Company has not designated any forward currency contracts as hedging instruments.

#### 8.2.3 De-recognition of financial assets

A financial asset is derecognised only when;

- a. The Company has transferred the rights to receive cash flows from the financial asset or
- The Company retains the contractual rights to receive the cash flows of the financial asset, but expects a contractual obligation to pay the cash flows to one or more recipients.

Where entity has transferred an asset, the Company examines and assesses whether it has transferred substantially all risk and rewards of ownership of financial asset. In such cases, financial asset is derecognised. Where entity has not transferred substantially all risks and rewards of ownership of financial asset, such financial asset is not derecognised.

Where the entity has neither transferred a financial asset nor retains substantially all risk and rewards of ownership of the financial asset, the financial asset is derecognised, if the Company has not retained control of the financial asset. Where the company retains control of the financial asset, the same is continued to be recognised to the extent of continuing involvement in the financial asset.

(All amounts are in crores of Indian Rupees, except share data and as stated)

#### 8.3 Financial Liabilities

#### 8.3.1 Classification of financial liabilities

Financial liabilities are classified, at initial recognition, as financial liabilities at fair value through profit or loss or at amortised cost. The Company's financial liabilities include borrowings, trade and other payables and derivative financial instruments.

#### 8.3.2 Subsequent measurement

Financial liabilities are measured subsequently at amortised cost using the effective interest method except for derivatives and financial liabilities designated at FVTPL, which are carried subsequently at fair value with gains or losses recognized in the statement of profit and loss.

Financial guarantee contracts issued by the Company are those contracts that require a payment to be made to reimburse the holder for a loss it incurs because, the specified debtor fails to make a payment when due in accordance with the terms of a debt instrument. Financial guarantee contracts are recognised initially as a liability at fair value, adjusted for transaction costs that are directly attributable to the issuance of the guarantee. Subsequently, the liability is measured at the higher of the amount of loss allowance determined as per impairment requirements of Ind-AS 109 and the amount recognised less cumulative amortisation.

All interest-related charges and, if applicable, changes in an instrument's fair value that are reported in the statement of profit and loss are included within finance costs or finance income.

#### 8.3.3 De-recognition

A financial liability is derecognised when the obligation under the liability is discharged or cancelled or has expired. When an existing financial liability is replaced by another from the same lender on substantially different terms, or the terms of an existing liability are substantially modified, such an exchange or modification is treated as the de-recognition of the original liability and the recognition of a new liability. The difference in the respective carrying amounts is recognised in the statement of profit and loss.

#### 8.4 Offsetting

Financial assets and financial liabilities are offset and the net amount presented in the balance sheet when, and only when, the Company currently has a legally enforceable right to set off the amounts and it intends either to settle them on a net basis or to realise the asset and settle the liability simultaneously.

#### 9. Impairment

#### 9.1 Impairment of financial instruments

The Company recognise loss allowance for expected credit loss on financial assets measured at amortised cost.

At each reporting date, the Company assesses whether financial assets carried at amortised cost are credit impaired. A financial asset is 'credit impaired' when one or more events that have a detrimental impact on the estimated future cash flows of the financial asset have occurred.

Evidence that a financial asset is credit - impaired includes the following observable data:

- significant financial difficulty;
- a breach of contract such as a default or being past due;
- the restructuring of a loan or advance by the Company on terms that the Company would not consider otherwise;
- it is probable that the borrower will enter bankruptcy or other financial reorganisation; or
- the disappearance of an active market for a security because of financial difficulties.

Loss allowances for trade receivables are measured at an amount equal to lifetime expected credit losses. Lifetime expected credit losses are credit losses that result from all possible default events over expected life of financial instrument.

The maximum period considered when estimating expected credit losses is the maximum contractual period over which the Company is exposed to credit risk

When determining whether the credit risk of a financial asset has increased significantly since initial recognition and when estimating expected credit losses, the Company considers reasonable and supportable information that is relevant and available without undue cost or effort. This includes both quantitative and qualitative information and analysis, based on the Company's historical experience and informed credit assessment and including forward looking information. The Company assumes that credit risk on a financial asset has increased significantly if it is past due.

The Company considers a financial asset to be in default when:

- the recipient is unlikely to pay its credit obligations to the Company in full, without recourse by the Company to actions such as realising security (if any is held); or
- the financial asset is past due.

## NOTES TO STANDALONE FINANCIAL STATEMENTS FOR THE YEAR ENDED MARCH 31, 2021 (Contd.)

(All amounts are in crores of Indian Rupees, except share data and as stated)

#### 9.1.1 Measurement of expected credit losses

Expected credit losses are a probability weighted estimate of credit losses. Credit losses are measured as the present value of all cash shortfalls (i.e. the difference between the cash flows due to the Company in accordance with the contract and the cash flows that the Company expects to receive).

## 9.1.2 Presentation of allowance for expected credit losses in the balance sheet

Loss allowances for financial assets measured at amortised cost are deducted from the gross carrying amount of the assets.

#### 9.1.3 Write-off

The gross carrying amount of a financial asset is written off (either partially or in full) to the extent that there is no realistic prospect of recovery. This is generally the case when the Company determines that the debtor does not have assets or sources of income that could generate sufficient cash flows to repay the amounts subject to the write off. However, financial assets that are written off could still be subject to enforcement activities in order to comply with the Company's procedures for recovery of amounts due.

#### 9.2 Impairment of non-financial assets

The Company's non-financial assets, other than inventories and deferred tax assets, are reviewed at each reporting date to determine whether there is any indication of impairment. If any such indication exists, then the asset's recoverable amount is estimated. Goodwill is tested annually for impairment.

For impairment testing, assets that do not generate independent cash inflows are grouped together into cash-generating units (CGUs). Each CGU represents the smallest group of assets that generates cash inflows that are largely independent of the cash inflows of other assets or CGUs. Goodwill arising from a business combination is allocated to CGUs or groups of CGUs that are expected to benefit from the synergies of the combination.

The recoverable amount of a CGU (or an individual asset) is the higher of its value in use and its fair value less costs to sell. Value in use is based on the estimated future cash flows, discounted to their present value using a pre-tax discount rate that reflects current market assessments of the time value of money and the risks specific to the CGU (or the asset).

The Company's corporate assets (e.g., central office building for providing support to various CGUs) do not generate independent cash inflows. To determine

impairment of a corporate asset, recoverable amount is determined for the CGUs to which the corporate asset belongs.

An impairment loss is recognised if the carrying amount of an asset or CGU exceeds its estimated recoverable amount. Impairment losses are recognised in the statement of profit and loss. Impairment loss recognised in respect of a CGU is allocated first to reduce the carrying amount of any goodwill allocated to the CGU, and then to reduce the carrying amounts of the other assets of the CGU (or group of CGUs) on a pro rata basis.

An impairment loss in respect of goodwill is not subsequently reversed. In respect of other assets for which impairment loss has been recognised in prior periods, the Company reviews at each reporting date whether there is any indication that loss has decreased or no longer exists. An impairment loss is reversed if there has been a change in estimates used to determine recoverable amount. Such a reversal is made only to an extent that asset's carrying amount does not exceed carrying amount that would have been determined, net of depreciation/ amortisation, if no impairment loss was recognised.

#### 10. Income taxes

Income tax comprises current and deferred tax. It is recognised in the statement of profit and loss except to the extent that it relates to a business combination or to an item recognised directly in equity or in other comprehensive income.

Current tax comprises the expected tax payable or receivable on the taxable income or loss for the year and any adjustment to the tax payable or receivable in respect of previous years. The amount of current tax reflects the best estimate of the tax amount expected to be paid or received after considering the uncertainty, if any, related to income taxes. Calculation of current tax is based on tax rates in accordance with tax laws that have been enacted or substantively enacted by the end of the reporting period. Current tax assets and current tax liabilities are offset only if there is a legally enforceable right to set off the recognised amounts, and it is intended to realise the asset and settle the liability on a net basis or simultaneously

Deferred tax is recognised in respect of temporary difference between carrying amount of assets and liabilities for financial reporting purposes and corresponding amounts used for tax purposes. Deferred tax is also recognised in respect of carried forward tax losses and tax credits. Deferred tax is not recognised for:

(All amounts are in crores of Indian Rupees, except share data and as stated)

- temporary differences arising on the initial recognition of assets or liabilities in a transaction that is not a business combination and that affects neither accounting nor taxable profit or loss at the time of the transaction:
- taxable temporary differences arising on the initial recognition of goodwill.

Deferred tax assets are recognised to the extent that it is probable that future taxable profits will be available against which they can be used. The existence of unused tax losses is strong evidence that future taxable profit may not be available. Therefore, in case of a history of recent losses, the Company recognises a deferred tax asset only to the extent that it has sufficient taxable temporary differences or there is convincing other evidence that sufficient taxable profit will be available against which such deferred tax asset can be realised. Deferred tax assets – unrecognised/ recognised, are reviewed at each reporting date and are recognised/ reduced to an extent that it is probable/ no longer probable respectively that related tax benefit will be realised.

Deferred tax is measured at the tax rates that are expected to apply to the period when the asset is realised or the liability is settled, based on the laws that have been enacted or substantively enacted by the reporting date. The measurement of deferred tax reflects the tax consequences that would follow from the manner in which the Company expects, at the reporting date, to recover or settle the carrying amount of its assets and liabilities.

Deferred tax assets and liabilities are offset if there is a legally enforceable right to offset current tax liabilities and assets, and they relate to income taxes levied by same tax authority on same taxable entity, or on different tax entities, but they intend to settle such tax liabilities and assets on a net basis or its tax assets and liabilities will be realised simultaneously.

## 11. Post-employment benefits and short-term employee benefits

#### 11.1 Short term employee benefit obligations:

Short term employee benefit obligations are those that are expected to be settled within 12 months after end of reporting period. They are recognised up to end of the reporting period at amounts expected to be paid at the time of settlement.

With respect to bonus, the Company recognises a liability and an expense for bonus. The Company recognises a provision where contractually obliged or where there is a past practice that has created a constructive obligation.

#### 11.2 Other long-term employee benefit obligations:

These obligations represent liability towards compensated absences that are not expected to be settled wholly within a period of 12 months after end of the period in which the employees render the related service. They are, therefore, recognised and provided for at the present value of the expected future payments to be made in respect of services provided by employee up to the end of reporting period using the projected unit credit method. The benefits are discounted using the market yields at the end of the reporting period that have terms approximating to the terms of the related obligation.

The obligations are presented as current liabilities in balance sheet if entity does not have an unconditional right to defer settlement for at least 12 months after reporting period, regardless of when the actual settlement is expected to occur.

#### 11.3 Post-employment obligation:

The Company operates the post-employment schemes comprising of defined benefit and contribution plans such as gratuity and group terminal benefit plan, provident fund contributions for its eligible employees.

#### 11.3.1 Gratuity/ group terminal benefit plan:

The liability or asset recognised in the balance sheet in respect of these defined benefit obligation is the present value of the defined benefit obligation at the end of the reporting period less the fair value of plan assets. The defined benefit obligation is calculated annually by an Independent actuary using projected unit credit method. The present value of defined benefit obligation is determined by discounting the estimated future cash outflows by reference to market yields at the end of reporting period on the government bonds that have terms approximating to the terms of the related obligation.

The net interest cost is calculated by applying the discount rate to the net balance of the defined benefit obligation and the fair value of plan assets. The cost is included in employee benefit expenses in the Statement of Profit and Loss. Re-measurement gains and losses arising from experience adjustments and changes in actuarial assumptions are recognised in the period in which they occur, directly in other comprehensive income. They are included in retained earnings in the statement of changes in equity and in the balance sheet. Changes in present value of the defined benefit obligation resulting from plan amendment or curtailment are recognised immediately in the statement of profit and loss.

## NOTES TO STANDALONE FINANCIAL STATEMENTS FOR THE YEAR ENDED MARCH 31, 2021 (Contd.)

(All amounts are in crores of Indian Rupees, except share data and as stated)

#### 11.3.2 Provident Fund:

The eligible employees of the Company are entitled to receive benefits in respect of provident fund, partly a defined benefit obligation and partly a defined contribution plan, in which both employees and the Company make monthly contributions at a specified percentage of the covered employee's salary. The provident fund contributions are made partly to employee provident fund organisation and partly to an irrevocable trust set up by the Company. The Company is liable for annual contributions and any shortfall in the fund assets based on the Government specified minimum rates of return and recognises such contributions and shortfall, if any, as an expense in the year in which it is incurred.

#### 12. Provisions and contingent liabilities

#### 12.1 Provisions:

A provision is recognised if, as a result of a past event, the Company has a present legal or constructive obligation that can be estimated reliably, and it is probable that an outflow of economic benefits will be required to settle the obligation. Provisions are determined by discounting the expected future cash flows (representing the best estimate of the expenditure required to settle the present obligation at the balance sheet date) at a pre-tax rate that reflects current market assessments of the time value of money and the risks specific to the liability. The unwinding of the discount is recognised as finance cost. Expected future operating losses are not provided for.

#### 12.1.1 Provision for warranties

A provision for warranties is recognised when the underlying products or services are sold. The provision is based on technical evaluation, historical warranty data and a weighing of all possible outcomes by their associated probabilities.

#### 12.1.2 Onerous contract

A contract is considered to be onerous when the expected economic benefits to be derived by the Company from the contract are lower than the unavoidable cost of meeting its obligations under the contract. The provision for an onerous contract is measured at the present value of the lower of the expected cost of terminating the contract and the expected net cost of continuing with the contract. Before such a provision is made, the Company recognises any impairment loss on the assets associated with that contract.

#### 12.2 Contingent liabilities:

Whenever there is possible obligation that arises from past events and whose existence will be confirmed only by the occurrence or non-occurrence of one or more uncertain future events not wholly within the control of the entity or a present obligation that arises from past events but is not recognised because (a) it is not probable that an outflow of resources embodying economic benefits will be required to settle the obligation; or (b) the amount of the obligation cannot be measured with sufficient reliability are considered as contingent liability.

#### 12.3 Contingent assets:

The Company does not recognise contingent assets. These are assessed continually to ensure that the developments are appropriately disclosed in the standalone financial statements.

#### 13. Earnings per share

Basic earnings per share are calculated by dividing the net profit or loss for the period attributable to equity shareholders by the weighted average number of equity shares outstanding during the period. The weighted average number of equity shares outstanding during the period is adjusted for events including a bonus issue, bonus element in a rights issue to existing shareholders, share split and reverse share split (consolidation of shares).

For the purpose of calculating diluted earnings per share, the net profit or loss for the period attributable to equity shareholders and the weighted average number of shares outstanding during the period are considered for the effects of all dilutive potential equity shares

## 14. Cash and cash equivalents and cash flow statement

Cash and cash equivalents comprise cash on hand and demand deposits, together with other shortterm, highly liquid investments maturing within three months from the date of acquisition and which are readily convertible into cash and which are subject to only an insignificant risk of changes in value.

Cash flows are reported using the indirect method, whereby profit/ (loss) before extraordinary items and tax is appropriately classified for the effects of transactions of non-cash nature and any deferrals or accruals of past or future receipts or payments. In cash flow statement, cash and cash equivalents include cash in hand, balances with banks in current accounts and other short- term highly liquid investments with original maturities of three months or less.

(All amounts are in crores of Indian Rupees, except share data and as stated)

#### 15. Segment reporting

The Company is engaged in manufacture and sale of bolts and nuts, water pumps, sintered products, cold extruded components, hot and warm forged parts, radiator caps and other parts which largely have applications primarily in automobile industry and thus the Company has only one reportable segment.

#### 16. Government grants

Government grants and subsidies are recognised when there is reasonable assurance that conditions attached to them will be complied and grant/subsidy will be received. Government grants relating to income are deferred and recognized in statement of profit and loss over the period necessary to match them with the costs that they intended to compensate and presented in other operating revenues. Grants that compensate the Company for expenses incurred are recognised in the statement of profit and loss as other operating revenue on a systematic basis in the periods in which such expenses are recognised.

#### 17. Foreign currency transactions

In preparing standalone financial statements, transactions in currencies other than Company's functional currency (i.e. foreign currencies) are recognised at rates of exchange prevailing on date of transactions or an average rate if average rate approximates actual rate at the date of the transaction. Monetary assets and liabilities denominated in foreign currencies are translated into the functional currency

at exchange rate at the reporting date. Non-monetary assets and liabilities that are measured at fair value in a foreign currency are translated into functional currency at exchange rate when fair value was determined. Non-monetary assets and liabilities that are measured based on historical cost in a foreign currency are translated at exchange rate at the date of the transaction. Exchange differences are recognised in statement of profit and loss.

#### 18. Borrowing costs

Borrowing costs directly attributable to the acquisition, construction or production of a qualifying asset are capitalised during the period of time that is necessary to complete and prepare the asset for its intended use or sale. Other borrowing costs are expensed in the period in which they are incurred under finance costs. Borrowing cost also includes exchange differences to the extent regarded as an adjustment to interest costs.

#### 4. Recent pronouncements

On March 24, 2021, the Ministry of Corporate Affairs ("MCA") through a notification, amended Schedule III of the Companies Act, 2013. The amendments revise Division I, II and III of Schedule III and are applicable from April 1, 2021. These are primarily disclosure related amendments and the Company is in the process of evaluating the potential implications, if any, upon adoption.

NOTES TO STANDALONE FINANCIAL STATEMENTS FOR THE YEAR ENDED MARCH 31, 2021 (Contd.) (All amounts are in crores of Indian Rupees, except share data and as stated)

#### 5 a) Property, plant and equipment

Gross block	Freehold land	Buildings	Plant and equipment	Furniture and fixtures	Office equip- ments	Vehicles	Total
As at April 1, 2019	40.29	233.04	1,412.13	7.79	23.42	8.45	1,725.12
Additions	-	51.37	249.95	0.72	1.85	0.81	304.70
Disposals	-	-	(3.18)	(0.03)	(0.43)	(0.01)	(3.65)
As at March 31, 2020	40.29	284.41	1,658.90	8.48	24.84	9.25	2,026.17
Additions	-	8.49	128.98	0.17	0.61	1.59	139.84
Disposals	(0.01)	(0.02)	(0.96)	-	(0.01)	(1.05)	(2.05)
As at March 31, 2021	40.28	292.88	1,786.92	8.65	25.44	9.79	2,163.96
Accumulated depreciation							
As at April 1, 2019	-	24.32	341.73	2.32	12.01	2.47	382.85
For the year	-	9.53	115.77	0.76	3.19	1.07	130.32
Disposals	-	-	(1.92)	(0.01)	(0.39)	(0.00)	(2.32)
As at March 31, 2020	-	33.85	455.58	3.07	14.81	3.54	510.85
For the year	-	10.67	125.27	0.78	2.89	1.08	140.69
Disposals	-	(0.01)	(0.68)	-	(0.01)	(0.63)	(1.33)
As at March 31, 2021	-	44.51	580.17	3.85	17.69	3.99	650.21
Net block							
As at March 31, 2020	40.29	250.56	1,203.32	5.41	10.03	5.71	1,515.32
As at March 31, 2021	40.28	248.37	1,206.75	4.80	7.75	5.80	1,513.75
b) Capital work-in-progress							
As at March 31, 2020	-	13.90	73.44	0.01	0.03	-	87.38
As at March 31, 2021	-	26.06	78.76	-	-	-	104.82

a) Plant and equipment includes net block of assets leased out amounting to ₹ 6.13 (March 31,2020 : ₹ 7.94)

b) Refer note 15 for assets pledged as securities for borrowings

c) Refer note 35(c) for capital commitments

(All amounts are in crores of Indian Rupees, except share data and as stated)

#### 5 c) Investment property

Gross block	Land	Building	Total
As at April 1, 2019	0.21	0.30	0.51
Additions	-	-	-
Disposals	-	-	-
As at March 31, 2020	0.21	0.30	0.51
Additions	-	-	-
Disposals	-	-	-
As at March 31, 2021	0.21	0.30	0.51
Accumulated depreciation	·		
As at April 1, 2019	-	0.07	0.07
For the year	-	0.03	0.03
Disposals	-	-	-
As at March 31, 2020	-	0.10	0.10
For the year	-	0.02	0.02
Disposals	-	-	-
As at March 31, 2021	-	0.12	0.12
	·		
Net block			
As at March 31, 2020	0.21	0.20	0.41
As at March 31, 2021	0.21	0.18	0.39

#### Notes

#### 1. Information regarding income and expenditure of investment property

Particulars	Year ended March 31, 2021	Year ended March 31, 2020
Rental income from investment property	0.13	0.09
Less: Expenses that:		
Contribute to the rental income (including repairs and maintenance)	(0.01)	(0.01)
Profit before depreciation	0.12	0.08
Less: Depreciation	(0.02)	(0.03)
Profit	0.10	0.05

<sup>2.</sup> The fair value of investment property is not significant and accordingly related disclosure have not been made in these standalone financial statements.

NOTES TO STANDALONE FINANCIAL STATEMENTS FOR THE YEAR ENDED MARCH 31, 2021 (Contd.) (All amounts are in crores of Indian Rupees, except share data and as stated)

#### 5 d) Right of use assets

Gross block	Land under long term lease	Buildings (Including land)	Total
As at April 1, 2019	34.92	17.46	52.38
Additions	4.31	-	4.31
Disposals	-	-	-
As at March 31, 2020	39.23	17.46	56.69
Additions	0.50	0.86	1.36
Other adjustments (lease modification)	-	(0.67)	(0.67)
Disposals	-	-	-
As at March 31, 2021	39.73	17.65	57.38
Accumulated amortisation			
As at April 1, 2019	-	-	-
For the year	0.45	4.98	5.43
Disposals	-	-	-
As at March 31, 2020	0.45	4.98	5.43
For the year	0.45	4.69	5.14
Disposals	-	-	-
As at March 31, 2021	0.90	9.67	10.57
Net block			
As at March 31, 2020	38.78	12.48	51.26
As at March 31, 2021	38.83	7.98	46.81

## 5 e) Intangible assets

Gross block	Software	Total
As at April 1, 2019	4.64	4.64
Additions	-	-
Disposals	-	-
As at March 31, 2020	4.64	4.64
Additions	-	-
Disposals	-	-
As at March 31, 2021	4.64	4.64
Accumulated amortisation		
As at April 1, 2019	0.13	0.13
For the year	0.73	0.73
Disposals	-	-
As at March 31, 2020	0.86	0.86
For the year	0.73	0.73
Disposals	-	-
As at March 31, 2021	1.59	1.59
Net block		
As at March 31, 2020	3.78	3.78
As at March 31, 2021	3.05	3.05

	As at March 31, 2021	As at March 31, 2020
6 Non-current investments I) Investments measured at fair value through other comprehensi income	ve	
Investments in equity instruments		
(i) Quoted		
<ul> <li>a) 75,000 (March 31, 2020: 75,000) fully paid equity shares of ₹ 2/- earn Housing Development Finance Corporation Limited, Mumbai</li> <li>b) 2,500 (March 31, 2020: 2,500) fully paid equity shares of ₹ 2/- each</li> </ul>	18.74	12.25
HDFC Bank Limited, Mumbai	0.37	0.22
<ul> <li>c) 20,439 (March 31, 2020: 20,439) fully paid equity shares of ₹ 10/- ea in IDBI Bank Limited, Mumbai</li> </ul>	0.08	0.04
	19.19	12.51
(ii) Unquoted 1,25,000 (March 31, 2020: 1,25,000) equity shares of ₹ 10/- each Madras Engineering Industries Private Limited, Chennai	in <b>25.75</b>	14.51
	25.75	14.51
Total of	(I) 44.94	27.02
II) Investments measured at cost	-	
<ul> <li>(A) Investment in venture capital fund</li> <li>a) 168 units (March 31, 2020: 168 units) of ₹ 100/- each in the IC Emerging Sectors Fund, Bengaluru **</li> </ul>	CI	-
	-	_
(B) Investment in subsidiaries		
<ul><li>Indian:</li><li>a) 1,18,99,674 (March 31, 2020: 1,18,99,674) equity shares of ₹ 1 each in TVS Upasana Limited, Chennai (extent of holding -100%)</li></ul>	0/-	11.92
Deemed equity in TVS Upasana Limited, Chennai (refer note A belo	w) 1.60	1.24
<ul> <li>b) 2,64,691 (March 31, 2020: 2,64,691) equity shares of ₹ 10/- each function paid up in Sundram Non-Conventional Energy Systems Limited, Cheni (extent of holding - 52.94%)</li> </ul>		0.93
<ul> <li>c) 24,90,000 (March 31, 2020: 24,90,000) equity shares of ₹ 10/- each Sundram Fasteners Investments Limited, Chennai (extent of holding - 100</li> </ul>	%) 2.49	2.49
d) 1,67,37,339 (March 31, 2020: 1,67,37,339) equity shares of ₹ 1 each fully paid up in TVS Next Limited, Chennai (formerly known TVS Infotech Limited, Chennai) (extent of holding - 56.43 %)	0/- as <b>17.45</b>	17.45
e) 10,000 (March 31, 2020: 10,000 ) equity shares of ₹ 10/- each fu paid up in Sunfast TVS limited, Chennai (extent of holding - 100 %)	0.01	0.01
f) 12,55,000 (March 31, 2020: 3,55,000 ) equity shares of ₹ 10/- each fu paid up in TVS Engineering Limited, Chennai (extent of holding - 100		0.36
Foreign: g) 1,000 (March 31, 2020: 1,000) equity shares of £ 1 each fully paid up Sundram International Limited, UK (extent of holding -100%)	0.01	0.01
2,500 equity shares of £ 1 each allotted in Sundram Internation Limited, UK (March 31, 2020: 2,500) pursuant to sale of subsidiaries v Sundram Fasteners (Zhejiang) Limited, Zhejiang, People's Republic China and Cramlington Precision Forge Limited, UK (extent of holdin 100 %), less impairment loss of ₹ 11.30 (March 31, 2020: ₹ 11.30) (renote B below)	z., of g - <b>238.69</b>	238.69
Deemed equity in Sundram Fasteners (Zhejiang) Limited, Zhejiar People's Republic of China ₹ 1.69 (March 31, 2020 - ₹ 1.69) a Cramlington Precision Forge Limited, UK ₹ 0.67 (March 31, 2020 ₹ 0.23) (refer note A below)	nd	1.92

### NOTES TO STANDALONE FINANCIAL STATEMENTS FOR THE YEAR ENDED MARCH 31, 2021 (Contd.)

(All amounts are in crores of Indian Rupees, except share data and as stated)

6	Non-	curr	ent investments (Contd.)	As at March 31, 2021	As at March 31, 2020
		h)	18,215 (March 31, 2020: 18,215) common shares of US \$ 10 each in Sundram International Inc., Michigan, USA (extent of holding-100%), less impairment loss of ₹ 0.81 (March 31, 2020: ₹ 0.81)	-	-
				276.72	275.02
	(C		her investments		
		a)	35 (March 31, 2020: 35) equity shares of ₹ 100/- each (₹ 65/- paid up) in The Adyar Property Holding Co. Limited aggregating to ₹ 2,275/- (extent of holding - 1.09%) **	-	-
		b)	Capital Contribution in PGSD engineering LLP, New Delhi (extent of holding - 19%) **	-	
			Total of (II)	276.72	275.02
	-		tments measured at fair value through profit or loss		
			tments in equity instruments		
	Uı	nqu	oted		
	(i)		wer generation companies* 12,935 (March 31, 2020: 12,935) Class A equity shares of ₹ 10/- each and 2,84,169 (March 31, 2020: 2,84,169) Class B equity shares of ₹ 10/- each in PPS Enviro Power Private Limited., Hyderabad, less impairment loss of ₹ 1.19 (March 31, 2020: ₹ 1.19)	-	-
		b)	23,85,762 (March 31, 2020: 23,85,762) equity shares of ₹ 10/- each in Clarion Wind Farm Private Limited, Chennai	2.39	2.39
		,	12,28,233 (March 31, 2020: 12,28,233) equity shares of ₹ 10/- each in Beta Wind Farm Private Limited, Chennai	2.33	2.33
		d)	11,00,000 (March 31, 2020: 11,00,000) equity shares of ₹ 10/- each in Gayatri Green Power Private Limited, Chennai	1.10	1.10
		,	6,42,306 (March 31, 2020: 7,17,306) equity shares of ₹ 10/- each in Watsun Infra Build Private Limited, Ahmedabad	0.63	0.71
			1,70,000 (March 31, 2020: 1,70,000) equity shares of ₹ 10/- each in MMS Steel and Power Private Limited, Chennai	0.17	0.17
		•	31,000 (March 31, 2020: 98,000) equity shares of ₹ 10/- each in Clean Switch India Private Limited, Hyderabad	0.03	0.10
		h)	2,13,100 (March 31, 2020: 2,13,100) equity shares of ₹ 10/- each in Nagai Power Private Limited, Hyderabad	0.21	0.21
		* Т	The winds to call / transfer these aboves are subject to towns and conditions	6.86	7.01
			he right to sell / transfer these shares are subject to terms and conditions respective shareholder agreement.		
		Ma	51,00,000 (March 31, 2020: 3,51,00,000) equity shares of ₹ 1/- each in adurai Trans Carrier Limited, Chennai (extent of holding -19.5%), less pairment loss of ₹ 2.37 (March 31, 2020: ₹ 2.37)	1.14	1.14
	(ii	2,1	vestments in preference shares (Unquoted) 17,391 (March 31, 2020: Nil) Series A compulsorily convertible preference ares of ₹ 345/- each in Ki Mobility Solutions Private Limited, Madurai	7.50	-
			Total of (III)	15.50	8.15
			Total of (I+II+III)	337.16	310.19
			Amount less than ₹ 0.01		
		_	gregate amount of quoted investments and market value thereof	19.19	12.51
			gregate value of unquoted investments gregate amount of impairment in value of investments (included in the above)	317.97 15.67	297.68 15.67
Not	o. A Th		purt shown as deemed equity investments is in respect of financial guarantee given without any consider		10.07

Note: A. The amount shown as deemed equity investments is in respect of financial guarantee given without any consideration.

B. Impairment assessment of investment in Sundram International Limited, UK

The Company performed an impairment assessment of investments made in Sundram International Limited, UK, triggered due to changes in business environment including the impact of global COVID-19 pandemic and had recognised a provision for impairment amounting to ₹ 11.30 in the previous year. Such provision has been presented as an exceptional item in the statement of profit and loss for the year ended March 31, 2020. During the year, based on the annual impairment assessment carried out and sensitivities drawn following the same, the management believes that there is no further impairment to the carrying value of such Investment.

(All amounts are in crores of Indian Rupees, except share data and as stated)

		As at March 31, 2021		As at March 3	31, 2020
		Non-current	Current	Non-current	Current
7	Loans				
	(Unsecured considered good, unless otherwise stated)				
	Loans to related parties (refer note below and note 36)	6.37	5.75	5.91	5.75
	Loans to employees	1.41	0.36	1.49	0.34
		7.78	6.11	7.40	6.09

The Company's exposure to credit risk and market risk are disclosed in note 34.

Disclosure of loans and advances given to subsidiaries as per Regulation 34 (3) of the SEBI (Listing Obligation and Disclosure requirements) Regulations, 2015:

Name of the subsidiary Company (purpose of loan)			nding he year	subsidiary of the C		
	March 31, 2021	March 31, 2020	March 31, 2021	March 31, 2020	March 31, 2021	March 31, 2020
TVS Upasana Limited, Chennai (for working capital purposes)	5.75	5.75	5.75	5.75	-	-
Sundram International Inc. Michigan, USA (for working capital purposes)	0.07	0.08	0.07	0.08	-	-
Sundram International Limited, UK (for working capital purposes)	6.30	5.83	6.30	5.83	-	-

		As at March 31, 2021		As at March	31, 2020
		Non-current	Current	Non-current	Current
8	Other financial assets				
	(Unsecured considered good, unless otherwise stated)				
	Security deposits	30.82	-	32.19	-
	Derivative assets *	-	0.09	-	-
	Interest receivable (includes interest receivable from related party of ₹ 0.40 (March 31, 2020: ₹ 0.14) (refer note 36)	-	1.09	-	0.77
	Other receivables	-	2.33	-	3.67
		30.82	3.51	32.19	4.44

<sup>\*</sup> This represents fair value of forward contracts entered with banks for the purpose of hedging receivable balances from export customers

The Company's exposure to credit risk and market risk are disclosed in note 34.

#### 9 Other tax assets, net

Advance income tax, net of provision	59.01	-	30.64	-
	59.01	-	30.64	-
10 Other assets				
(Unsecured considered good, unless otherwise stated)				
Prepaid expenses	-	8.20	-	10.38
Capital advances	8.79	-	36.33	-
Balance with statutory/government authorities	33.43	6.81	34.42	12.36
Export incentives and other receivables	-	20.04	-	31.46
Advances to suppliers	-	8.93	-	8.50
	42.22	43.98	70.75	62.70

# NOTES TO STANDALONE FINANCIAL STATEMENTS FOR THE YEAR ENDED MARCH 31, 2021 (Contd.) (All amounts are in crores of Indian Rupees, except share data and as stated)

	As at March 31, 2021	As at March 31, 2020
11 Inventories		
(Valued at lower of cost and net realisable value)		
Raw materials and components		
(includes goods in transit of ₹ 12.05 (March 31, 2020 ₹ 17.86))	186.94	143.59
Work-in-progress	129.41	115.02
Finished goods	188.73	179.21
Stores and spares	21.18	19.92
Loose tools	32.54	35.18
	558.80	492.92
For the carrying value of inventories pledged as securities for borrowings, refer note 15.		
12 Trade receivables		
Trade receivables considered good - unsecured	719.73	544.31
Less: Loss allowance	(4.67)	(4.67)
Net trade receivables	715.06	539.64
Of the above, trade receivables from related parties are as below:		
Total trade receivables from related parties (refer note 36)	54.49	25.71
Less: Loss allowance	-	-
	54.49	25.71
Movement in loss allowance on trade receivables		
Opening balance	4.67	1.81
Amount written off	-	(1.81)
Loss allowance	-	4.67
Closing balance	4.67	4.67
The Company's exposure to credit risks and loss allowances related to trade receivables are disclosed in note 34.		
13 Cash and cash equivalents		
Balances with banks in current accounts	12.59	10.11
Cash on hand	0.21	0.25
Deposits with maturity less than 3 months	0.05	1.60
Total cash and cash equivalents (A)	12.85	11.96
Other bank balances		
Earmarked balances with banks - dividend warrant accounts	4.04	4.45
Total bank balance other than cash and cash equivalents (B)	4.04	4.45
Total $(A) + (B)$	16.89	16.41

### Note:

The disclosures regarding details of specified bank notes held and transacted during November 8, 2016 to December 30, 2016 has not been made in these standalone financial statements since the requirement does not pertain to the years presented.

The Company's exposure to credit risk and market risk are disclosed in note 34.

					As at March 31, 2021	As at March 31, 2020
14 SI	nare	capital and other equity				
Α	Sh	are capital				
	Au	thorised				
	25	,00,00,000 (March 31, 2020: 25,00,00,00	00) equity shares of	₹ 1/- each	25.00	25.00
	Iss	sued, subscribed and paid-up				
		,01,28,370 (March 31, 2020: 21,01,28,37 id-up	70) equity shares of	₹ 1/- each fully	21.01	21.01
					21.01	21.01
	a)	Reconciliation of shares outstanding	at the beginning	and at the end		
		of the reporting period	As at March	31, 2021	As at Marc	h 31 2020
			No. of shares	Amount	No. of shares	Amount
		Equity shares				
		At the commencement and end of the year	21,01,28,370	21.01	21,01,28,370	21.01
	b)	Share held by ultimate holding company / holding company / associates				
	c)	Equity shares Equity shares of ₹ 1/- each fully paid up held by T V Sundram lyengar & Sons Private Limited, Madurai Shareholders holding more than	5,33,12,000	5.33	5,33,12,000	5.33
		5% of the aggregate shares in the Company				
			No. of shares	% holding	No. of shares	% holding
		Equity shares of ₹ 1/- each fully paid up held by				
		T V Sundram lyengar & Sons Private Limited, Madurai	5,33,12,000	25.37%	5,33,12,000	25.37%
		Southern Roadways Private Limited, Madurai	5,07,73,280	24.16%	5,07,73,280	24.16%
		HDFC Trustee Company Limited, Mumbai	1,42,59,000	6.79%	1,47,49,755	7.02%
		Amansa Holdings Private Limited	1,18,13,069	5.62%	1,14,35,834	5.44%
			13,01,57,349	61.94%	13,02,70,869	61.99%

### d) Rights, preferences and restrictions Equity shares

The Company has only one class of equity shares having a par value of ₹ 1/- per share. Each holder of equity share is entitled to one vote per share. The Company declares and pays dividends in Indian Rupees. The voting rights of an equity shareholder on a poll (not on show of hands) are in proportion to its share of the paid-up equity capital of the Company. Voting rights cannot be exercised in respect of shares on which any call or other sums presently payable have not been paid.

In the event of liquidation of the Company, the holders of equity shares will be entitled to receive remaining assets of the Company, after distribution of all preferential amounts. The distribution will be in proportion to the number of equity shares held by the shareholders.

## NOTES TO STANDALONE FINANCIAL STATEMENTS FOR THE YEAR ENDED MARCH 31, 2021 (Contd.)

(All amounts are in crores of Indian Rupees, except share data and as stated)

#### 14 Share capital and other equity (Contd.)

e) There are no bonus shares or buy-back of shares or shares issued for consideration other than cash during a period of five years immediately preceding financial year ended March 31, 2021.

#### f) Capital management

The Company's capital management objective is to ensure adequate return to the shareholder by maintaining the optimal capital structure. The Company's policy is to maintain a strong capital base so as to maintain investor, creditor and market confidence and to sustain future development of the business. It sets the amount of capital required on the basis of annual business and long-term operating plans which include capital and other strategic investments.

For the purpose of the Company's capital management, capital includes issued equity capital and all other equity reserves attributable to the equity holders of the Company. The primary objective of the Company's capital management is to maximise the shareholder value.

Management assesses the Company's capital requirements in order to maintain an efficient overall financing structure while avoiding excessive leverage. The Company manages the capital structure and makes adjustments to it in the light of changes in economic conditions and the risk characteristics of the underlying assets.

Ac at

Vaar andad

Veer ended

h 31, 2021	March 31, 2020
456.03	692.75
(12.85)	(11.96)
443.18	680.79
2,333.04	2,016.94
2,333.04	2,016.94
19.00%	33.75%
	443.18 2,333.04 2,333.04

#### **B** Other equity

#### (a) Dividends

	rear ended	real ended
	March 31, 2021	March 31, 2020
The following dividends were declared and paid by the Company during the year:		
Second interim dividend of ₹ 3.10/- for the year 2018-19 per equity share	-	65.14
Dividend distribution tax on above	-	12.34
First interim dividend of ₹ 1.30/- (March 31, 2020: ₹ 1.35/-) per equity share for the respective years	27.32	28.37
Dividend distribution tax on above	-	5.36
Second interim dividend of ₹ Nil (March 31, 2020: ₹ 2.80/-) per equity share for the respective years	-	58.83
Dividend distribution tax on above	-	12.09
	27.32	182.13

(b) After the reporting dates the following interim dividend was declared by the directors; this dividend has not been recognised as liability.

	Year ended	Year ended
Second interim dividend of ₹ 3.40/- (March 31, 2020: ₹ Nil) per equity share	March 31, 2021	March 31, 2020
	71.43	-
	71.43	

#### (c) Nature and purpose of reserves

#### i) General reserve

General reserve is an accumulation of retained earnings of the Company, apart from the balance in the statement of profit and loss which can be utilised for meeting future obligations.

#### ii) Special Economic Zone reinvestment reserve

The Special Economic Zone (SEZ) re-investment reserve has been created out of the profit of eligible SEZ units in terms of the provisions of section 10AA(1)(ii) of the Income-tax Act, 1961. The reserve is utilised by the Company for acquiring new assets as per the terms of Section 10AA(2) of Income Tax Act, 1961. The utilisation of reserves in the previous year includes ₹ 1.25 representing the balance which was reversed.

(All amounts are in crores of Indian Rupees, except share data and as stated)

#### 14 Share capital and other equity (Contd.)

#### C Analysis of items of OCI (net of tax)

#### (a) Fair valuation of equity instruments

The Company has elected to recognise changes in the fair value of certain investments in equity securities in other comprehensive income. These changes are accumulated within the equity till the same is derecognised/disposed off.

#### (b) Remeasurement of defined benefit liability

Remeasurement of defined benefit liability comprises of actuarial gain or losses and return on plan assets (excluding interest income).

	As at March 31, 2021		As at March 31, 2020	
	Non-current	Current	Non-current	Current
15 Borrowings				
Financial liabilities at amortised cost				
a) Secured				
Working Capital Loans				
Working capital facility from banks (refer note (i) below)	-	11.67	-	54.62
	-	11.67	-	54.62
b) Unsecured				
Term loan from banks (refer note (ii) below)	219.36	-	226.17	-
Working capital facility from bank (refer note (i) below)	-	225.00	-	411.96
	219.36	225.00	226.17	411.96
Less: Current maturities of long term borrowings	(36.56)	-	-	-
	182.80	225.00	226.17	411.96

#### (i) Working capital loan from banks

Total

The Company has various working capital facilities aggregating to ₹ 11.67 (March 31, 2020: ₹ 61.57) carrying interest rate ranging from 7.05% - 8.50% per annum (March 31, 2020 - 6.95% - 8.50% per annum). These facilities are repayable on demand, partly secured by pari-passu first charge on current assets viz., stocks of raw materials, work in process and finished goods.

182.80

236.67

226.17

Preshipment packing credit loan is availed in INR amounting to  $\ref{225.00}$  (March 31, 2020:  $\ref{405.01}$ ). The loan is unsecured and is repayable within 360 days and carries interest in the range of 1.50% - 5.04% per annum (March 31, 2020 - 4.15% - 5.40% per annum).

#### (ii) Term loan from banks

External Commercial Borrowing (ECB) loan from a bank amounting to USD 15 million, equivalent to ₹ 109.68 (March 31, 2020: USD 15 million, equivalent to ₹ 113.09), repayable over 3 equal yearly instalments commencing from July 2021. The loan is unsecured and its interest rate is linked to Libor + agreed spread per annum.

Another ECB loan from the same bank amounting to USD 15 million, equivalent to ₹ 109.68 (March 31, 2020: USD 15 million, equivalent to ₹ 113.08), repayable over 3 equal yearly instalments commencing from August 2022. The loan is unsecured and its interest rate is linked to Libor + agreed spread per annum.

The company's exposure to liquidity, interest rate and currency risk related to borrowings are disclosed in note 34.

466.58

## NOTES TO STANDALONE FINANCIAL STATEMENTS FOR THE YEAR ENDED MARCH 31, 2021 (Contd.) (All amounts are in crores of Indian Rupees, except share data and as stated)

#### 15 Borrowings (Contd.)

#### (iii) Reconciliation of cashflows from financing activities

	As at	As at
	March 31, 2021	March 31, 2020
Cash and cash equivalents	(12.85)	(11.96)
Current borrowings	236.67	466.58
Non-current borrowings	219.36	226.17
Net debt	443.18	680.79

	Other assets	Liabilities from financing activities		
	Cash and cash equivalents	Current borrowings	Non-current borrowings	Total
Net debt as at April 1, 2020	(11.96)	466.58	226.17	680.79
Net cash flows	(0.89)	-	-	(0.89)
Repayment of borrowings, net	-	(229.91)	-	(229.91)
Foreign exchange adjustments	-	-	(6.81)	(6.81)
Net debt as at March 31, 2021	(12.85)	236.67	219.36	443.18
Net debt as at April 1, 2019	(7.65)	593.49	207.48	793.32
Net cash flows	(4.31)	-	-	(4.31)
Repayment of borrowings, net	-	(126.91)	-	(126.91)
Foreign exchange adjustments	-	-	18.69	18.69
Net debt as at March 31, 2020	(11.96)	466.58	226.17	680.79

#### 16 Lease liabilities

Lease liabilities (also refer note 38)

As at March 31, 2021		As at March 31, 2020	
Non-current	Current	Non-current	Current
4.16	5.49	8.86	4.55
4.16	5.49	8.86	4.55

(All amounts are in crores of Indian Rupees, except share data and as stated)

	As at March 31, 2021		As at March 31, 2020	
	Non-current	Current	Non-current	Current
17 Provisions				
Provision for employee benefits				
Provision for gratuity *	1.47	7.50	1.42	7.84
Provision for compensated absences	5.43	1.02	5.50	1.29
Provision for others	-	13.16	-	11.97
	6.90	21.68	6.92	21.10

<sup>\*</sup> also includes provision towards group terminal benefits

#### a) Provision for employee benefits

#### Defined benefit plans:

The Company operates post-employment defined benefit plans comprising of gratuity plan, group terminal benefit plan and an exempted provident fund managed through trust. The post employment benefit in the form of gratuity is managed and administered by Life Insurance Corporation of India. The provident fund contributions to trust are managed through trust investments in addition to contribution of a portion of its provident fund liability to employees provident fund organisation. The group terminal benefit plan is made available to certain class of employees and the same is unfunded. The Company obtains an actuarial valuation from an independent actuary measured using projected unit credit method to determine the liability as at the reporting date.

The post-employment defined benefit plans operated by the Company are as follows;

#### i) Gratuity

The following tables summarise the components of net benefit expenses recognised in the statement of profit and loss and the funded status and amounts recognised in the balance sheet for the Gratuity.

The Company has its defined benefit gratuity plan as per the Payment of Gratuity Act, 1972. Under this legislation, employee who has completed five years of service is entitled to specific benefit. The level of benefit provided depends on the employee's length of service and salary at retirement/ termination age. The gratuity plan is a funded plan and the Company makes its contributions to a recognised fund in India.

The Company's Gratuity plan valuation report includes employee benefits of the Company and its subsidiaries of (i) TVS Upasana Limited, Chennai; and (ii) TVS Next Limited, Chennai (formerly known as TVS Infotech Limited). Based on an entity specific valuation obtained in this respect, the amounts are recognised in the Company's standalone financial statements. The following table sets out such amounts recognised in Company's standalone financial statements:

Particulars	Year ended March 31, 2021	Year ended March 31, 2020
Amount recognised in statement of profit and loss	3.87	3.77
Amount recognised in other comprehensive income	(0.27)	1.19
Total expense	3.60	4.96
Net employee benefit expense		
Recognised in statement of profit and loss		
Current service cost	3.60	3.57
Interest cost on benefit obligation	0.40	0.32
Sub - total	4.00	3.89
Amount allocated to related entities	(0.13)	(0.12)
Amount recognised in statement of profit and loss	3.87	3.77

# NOTES TO STANDALONE FINANCIAL STATEMENTS FOR THE YEAR ENDED MARCH 31, 2021 (Contd.) (All amounts are in crores of Indian Rupees, except share data and as stated)

### 17 Provisions (Contd.)

**Gratuity (Contd.)** 

Particulars	Year ended	Year ended
Descripted in ather semprehensive income	March 31, 2021	March 31, 2020
Recognised in other comprehensive income	(0.06)	(0.11)
Actuarial gain arising from change in financial assumptions  Actuarial (gain) / loss arising from experience adjustments	(0.06) (0.21)	(0.11) 1.30
Sub - total	(0.27)	1.19
Amount allocated to related entities	(0.27)	1.19
Amount recognised in other comprehensive income	(0.27)	1.19
The following table sets out the defined obligation and funded status including its related entities	As at March 31, 2021	As at March 31, 2020
Net defined obligation		<u> </u>
Present value of defined benefit obligation	53.15	52.61
Fair value of plan assets	(46.08)	(45.34)
·	7.07	7.27
Changes in present value of the defined benefit obligation are as follows:	Year ended March 31, 2021	Year ended March 31, 2020
Balance at the beginning of the year	52.61	48.72
Interest cost	3.32	3.53
Current service cost	3.60	3.57
Benefits paid	(6.17)	(4.51)
Actuarial (gain) / loss on obligation	(0.21)	1.30
Balance at the end of the year	53.15	52.61
Changes in the fair value of plan assets are as follows:		
Balance at the beginning of the year	45.34	42.84
Expected return on plan assets	2.92	3.21
Actuarial gain on plan assets	0.06	0.11
Contribution made by the employer	3.93	3.69
Benefits paid	(6.17)	(4.51)
Balance at the end of the year	46.08	45.34
Plan assets comprises of : % of Investment with insurer	100.00	100.00
Principal actuarial assumptions used		
Discount rate	6.60%	6.70%
Salary escalation rate	7.00%	8.00%
Attrition rate	10.00%	10.00%
	10.00%	. 5.55 / 5
Classification		
- Current	7.07	7.27
- Non-current	-	-

(All amounts are in crores of Indian Rupees, except share data and as stated)

#### 17 Provisions (Contd.)

**Gratuity (Contd.)** 

	Year ended March 31, 2021		Year ended Ma	rch 31, 2020
Sensitivities	Increase	Decrease	Increase	Decrease
A. Discount rate				
> Sensitivity level	1.00%	1.00%	1.00%	1.00%
Defined benefit obligation	50.39	56.20	49.88	55.66
> Impact on defined benefit obligation	(2.76)	3.05	(2.73)	3.05
B. Salary escalation rate				
> Sensitivity level	1.00%	1.00%	1.00%	1.00%
Defined benefit obligation	55.66	50.83	55.14	50.29
> Impact on defined benefit obligation	2.51	(2.32)	2.53	(2.32)

#### ii) Group terminal benefit

Group terminal benefit relates to post employment benefit paid to certain class of employees upon their retirement / death. The level of benefit provided depends on the employee's length of service at retirement / termination age. The following table sets out the status of the group terminal benefit plan and the amounts recognised in the Company's standalone financial statements as at balance sheet date:

	Year ended March 31, 2021	Year ended March 31, 2020
Not ample con home fit according	Warch 31, 2021	March 31, 2020
Net employee benefit expense Recognised in statement of profit and loss		
Current service cost	0.11	0.08
Past service cost	0.11	0.08
	0.12	0.25
Interest cost on benefit obligation  Amount recognised in statement of profit and loss	0.12	0.11
Amount recognised in statement of profit and loss	0.23	0.44
Recognised in other comprehensive income		
Actuarial loss arising from change in financial assumptions	0.02	0.02
Actuarial (gain) / loss arising from experience adjustments	(0.19)	0.02
Amount recognised in other comprehensive income	(0.17)	0.04
Changes in present value of the defined benefit obligation are as follows:		
Defined benefit obligation at the beginning of the year	1.99	1.72
Interest cost	0.12	0.11
Current service cost	0.11	0.12
Past service cost	-	0.25
Benefits paid	(0.15)	(0.25)
Actuarial (gain) / loss on obligation	(0.17)	0.04
Defined benefit obligation at the year end	1.90	1.99
Principal actuarial assumptions used		
Discount rate	6.20%	6.40%
Attrition rate	10.00%	10.00%
Remaining working lives for selected class of employees (in year)	5.55	5.67
Classification	0.40	c ==
- Current	0.43	0.57
- Non-current	1.47	1.42

**Note:** The impact on defined benefit obligation, if any arising from change in underlying assumptions are not considered as significant and accordingly, sensitivities have not been presented.

## NOTES TO STANDALONE FINANCIAL STATEMENTS FOR THE YEAR ENDED MARCH 31, 2021 (Contd.)

(All amounts are in crores of Indian Rupees, except share data and as stated)

#### 17 Provisions (Contd.)

#### iii) Provident Fund

All eligible employees of the Company are entitled to receive benefits under the provident fund, a defined contribution plan in which both the employee and employer (at a determined rate) contribute monthly. The Company also contributes as specified under the law, in case of certain class of employees, to a provident fund trust set up and to respective Regional Provident Fund Commissioner. The Company's contribution to the Provident Fund, where set up as a trust, is liable for future provident fund benefits to the extent of its annual contribution and any shortfall in fund assets based on government specified minimum rates of return relating to current period service and recognises such contributions and shortfall, if any as an expense in the year incurred. In accordance with an actuarial valuation, there is no deficiency in the interest cost as the present value of the expected future earnings on the fund is greater than the expected amount to be credited to the individual members based on the expected guaranteed rate of interest. Such contributions made into the fund and to the regional provident fund commissioner during the year are recognised as an expense in the statement of profit and loss.

	As at	As at
	March 31, 2021	March 31, 2020
Principal actuarial assumptions used		
Discount rate	6.60%	6.70%
Interest rate declared by EPFO	8.50%	8.25%
Remaining working lives (in years)	7.57	7.58

#### iv) Compensated absences

The Company's net obligation in respect of Compensated absences is the amount of future benefit that employees have earned in return for their service in the current and prior periods; that benefit is discounted to determine its present value, and the fair value of any related assets is deducted. The obligation is measured on the basis of an annual independent actuarial valuation using the projected unit credit method.

Year ended

Vear ended

	rear ended	real ellueu
	March 31, 2021	March 31, 2020
Recognised in statement of profit and loss:		
Current service cost	0.78	1.30
Interest cost on benefit obligation	0.45	0.61
Net actuarial gain recognised	(1.08)	(2.97)
	0.15	(1.06)
	As at	As at
Principal actuarial assumptions used:	March 31, 2021	March 31, 2020
Discount rate	6.60%	6.70%
Salary escalation rate	7.00%	8.00%
Attrition rate	10.00%	10.00%
h) Dunyinian fay athawa (yafay nata halayy)	Year ended	Year ended
b) Provision for others (refer note below)	March 31, 2021	March 31, 2020
Movement of Provisions for others as follows:		
Balance at the beginning of the year	11.97	11.98
Provision made / (reversed) during the year, net	1.19	(0.01)
Balance at the end of the year	13.16	11.97

Note:

Provision for others includes provision made towards statutory liabilities.

# NOTES TO STANDALONE FINANCIAL STATEMENTS FOR THE YEAR ENDED MARCH 31, 2021 (Contd.) (All amounts are in crores of Indian Rupees, except share data and as stated)

	Year ended March 31, 2021	Year ended March 31, 2020
18 Income Tax		
A Amount recognised in statement of profit and loss		
Current tax (a)		
Current period	104.64	93.96
Deferred tax (b)		
Attributable to - Origination and reversal of temporary differences	5.33	(31.60)
Tax expense (a) + (b)	109.97	62.36

#### B Income tax recognised in other comprehensive income

	As at March 31, 2021			As at March 31, 2020		
Particulars	Amount	Tax (expense) / benefit	Net of tax	Amount	Tax (expense) / benefit	
Fair value gain / (loss) on equity instruments	17.92	(3.04)	14.88	(28.04)	5.87	(22.17)
Re-measurement gain/ (loss) on defined benefit plans	0.44	(0.04)	0.40	(1.23)	-	(1.23)
Total	18.36	(3.08)	15.28	(29.27)	5.87	(23.40)

### C Reconciliation of effective tax rate

Particulars	Year ended March 31, 2021		Year ended March 31, 2020	
	%	Amount	%	Amount
Profit before tax		438.11		376.40
Tax using the Company's domestic tax rate	25.17%	110.26	25.17%	94.73
Effect of:				
<ul> <li>CSR expenditure disallowance, net of deduction under section 80G of the Income Act, 1961</li> </ul>	0.63%	2.75	0.16%	0.59
- Income exempt from tax	(0.07%)	(0.30)	(0.21%)	(0.81)
<ul> <li>Impact arising on adoption of lower income-tax rates (refer note F below)</li> </ul>	-	-	(10.03%)	(37.74)
- Others	(0.63%)	(2.74)	1.48%	5.59
Effective tax rate / tax expense	25.10%	109.97	16.57%	62.36

# NOTES TO STANDALONE FINANCIAL STATEMENTS FOR THE YEAR ENDED MARCH 31, 2021 (Contd.)

(All amounts are in crores of Indian Rupees, except share data and as stated)

# 18 Income Tax (Contd.)

# D Recognised deferred tax assets and liabilities

Deferred tax assets and liabilities are attributable to the following

	Deferr ass		Deferr liabil	ed tax lities		erred tax liabilities
Particulars Particulars	As at March 31, 2021	As at March 31, 2020	As at March 31, 2021	As at March 31, 2020	As at March 31, 2021	As at March 31, 2020
Property, plant and equipment, intangible assets and investment property	-	-	114.57	110.57	114.57	110.57
Investments measured at fair value through OCI	-	-	6.33	3.29	6.33	3.29
Provision for employee benefits	(1.61)	(1.73)	-	-	(1.61)	(1.73)
Loss allowance on trade receivables	(1.18)	(1.18)	-	-	(1.18)	(1.18)
Others	(3.09)	(4.35)	-	-	(3.09)	(4.35)
	(5.88)	(7.26)	120.90	113.86	115.02	106.60

# Movement in temporary differences for the year ended March 31, 2021

Particulars	Balance as at April 1, 2020	Recognised in profit and loss during 2020-21	Recognised in OCI during 2020-21	Other adjust- ments	Balance as at March 31, 2021
Property, plant and equipment, intangible assets and investment property	110.57	4.00	-	-	114.57
Investments measured at fair value through OCI	3.29	-	3.04	-	6.33
Provision for employee benefits	(1.73)	0.08	0.04	-	(1.61)
Loss allowance on trade receivables	(1.18)	-	-	-	(1.18)
Others	(4.35)	1.25	-	0.01	(3.09)
	106.60	5.33	3.08	0.01	115.02

## 18 Income Tax (Contd.)

# Movement in temporary differences for the year ended March 31, 2020

Particulars	Balance as at April 1, 2019	Recognised in profit and loss during 2019-20	Recognised in OCI during 2019-20	Other adjust- ments	Balance as at March 31, 2020
Property, plant and equipment, intangible assets and investment property	140.18	(29.61)	-	-	110.57
Investments measured at fair value through OCI	9.16	-	(5.87)	-	3.29
Amortisation of borrowings under effective interest rate method	(0.02)	0.02	-	-	-
Provision for employee benefits	(3.27)	1.54	-	-	(1.73)
Loss allowance on trade receivables	(0.69)	(0.49)	-	-	(1.18)
Others	(1.29)	(3.06)	-	-	(4.35)
	144.07	(31.60)	(5.87)	-	106.60

# E Unrecognised deferred tax assets

Deferred tax assets have not been recognised in respect of the following items, because it is not probable that future long term capital gain will be available against which the Company can use the benefits therefrom:

As at Mar	ch 31, 2021	As at March 31, 2020	
Gross amount	Unrecog- nised tax effect	Gross amount	Unrecog- nised tax effect
6.10	1.54	5.76	1.45

F Pursuant to the Taxation Laws (Amendment) Ordinance, 2019 notified on September 20, 2019, which is effective from April 1, 2019, domestic companies have an option to apply a lower income tax rate with effect from April 1, 2019, subject to certain conditions specified therein. The Company has exercised such option during FY 2019-20 and it has recognised provision for income tax for the year and had also remeasured its deferred tax liability for the year ended March 31, 2020, based on the lower income tax rate.

# 19 Other tax liabilities, net

Provision for taxation, net of advance income tax

As at March	As at March 31, 2021		31, 2020
Non-current	Current	Non-current Curre	
7.84	26.19	7.88	-
7.84	26.19	7.88	-

Long term capital loss #

<sup>\*</sup> The long term capital loss expires in Assessment Year 2028-29.

# NOTES TO STANDALONE FINANCIAL STATEMENTS FOR THE YEAR ENDED MARCH 31, 2021 (Contd.)

(All amounts are in crores of Indian Rupees, except share data and as stated)

	As at March 31, 2021	As at March 31, 2020
20 Trade payables		
Total outstanding dues of micro enterprises and small enterprises (refer note below)	35.94	18.15
Total outstanding dues of creditors other than micro enterprises and small enterprises	417.60	277.64
Total	453.54	295.79
Of the above, trade payable to related parties (refer note 36)  Disclosure required under Section 22 of Micro, Small and Medium Enterprise  Development ('MSMED') Act, 2006	3.40	2.34
<ul> <li>i. the principal amount and the interest due thereon remaining unpaid to any supplier at the end of each accounting year;</li> </ul>	35.94	18.15
<ul> <li>the amount of interest paid by the buyer in terms of section 16 of the Micro, Small and Medium Enterprises Development Act, 2006 (27 of 2006), along with the amount of the payment made to the supplier beyond the appointed day during each accounting year;</li> </ul>	-	-
iii. the amount of interest due and payable for the period of delay in making payment (which has been paid but beyond the appointed day during the year) but without adding the interest specified under the Micro, Small and Medium Enterprises Development Act, 2006;	-	-
iv. the amount of interest accrued and remaining unpaid at the end of each accounting year and	-	-
v. The amount of further interest remaining due and payable even in the succeeding years, until such date when the interest dues above are actually paid to the small enterprise, for the purpose of disallowance of a deductible expenditure under section 23 of the Micro, Small and Medium Enterprises Development Act, 2006.	-	-
20.0.0p0	35.94	18.15

The above disclosures have been provided based on the information available with the Company in respect of the registration status of its vendors/suppliers.

All Trade Payables are 'current'. The Company's exposure to currency and liquidity risks related to trade payables is disclosed in note 34.

	As at March 31, 2021	As at March 31, 2020
21 Other financial liabilities	,	<u> </u>
a. Financial liabilities at fair value through profit or loss		
Derivative liabilities *	-	6.21
Premium on financial guarantee	1.94	2.21
b. Financial liabilities at amortised cost		
Current maturities of term loans from banks (refer note 15)	36.56	-
Interest accrued but not due on borrowings	0.86	1.92
Liability towards supplier bills discounted	11.27	9.42
Unclaimed dividend (refer note 13)	4.04	4.45
Employee benefits payable	29.28	27.42
Other payables (Includes managerial commission of ₹ Nil (March 31, 2020: ₹ 5.62) (also refer note 36))	6.61	12.23
	90.56	63.86

<sup>\*</sup> This represents fair value of forward contracts entered with banks for the purpose of hedging receivable balances from export customers.

The Company's exposure to currency risk and liquidity risk related to other financial liability are disclosed in note 34.

	As at March 31, 2021	
22 Other current liabilities		
Advance from customers	2.87	2.17
Statutory dues	3.40	4.10
	6.27	6.27

	Year ended March 31, 2021	Year ended March 31, 2020
23 Revenue from operations		
a) Revenue from sale of products	2,976.61	3,018.13
b) Rendering of services	0.28	0.37
c) Other operating revenues (refer note (i) below)	88.14	106.07
	3,065.03	3,124.57
N. J.		
Note:		
(i) Other operating revenues	E4.45	F4.00
(i) Scrap sales	54.45	54.66
(ii) Export incentives	22.46	40.27
(iii) Others	11.23	11.14
(ii) Discovery agation of voyanus from contracts with systemate	88.14	106.07
(ii) Disaggregation of revenue from contracts with customers		
In the following disclosure, revenue from contract with customers have been disaggregated based on type of revenue and customers		
a) Revenue from sale of products		
(i) Domestic (including retail sales)	1,966.90	1,900.97
(ii) Exports	1,009.71	1,117.16
	2,976.61	3,018.13
b) Rendering of services	0.28	0.37
c) Scrap sales	54.45	54.66
d) Total revenue from contracts with customers (a+b+c)	3,031.34	3,073.16
e) Other operating revenues		
- Export incentives	22.46	40.27
- Others	11.23	11.14
Total other operating revenue (e)	33.69	51.41
Total revenue from operations (d + e)	3,065.03	3,124.57
(iii)Contract assets  The following disclosure provides information about receivables, contract assets and liabilities from contracts with customers		
Receivables which are included in trade receivables (refer note 12)	715.06	539.64
Advance from customer (refer note 22)	2.87	2.17

	Year ended March 31, 2021	Year ended March 31, 2020
24 Other income	· · · · · · · · · · · · · · · · · · ·	·
Interest income		
- on bank deposit	1.78	0.35
- on others	4.32	2.70
Net foreign exchange gain	3.94	8.63
Dividend income from		
- subsidiary companies	0.79	2.58
- other companies	0.41	0.64
Profit on sale of assets, net	0.03	-
Gain on sale of investments in mutual funds	0.97	0.81
Other non-operating income	4.33	4.73
	16.57	20.44
25 Cost of materials consumed		
Opening stock of raw materials and components	143.59	161.38
Add: Purchases made during the year	1,311.05	1,227.00
Less: Closing stock of raw materials and components	186.94	143.59
	1,267.70	1,244.79
26 Changes in inventories of finished goods and work-in-progress		
A) Opening stock:		
Work-in-progress	115.02	118.67
	179.21	225.44
Finished goods		344.11
D) Olasian stadu	294.23	344.11
B) Closing stock:	400.44	445.00
Work-in-progress	129.41	115.02
Finished goods	188.73	179.21
	318.14	294.23
Total (A- B)	(23.91)	49.88
27 Employee benefits expense		
Salaries and wages	236.82	265.82
Expenses relating to post-employment benefit plans (refer note 17)	4.10	4.21
Contribution to provident and other funds (refer note below)	11.35	11.25
,	19.17	21.19
Staff welfare expenses		
Note: The Company makes contributions, determined as a specified percentage of employee salaries, in respect of qualifying employees towards post employee benefit and employee provident fund, which is partly defined benefit obligation and partly defined contribution plan. The same is charged to statement of profit and loss as and when it is accrued. The amount recognised as expense towards such provident fund contribution aggregated to ₹ 10.20 (March 31, 2020 ₹ 10.27).	271.44	302.47

	Vasuandad	V
	Year ended March 31, 2021	Year ended March 31, 2020
28 Finance costs	111011011, 2021	1011011011, 2020
Interest expense		
- on financial liabilities measured at amortised cost	20.61	26.10
	20.61	36.18
- on lease liabilities (refer note 38)	1.34	1.57
Exchange differences regarded as an adjustment to borrowing costs	(6.81)	10.89
Less: Borrowing costs capitalised (also refer note below)	(0.98)	(4.78)
Note: The capitalisation rate used to determine the amount of borrowing costs to be capitalised is weighted average interest rate applicable to the company's borrowing, being 2.07% per annum (March 31, 2020: 6.11% per annum).		43.86
29 Depreciation and amortisation expense		
Depreciation on property, plant and equipment (refer note 5(a))	140.69	130.32
Depreciation on investment property (refer note 5(c))	0.02	0.03
Amortisation of right of use assets (refer note 5(d) and note 38)	5.14	5.43
Amortisation of intangible assets (refer note 5(e))	0.73	0.73
	146.58	136.51
30 Other expenses		
Consumption of stores, tools and spares	300.55	304.88
Power and fuel	138.78	141.66
Repairs and maintenance		
- buildings	25.57	23.60
- plant and equipment	40.29	38.33
- other assets	6.43	8.64
Sub-contract expenses	286.88	279.71
Auditor's remuneration (refer note below)	1.17	0.91
Expenditure on corporate social responsibility (refer note 33)	10.92	10.72
Freight and cartage outward	85.38	74.15
Loss on sale of property, plant and equipment, net	-	0.57
Loss allowance on trade receivables Miscellaneous expenses	-	4.67
(Under this head there are no expenditure which is in excess of 1% of revenue from operations)	71.55	91.96
	967.52	979.80
Note:		
Auditor's remuneration		
As auditor	0.82	0.72
Taxation matters	0.13	0.03
Other services	0.18	0.08
Reimbursement of expenses	0.04	0.08
	1.17	0.91

# NOTES TO STANDALONE FINANCIAL STATEMENTS FOR THE YEAR ENDED MARCH 31, 2021 (Contd.) (All amounts are in crores of Indian Rupees, except share data and as stated)

	Year ended	Year ended
	March 31, 2021	March 31, 2020
31 Earnings per share (EPS)		
Net profit attributable to equity shareholders (A)	328.14	314.04
Weighted average number of equity shares outstanding as at reporting date (B)	21,01,28,370	21,01,28,370
Basic earnings per equity share (in ₹) (A/B)	15.62	14.95

# Diluted earnings per share

The Company does not have any potential equity shares. Accordingly, basic and diluted EPS are the same.

	Year ended	Year ended
	March 31, 2021	March 31, 2020
32 Details of research and development expenditure		
The nature wise research and development expenditure incurred by the Company is as follows:-		
i) Capital expenditure	0.12	3.73
ii) Revenue expenditure		
a) Cost of materials consumed	0.49	1.01
b) Salaries and wages	7.40	8.36
c) Staff welfare expenses	-	0.63
d) Consumption of stores, tools and spares	2.92	3.61
e) Repairs and maintenance		
– building*	0.00	0.01
<ul><li>plant and equipment</li></ul>	0.11	0.25
- others	0.06	0.01
f) Sub-contract expenses	0.08	-
g) Freight and cartage outward*	0.00	0.00
h) Miscellaneous expenses	0.83	0.29
	11.89	14.17
Total research and development expenditures [(i) + (ii)]	12.01	17.90
* Amount less than ₹ 0.01	.2.01	17.00
Note: The research and development expenditure are incurred towards projects approved by DSIR (Department of Scientific and Industrial Research)		
33 Expenditure on corporate social responsibility (CSR)		
a) Amount required to be spent by the Company during the year	10.92	10.71
b) Amount spent during the year (in cash):		
(i) Construction / acquisition of asset  (A)	-	-
(ii) On purposes other than (i) above		
a) Education	4.30	4.25
b) Healthcare	6.00	5.06
<ul> <li>c) Protection of national heritage, art and culture including restoration of buildings and sites of historical importance and works of art</li> </ul>	0.62	1.41
WORKS OF AFT	10.92	10.72
(A)+(B)	10.92	10.72

# 34 Financial instruments - Fair values and risk management

# A Accounting classification and fair values

The following table shows the carrying amounts and fair values of financial assets and financial liabilities, including their levels in the fair value hierarchy

			March 31, 2021		31, 2021		March 31, 2020		
Particulars	Note	FVTPL	FVOCI	Amortised cost	Total	FVTPL	FVOCI	Amortised cost	Total
Financial assets									
Investments (excluding investments in subsidiaries)	6	15.50	44.94		60.44	8.15	27.02	-	35.17
Loans	7	-	-	13.89	13.89	-	-	13.49	13.49
Security deposits	8	-	-	30.82	30.82	-	-	32.19	32.19
Derivative assets	8	0.09	-	-	0.09	-	-	-	-
Advances recoverable	8	-	-	2.33	2.33	-	-	3.67	3.67
Interest receivable	8	-	-	1.09	1.09	-	-	0.77	0.77
Trade receivables	12	-	-	715.06	715.06	-	-	539.64	539.64
Cash and cash equivalents	13	-	-	12.85	12.85	-	-	11.96	11.96
Bank balance other than cash and cash equivalents	13	-	-	4.04	4.04	-	-	4.45	4.45
Total financial assets		15.59	44.94	780.08	840.61	8.15	27.02	606.17	641.34
Financial liabilities									
Borrowings	15	-	-	456.03	456.03	-	-	692.75	692.75
Lease liabilities	16	-	-	9.65	9.65	-	-	13.41	13.41
Trade payables	20	-	-	453.54	453.54	-	-	295.79	295.79
Derivative liabilities	21	-	-	-	-	6.21	-	-	6.21
Premium on financial guarantee	21	1.94	-	-	1.94	2.21	-	-	2.21
Interest accrued but not due on borrowings	21	-	-	0.86	0.86	-	-	1.92	1.92
Liability towards supplier bills discounted	21	-	-	11.27	11.27	-	-	9.42	9.42
Unclaimed dividend	21	-	-	4.04	4.04	-	-	4.45	4.45
Employee benefits payable	21	-	-	29.28	29.28	-	-	27.42	27.42
Other payables	21	-	-	6.61	6.61	-	-	12.23	12.23
Total financial liabilities		1.94	-	971.28	973.22	8.42	-	1,057.39	1,065.81

# Fair value measurement hierarchy

The company uses the following hierarchy for determining and disclosing the fair value of financial instruments by valuation technique:

- Level 1: quoted (unadjusted) prices in active markets for identical assets or liabilities
- Level 2: other techniques for which all inputs which have a significant effect on the recorded fair value are observable, either directly or indirectly
- Level 3: techniques which use inputs that have a significant effect on the recorded fair value that are not based on observable market data

# NOTES TO STANDALONE FINANCIAL STATEMENTS FOR THE YEAR ENDED MARCH 31, 2021 (Contd.) (All amounts are in crores of Indian Rupees, except share data and as stated)

# 34 Financial instruments - Fair values and risk management (Contd.)

# B Accounting classification and fair values (Contd.)

This section explains the judgements and estimates made in determining the fair values of the financial instruments that are (a) recognised and measured at fair value and (b) measured at amortised cost and for which fair values are disclosed in the standalone financial statements. To provide an indication about the reliability of the inputs used in determining fair value, the Company has classified its financial instruments into the three levels prescribed under the accounting standard.

			March 31, 2021			March 31, 2020			
Particulars	Note	Carrying	I	Fair Value	!	Carrying		Fair Value	
		amount	Level 1	Level 2	Level 3	amount	Level 1	Level 2	Level 3
Financial assets									
Investments (excluding investments in subsidiaries)	6	60.44	19.19	-	41.25	35.17	12.51	-	22.66
Loans #	7	13.89	-	-	-	13.49	-	-	-
Security deposits #	8	30.82	-	-	-	32.19	-	-	-
Derivative assets	8	0.09	-	0.09	-	-	-	-	-
Advances recoverable #	8	2.33	-	-	-	3.67	-	-	-
Interest receivable #	8	1.09	-	-	-	0.77	-	-	-
Trade receivables #	12	715.06	-	-	-	539.64	-	-	-
Cash and cash equivalents #	13	12.85	-	-	-	11.96	-	-	-
Bank balance other than cash and cash equivalents #	13	4.04	-	-	-	4.45	-	-	-
Total financial assets		840.61	19.19	0.09	41.25	641.34	12.51	-	22.66
Financial liabilities									
Borrowings #	15	456.03	-	-	-	692.75	-	-	-
Lease liabilities #	16	9.65	-	-	-	13.41	-	-	-
Trade payables #	20	453.54	-	-	-	295.79	-	-	-
Derivative liabilities	21	-	-	-	-	6.21	-	6.21	-
Premium on financial guarantee	21	1.94	-	1.94	-	2.21	-	2.21	-
Interest accrued but not due on borrowings #	21	0.86	-	-	-	1.92	-	-	-
Liability towards supplier bills discounted #	21	11.27	-	-	-	9.42	-	-	-
Unclaimed dividend #	21	4.04	-	-	-	4.45	-	-	-
Employee benefits payable #	21	29.28	-	-		27.42	-	-	-
Other payables #	21	6.61	-	-	-	12.23	-	-	-
Total financial liabilities		973.22	-	1.94	-	1,065.81	-	8.42	-

<sup>#</sup> For those financial assets and liabilities, which are not carried at its fair value, disclosure of fair value is not required as the carrying amounts approximates the fair values.

# NOTES TO STANDALONE FINANCIAL STATEMENTS FOR THE YEAR ENDED MARCH 31, 2021 (Contd.)

(All amounts are in crores of Indian Rupees, except share data and as stated)

# 34 Financial instruments - Fair values and risk management (Contd.)

## Measurement of fair values

The following table shows the valuation techniques used in measuring Level 2 and Level 3 fair values for financial instruments measured at fair value in balance sheet including the related valuation techniques used:

Туре	Valuation technique used	Significant unobservable inputs	Inter-relationship between significant unobservable inputs and fair value measurement
Investments	Market comparison technique: The valuation model is based on market multiple derived from quoted prices of companies comparable to the investee and the expected EBITDA of the investee. The estimate is adjusted for the effect of nonmarketability of the equity securities.	- EBITDA margin - Adjusted market multiple - Adjustment for non-marketability of equity securities	The estimated fair value would increase / (decrease) if: - EBITDA margin were higher / (lower) - Adjusted market multiple were higher / (lower) - Adjustment for non-marketability of equity securities were lower / (higher)

# C Financial risk management

The Company has exposure to the following risks arising from financial instruments:

- Market risk
- Credit risk
- Liquidity risk

# Financial risk management framework

The Company's board of directors has overall responsibility for the establishment and oversight of the Company's risk management framework. The board of directors along with the top management are responsible for developing and monitoring the Company's risk management policies. The Company's senior management advises on financial risks and the appropriate financial risk governance framework for the Company.

The Company's risk management policies established to identify and analyse the risks faced by the Company, to set appropriate risk limits and controls and to monitor risks and adherence to limits. Risk management systems are reviewed regularly to reflect changes in market conditions and the Company's activities. The Company, through establishment of standards and procedures, aims to maintain a disciplined and constructive control environment in which all employees understand their roles and obligations.

The Company's audit committee oversees how management monitors compliance with the Company's risk management policies and procedures, and reviews the adequacy of the risk management framework in relation to the risks faced by the Company. The audit committee is assisted in its oversight role by internal audit. Internal audit undertakes both regular and ad hoc reviews of risk management controls and procedures, the results of which are reported to the audit committee.

The Company's principal financial liabilities, other than derivatives, comprise borrowings, trade and other payables, and financial guarantee contracts. The main purpose of these financial liabilities is to finance the Company's operations and to provide guarantees to support the operations of its group companies. The Company's principal financial assets include loans, trade and other receivables, investments and cash and cash equivalents that derive directly from its operations.

The Company is exposed to market risk, credit risk and liquidity risk. The Company's overall risk management focuses on the unpredictability of financial markets and seeks to minimise potential adverse effects on the financial performance of the company. The Company uses derivative financial instruments, such as foreign exchange forward contracts that are entered to hedge foreign currency risk exposure. Derivatives are used exclusively for hedging purposes and not as trading or speculative instruments.

# NOTES TO STANDALONE FINANCIAL STATEMENTS FOR THE YEAR ENDED MARCH 31, 2021 (Contd.)

(All amounts are in crores of Indian Rupees, except share data and as stated)

# 34 Financial instruments - Fair values and risk management (Contd.)

# Financial risk management (Contd.)

The sources of risks which the company is exposed to and their management is given below:

## a) Market risk

Market risk is the risk of loss of future earnings, fair values or future cash flows that may result from a change in the price of a financial instrument. The value of a financial instrument may change as a result of changes in the interest rates, foreign currency exchange rates, commodity prices, equity prices and other market changes that affect market risk sensitive instruments. Market risk is attributable to all market risk sensitive financial instruments including investments and deposits, foreign currency receivables, payables and borrowings. The Company is exposed to market risk through its use of financial instruments and specifically to currency risk, interest rate risk and certain other price risks, which arise from both its operating and investing activities.

# i) Foreign currency risk

Foreign currency risk is the risk that the fair value or future cash flows of an exposure will fluctuate because of changes in foreign exchange rates. The Company's exposure to the risk of changes in foreign exchange rates relates primarily to the foreign currency borrowings, import of raw materials and spare parts, capital expenditure, export sales and the Company's net investments in foreign subsidiaries.

Currency risk (foreign exchange risk) arises on financial instruments that are denominated in a foreign currency, i.e. in a currency other than the functional currency in which they are measured. For the purpose of Ind AS, currency risk does not arise from financial instruments that are non-monetary items or from financial instruments denominated in the functional currency.

The Company manages its foreign currency risk by hedging transactions through forward contracts, for the repayment of short and long term borrowings and payables arising out of procurement of raw materials and other components. When a derivative is entered into for the purpose of being a hedge, the Company negotiates the terms of those derivatives to match the terms of the hedged exposure.

Where the amounts to be paid and received in a specific currency are expected to largely offset one another, no further hedging activity is undertaken.

Foreign currency denominated financial assets and liabilities which expose the Company to currency risk are disclosed below. The amounts shown are those reported translated at the closing rate. Unhedged foreign currency risk exposure at the end of the reporting period has been expressed *in Rupees*.

		Short-term exposure			I	Long-term	exposure	
	USD	GBP	EUR and others	Total	USD	GBP	EUR and others	Total
March 31, 2021								
Trade receivables	269.14	16.54	46.90	332.58	-	-	-	-
Cash and cash equivalents	0.31	-	-	0.31	-	-	-	-
Investments	-	-	-	-	2.36	238.70	-	241.06
Trade payables	(18.91)	(1.49)	(14.80)	(35.20)	-	-	-	-
Borrowings	(36.56)	-	-	(36.56)	(182.80)	-	-	(182.80)
Others	(0.60)	0.40	(0.64)	(0.84)	0.07	6.30	-	6.37
	213.38	15.45	31.46	260.29	(180.37)	245.00	-	64.63
March 31, 2020								
Trade receivables	255.13	5.44	29.43	290.00	-	-	-	-
Cash and cash equivalents	0.12	-	-	0.12	-	-	-	-
Investments	-	-	-	-	1.92	238.70		240.62
Trade payables	(10.57)	(1.88)	(14.85)	(27.30)	-	-	-	-
Borrowings	-	-	-	-	(226.17)	-	-	(226.17)
Others	(1.33)	-	(2.51)	(3.84)	0.08	6.06	-	6.14
	243.35	3.56	12.07	258.98	(224.17)	244.76	-	20.59

# NOTES TO STANDALONE FINANCIAL STATEMENTS FOR THE YEAR ENDED MARCH 31, 2021 (Contd.)

(All amounts are in crores of Indian Rupees, except share data and as stated)

# 34 Financial instruments - Fair values and risk management (Contd.)

# Foreign currency sensitivity

The following table illustrates the sensitivity of profit and equity with respect to the Company's financial assets and financial liabilities and in relation to the fluctuation in the respective currencies 'all other things being equal'.

If the Indian Rupee had strengthened/ weakened against the respective currency by 5% during the year ended March 31, 2021 (March 31, 2020: 5%), then this would have had the following impact on profit before tax and equity:

The sensitivity analysis is based on the Company's foreign currency financial instruments held at each reporting date.

	Strengt	nening	weakening		
	Year ended	Year ended	Year ended	Year ended	
	March 31, 2021	March 31, 2020	March 31, 2021	March 31, 2020	
Increase / (decrease) in profit and equity					
USD	(1.65)	(0.96)	1.65	0.96	
GBP	(13.02)	(12.42)	13.02	12.42	
EUR and others	(1.57)	(0.60)	1.57	0.60	
	(16.24)	(13.98)	16.24	13.98	

#### **Derivative instruments**

The Company holds derivative financial instruments such as foreign currency forward to mitigate the risk of changes in exchange rates on foreign currency exposure arising from receipt of collections from export customers. The counterparties of these contracts are generally banks. These derivative financial instruments are determined using quoted forward exchange rates at the reporting dates based on information obtained from respective bankers.

	Year ended March 31, 2021	Year ended March 31, 2020			
	Less than 180 days More than 180 days	Less than 180 days More than 180 days			
Forward exchange contracts maturing					
Net exposure	103.10	154.43 -			
Average ₹/ USD forward contract rate	73.65	73.54 -			

# ii) Interest rate risk

Interest rate risk is the risk that the fair value or future cash flows of a financial instrument will fluctuate because of changes in market interest rates. The Company's exposure to the risk of changes in market interest rates relates primarily to the Company's debt obligations with floating interest rates.

The Company constantly monitors the credit markets and rebalances its financing strategies to achieve an optimal maturity profile and financing cost. The Company manages its interest rate risk by having a balanced portfolio of fixed and variable rate borrowings. The Company has approximately 4% (March 31, 2020: 29%) of its borrowings at a fixed rate of interest.

## Interest rate exposure

Particulars	Floating rate borrowings	Fixed rate borrowings	Total borrowings
Rupee loans	216.67	20.00	236.67
USD loans	219.36	-	219.36
As at March 31, 2021	436.03	20.00	456.03
Rupee loans	266.22	200.36	466.58
USD loans	226.17	-	226.17
As at March 31, 2020	492.39	200.36	692.75

# NOTES TO STANDALONE FINANCIAL STATEMENTS FOR THE YEAR ENDED MARCH 31, 2021 (Contd.)

(All amounts are in crores of Indian Rupees, except share data and as stated)

# 34 Financial instruments - Fair values and risk management (Contd.)

# Interest rate sensitivity

The following table illustrates the sensitivity of profit and equity to a reasonably possible change in interest rates of +/- 1% for the year ended March 31, 2021 and March 31, 2020. These changes are considered to be reasonably possible based on observation of current market conditions. The calculations are based on a change in the average market interest rate for each period, and the financial instruments held at each reporting date that are sensitive to changes in interest rates. All other variables are held constant.

		As at	As at
		March 31, 2021	March 31, 2020
Increase	+1%	(4.36)	(4.92)
Decrease	-1%	4.36	4.92

The Company does not expect any change in interest rates on fixed rate borrowings and accordingly have not presented any sensitivities on such borrowings. The Company also does not expect any significant impact of changes in the market interest rates on account of COVID-19.

# **Equity price risk**

The Company has invested in listed and unlisted equity instruments. All investments in equity portfolio are reviewed and approved by the Board of Directors.

At the reporting date, the exposure to listed equity securities at fair value was ₹ 19.19 (March 31, 2020: ₹ 12.51)

# b) Credit risk

Credit risk is the risk that a counterparty will not meet its obligations under a financial instrument or customer contract, leading to a financial loss. The Company is exposed to credit risk from its operating activities (primarily trade receivables) and from its financing activities, including, foreign exchange transactions and other financial instruments.

Credit risk is managed through credit approvals, establishing credit limits and continuously monitoring the credit worthiness of customers to which the Company grants credit terms in the normal course of business. The Company establishes an allowance for doubtful debts and impairment that represents its estimate of incurred losses in respect of the Company's trade receivables, certain loans and advances and other financial assets. The Company enters into long term contracts with its customers whereby it mitigates the risk exposure on high risk customers. Further, none of the customers contributes to more than 10% of the Company's total revenues as continuous efforts are made in expanding its customer base. Outstanding customer receivables are regularly monitored and reviewed by the Audit committee periodically.

The carrying amount of financial assets represents the maximum credit exposure.

		Carrying Amount		
Particulars	Reference	As at March 31, 2021	As at March 31, 2020	
Trade receivables	(i)	715.06	539.64	
Investments	(ii)	60.44	35.17	
Loans	(iii)	13.89	13.49	
Cash and cash equivalents	(iv)	12.85	11.96	
Bank balances other than cash and cash equivalents	(iv)	4.04	4.45	
Security deposits	(v)	30.82	32.19	
Derivative assets	(v)	0.09	-	
Advances recoverable	(v)	2.33	3.67	
Interest receivable	(v)	1.09	0.77	
Total		840.61	641.34	

# 34 Financial instruments - Fair values and risk management (Contd.)

# (i) Trade receivables

The Company's exposure to credit risk is influenced mainly by the individual characteristics of each customer. However, management also considers the factors that may influence the credit risk of its customer base, including the default risk associated with the industry and country in which customers operate. In monitoring customer credit risk, customers are grouped according to their credit characteristics, including end-user customers, their geographic location, industry, trading history with the Company and existence of previous financial difficulties. With respect to other financial assets, the Company does not expect any credit risk against such assets except as already assessed. The Company is monitoring the economic environment in the country and is taking actions to limit its exposure to customers with customers experiencing particular economic volatility.

Exposures to customers outstanding at the end of each reporting period are reviewed by the Company to determine incurred and expected credit losses. Historical trends of impairment of trade receivables do not reflect any significant credit losses. The Company has adopted a practical measure of computing the expected credit loss allowance for trade receivable and other financial assets, which comprise large number of small balances, based on a provision matrix. The provision matrix takes into account historical credit loss experience and adjusted for forward-looking information including consideration for increased likelihood of credit risk. Further, the Company also makes an allowance for doubtful debts on a case to case basis.

The maximum exposure to credit risk for trade and other receivables are as follows:

	As at March 31, 2021	As at March 31, 2020
Not more than 180 days	719.56	539.79
More than 180 days	0.17	4.52
Sub-total	719.73	544.31
Less: Loss allowance in accordance with expected credit loss model	(4.67)	(4.67)
Total	715.06	539.64

# (ii) Investments

Investments of surplus funds are made only with approval of Board of Directors. Investments primarily include investments in equity instruments of various listed entities, power generation companies, compulsorily convertible preference shares and other trade investments. The Company does not expect significant credit risks arising from these investments after considering impact of COVID-19 pandemic.

# (iii) Loans

The balance is primarily constituted by loans given to related parties and to its employees. The Company does not expect any loss from non-performance by these counter-parties.

	As at	As at
	March 31, 2021	March 31, 2020
Loans to related parties	12.12	11.66
Loans to employees	1.77	1.83
Net carrying amount	13.89	13.49

# (iv) Cash and cash equivalents and Bank balances other than cash and cash equivalents

The Company has its cash and bank balances deposited with credit worthy banks as at the reporting date. The Company does not expect any loss from non-performance by these counter-parties.

# (v) Others

Other financial assets comprising of security deposits, derivative assets, interest receivable and advance recoverable primarily consists of deposits with TNEB for obtaining Electricity connections, rental deposits given for lease of premises. The Company does not expect any loss from non-performance by these counter-parties.

# NOTES TO STANDALONE FINANCIAL STATEMENTS FOR THE YEAR ENDED MARCH 31, 2021 (Contd.)

(All amounts are in crores of Indian Rupees, except share data and as stated)

# 34 Financial instruments - Fair values and risk management (Contd.)

# c) Liquidity risk

Liquidity risk is defined as the risk that the Company will not be able to settle or meet its obligations on time or at reasonable price. Prudent liquidity risk management implies maintaining sufficient cash and marketable securities and the availability of funding through an adequate amount of credit facilities to meet obligations when due. The Company's treasury team is responsible for liquidity, funding as well as settlement management. In addition, processes and policies related to such risks are overseen by senior management. Management monitors the Company's liquidity position through rolling forecasts on the basis of expected cash flows.

The Company's objective is to maintain a current ratio with an optimal mix of short term loans and long term loans. The Company assessed the concentration of risk with respect to refinancing its debt and concluded it to be low. The Company has access to a sufficient variety of sources of funding and debt maturing within 12 months and the management is confident that it can roll over its debt with existing lenders. The Board of Directors periodically reviews the Company's business requirements vis-a-vis the source of funding.

The table below provides details regarding the remaining contractual maturities of financial liabilities at the reporting date based on contractual undiscounted payments:

As at March 31, 2021	Carrying amount	Less than 180 days	More than 180 days
Borrowings*	456.03	273.23	182.80
Lease liabilities	9.65	2.75	6.90
Premium on financial guarantee	1.94	0.44	1.50
Interest accrued but not due on borrowings	0.86	0.86	-
Trade payables	453.54	453.54	-
Liability towards supplier bills discounted	11.27	11.27	-
Unclaimed dividend	4.04	4.04	-
Employee benefits payable	29.28	13.44	15.84
Other payables	6.61	-	6.61
Total	973.22	759.57	213.65
As at March 31, 2020			
Borrowings*	692.75	426.58	266.17
Derivative liabilities	6.21	6.21	-
Lease liabilities	13.41	2.27	11.14
Premium on financial guarantee	2.21	0.44	1.77
Interest accrued but not due on borrowings	1.92	1.92	-
Trade payables	295.79	295.79	-
Liability towards supplier bills discounted	9.42	9.42	-
Unclaimed dividend	4.45	4.45	-
Employee benefits payable	27.42	20.23	7.19
Other payables	12.23	5.62	6.61
Total	1,065.81	772.93	292.88
*excluding contractual interest payments			

<sup>\*</sup>excluding contractual interest payments

# D Offsetting financial assets and financial liabilities

The Company does not have any financial instruments that are offset or are subject to enforceable master netting arrangements and other similar agreements.

35 Contingencies and commitments	As at March 31, 2021	As at March 31, 2020
a) Contingent liabilities		
- Claims against the company not acknowledged as debt		
Legal claims		
- Sales tax / Entry tax - under appeal	12.81	22.55
- Excise duty / Customs duty / Service tax / GST - under appeal	3.20	5.88
- Income-tax - under appeal	3.20	1.37
- Others	1.00	1.00
	20.21	30.80
<ul> <li>(i) The Hon'ble Supreme Court in its ruling dated February 28, 2019 held that the allowances paid to employees are essentially a part of the basic wage, which are necessarily and ordinarily paid to all employees and are to be treated as wages for the purpose of '(PF)' Provident Fund contribution, with fewer exception to the same. With respect to a demand of ₹ 1.63 pertaining to the period March 2011 to December 2013 raised earlier by PF authorities, a provision has been made, however writ petition/appeal has been filed by the Company challenging the same and pending before Madras High Court/ Tribunal. Based on legal advice, considering that the PF authorities has not commenced any proceedings claiming contribution on allowances for prior or subsequent periods and considering interpretative challenges surrounding the retrospective application of the judgement and absence of reliable measurement of provisions relating to earlier periods, this matter has been disclosed as a contingent liability.</li> <li>(ii) The Company has reviewed all its pending litigations and proceedings and has adequately provided for where provisions are required and disclosed as contingent liabilities where applicable, in this standalone financial statements. The Company does not expect the outcome of these proceedings to have a</li> </ul>		
materially adverse effect on its financial positions.		
- Guarantees  Guarantees including financial guarantees issued to subsidiaries	211.76	007 75
Guarantees including financial guarantees issued to subsidiaries  - Other money for which the Company is contingently liable	211.76	237.75
On letters of credit	3.81	0.55
On partly paid shares of The Adyar Property Holding Company Limited		
(aggregating to ₹ 1,225/-)*	0.00	0.00
* Amount less than ₹ 0.01		
b) Contingent assets		
Claim of additional compensation against land acquisition	0.23	0.23
c) Capital commitments		
Estimated amount of contracts remaining to be executed on capital account and not provided for	68.17	109.39

# NOTES TO STANDALONE FINANCIAL STATEMENTS FOR THE YEAR ENDED MARCH 31, 2021 (Contd.)

(All amounts are in crores of Indian Rupees, except share data and as stated)

#### 36 Related party disclosures

#### **Related Parties:**

# (I) Where control exists:

# (A) Ultimate holding company

(1) TV Sundram Ivengar & Sons Private Limited, Madurai, India

# (B) Subsidiary companies

# Indian subsidiaries

- (1) Sundram Fasteners Investments Limited, Chennai,
- (2) TVS Upasana Limited, Chennai,
- (3) Sundram Non-Conventional Energy Systems Limited, Chennai,
- (4) TVS Next Limited, Chennai (formerly known as TVS Infotech Limited),
- (5) Sunfast TVS Limited, Chennai
- (6) TVS Engineering Limited, Chennai

# Foreign subsidiaries

- (1) Sundram International Limited, UK and
- (2) Sundram International Inc, Michigan, USA

# (C) Step down subsidiary companies

## Foreign subsidiaries

- Sundram Fasteners (Zhejiang) Limited, Zhejiang, People's Republic of China (Subsidiary of Sundram International Limited, UK);
- (2) Cramlington Precision Forge Limited, Northumberland, United Kingdom (Subsidiary of Sundram International Limited, UK); and
- (3) TVS Next Inc., Michigan, USA (formerly known as TVS Infotech Inc.) (Subsidiary of TVS Next Limited, Chennai, India)

# (D) Others

# Post employement benefit plan

- (1) Sundram Fasteners Limited Gratuity Fund
- (2) Sundram Fasteners Limited Senior Staff Superannuation Fund
- (3) Sundram Fasteners Limited Staff Provident Fund (Employees)

#### Enterprises over which KMP are able to exercise significant influence

- (1) Krishna Educational Society
- (2) Suresh Krishna HUF

# (II) Other related parties:

# (A) Key Management Personnel (KMP)

- (1) Mr Suresh Krishna
- (2) Ms Arathi Krishna
- (3) Ms Arundathi Krishna
- (4) Mr S Meenakshisundaram# and
- (5) Mr R Dilip Kumar\*

# NOTES TO STANDALONE FINANCIAL STATEMENTS FOR THE YEAR ENDED MARCH 31, 2021 (Contd.)

(All amounts are in crores of Indian Rupees, except share data and as stated)

#### 36 Related party disclosures (Contd.)

# (B) Non-executive directors

- (1) Mr S Mahalingam
- (2) Mr Heramb R Hajarnavis
- (3) Mr B Muthuraman
- (4) Mr R Srinivasan
- (5) Ms Preethi Krishna
- (6) Dr. Nirmala Lakshman

# (C) Relatives of KMP

- (1) Ms Usha Krishna
- (2) Ms Preethi Krishna and
- (3) Mr K Ramesh

# (III) Subsidiaries / joint ventures / associates of ultimate holding company:

- (1) Southern Roadways Private Limited, Madurai, India
- (2) The Associated Auto Parts Private Limited, Mumbai, India
- (3) Sundaram-Clayton Limited, Chennai, India
- (4) Madurai Trans Carrier Limited, Chennai, India
- (5) TVS Electronics Limited, Chennai, India
- (6) TVS Motor Company Limited, Chennai, India
- (7) Lucas TVS Limited, Chennai, India
- (8) TVS Training and Services Limited, Chennai, India
- (9) Lucas Indian Services Limited, Mumbai, India
- (10) India Motor Parts & Accessories Limited, Chennai, India
- (11) Delphi TVS Technologies Limited, Chennai, India
- (12) Wheels India Limited, Chennai, India
- (13) Brakes India Private Limited, Chennai, India
- (14) TVS Supply Chain Solutions Limited, Madurai, India
- (15) India Nippon Electricals Limited, Chennai, India
- (16) TVS Automobile Solutions Private Limited, Madurai, India
- (17) TVS Argomm Private Limited, Madurai, India
- (18) Sundaram Industries Private Limited, Madurai, India
- (19) Ki Mobility Solutions Private Limited, Madurai, India

<sup>#</sup> Whole Time Director w.e.f. June 11, 2020

<sup>\*</sup> Key Managerial Personnel as per Companies Act, 2013

NOTES TO STANDALONE FINANCIAL STATEMENTS FOR THE YEAR ENDED MARCH 31, 2021 (Contd.) (All amounts are in crores of Indian Rupees, except share data and as stated)

# 36 Related party disclosures (Contd.)

(IV) Transactions with related parties referred in (I), (II) and (III) above, in the ordinary course of business:

Nature of transaction	Subsidiary companies	Ultimate holding company		key	Others	Subsidiaries / joint ventures / associates of ultimate holding company
Purchases						
Goods and materials (including	0.20	-	-	-	-	6.28
reimbursement of expenses)	(1.62)	-	-	-	-	(2.14)
Shares	0.90	-	-	-	-	7.50
	(0.37)	-	-	-	-	-
Fixed assets	-	0.81	-	-	-	-
	(0.62)	-	-	-	-	-
Sales						
Goods and materials	14.36	76.40	-	-	-	139.69
	(0.85)	(71.57)	-	-	-	(160.62)
Fixed assets	-	0.30	-	-	-	-
	(0.10)	-	-	-	-	-
Services						
Rendered	0.03	-	-	-	-	-
	(0.02)	-	-	-	-	(0.12)
Received	9.00	1.78				5.42
	(8.89)	(3.81)	-	-	-	(5.78)
Finance						
Interest on inter-corporate loans	0.63	-	-	-	-	-
	(0.62)	-	-	-	-	-
Dividend received	0.79	-	-	-	-	-
	(2.58)	-	-	-	-	-
Dividend paid	-	6.93	0.02	0.01	-	6.60
	-	(38.65)	(0.10)	(0.06)	-	(36.81)
Others						
Leasing inward or outward / hire purchase arrangements	0.01	-	1.17	0.07	-	0.08
	(0.04)	-	(1.18)	(0.07)	-	(0.15)
Guarantees and collaterals furnished or availed	91.23	-	-	-	-	-
	(2.80)	-	-	-	-	-
Post employee benefit contribution		-	-	-	8.03	-
				-	(8.54)	

# NOTES TO STANDALONE FINANCIAL STATEMENTS FOR THE YEAR ENDED MARCH 31, 2021 (Contd.)

(All amounts are in crores of Indian Rupees, except share data and as stated)

# 36 Related party disclosures (Contd.)

# (IV) Transactions with related parties referred in (I), (II) and (III) above, in the ordinary course of business: (Contd.)

Nature of transaction	Subsidiary companies	Ultimate holding company	Key manage- ment personnel	Relatives of key management personnel	Others	Subsidiaries / joint ventures / associates of ultimate holding company
Donations	-	-	-	-	3.85	-
	-	-	-	-	(6.08)	-
Management contracts	-	-	4.18	0.03	-	-
	-	-	(10.51)	(0.03)	-	-
Outstanding balances						
Outstanding loan (including	12.12	-	-	-	-	-
interest), due to the Company	(11.80)	-	-	-	-	-
Due to the Company	9.97	12.28	-	-	-	32.24
	(0.56)	(2.62)	-	-	-	(22.53)
Due by the Company	0.25	0.47	-	-	-	2.68
	(0.43)	(0.99)	(5.62)	-	-	(0.92)
Guarantees given outstanding	211.76	-	-	-	-	-
	(237.75)	-	-	-	-	-

(Previous year figures are in brackets)

# (V) Terms and conditions of transactions with related parties

- Transactions with related parties are at arm's length and all the outstanding balances are unsecured. (also refer note 40).

# 37 Particulars of loans, guarantees and investments under Section 186 of the Companies Act, 2013 during the financial year ended March 31, 2021

Name of the body corporate	Nature of transaction	Amount of transaction	, , , , , , , , , , , , , , , , , , , ,
TVS Engineering Limited, Chennai	Acquisition	0.90	Investment in equity shares
Ki Mobility Solutions Private Limited, Madurai	Acquisition	7.50	Investment in compulsorily convertible preference shares
Sundaram Money Fund - Direct Growth Scheme of Sundaram Asset Management Co Limited, Chennai	Investment in mutual funds	58.50	Treasury investments
Sundaram Overnight Fund Direct Growth Scheme of Sundaram Asset Management Co Limited, Chennai	Investment in mutual funds	596.96	Treasury investments
Sundaram Ultra Short Term Fund Direct Growth Scheme of Sundaram Asset Management Co Limited, Chennai	Investment in mutual funds	26.00	Treasury investments
Cramlington Precision Forge Limited, Northumberland, United Kingdom	Guarantee	28.67	For availing term loan and working capital facility from bank
TVS Upasana Limited, Chennai	Guarantee	62.56	For availing term loan and working capital facility from bank

# NOTES TO STANDALONE FINANCIAL STATEMENTS FOR THE YEAR ENDED MARCH 31, 2021 (Contd.)

(All amounts are in crores of Indian Rupees, except share data and as stated)

#### 38 Leases

The Company has taken various premises including godowns, offices, flats, machinery and other assets under lease for which lease agreements are generally cancellable in nature and are renewable by mutual consent on agreed upon terms.

The following are the disclosures that has been made pursuant to Ind AS 116 requirements:

# (i) Right of use assets

Refer note 5 (d) for detailed break-up of right of use assets and amortisation thereon.

#### (ii) Lease liabilities

	As at March 31, 2021	As at March 31, 2020
Maturity analysis - contractual undiscounted cash flows		_
Not later than one year	6.35	5.75
Later than one year and not later than five years	4.78	10.23
More than five years	-	<u>-</u>
Total undiscounted lease liabilities	11.13	15.98
Lease liabilities		
Current	5.49	4.55
Non-current	4.16	8.86
(iii) Amounts recognised in profit or loss	Year ended March 31, 2021	Year ended March 31, 2020
Interest on lease liabilities	1.34	1.57
Amortisation of right of use assets (refer note 5(d))	5.14	5.43
Expenses relating to short-term leases	5.50	5.77
(iv) Amounts recognized in the statement of cash flows		
Total cash outflow towards lease payments (excluding short-term leases)	5.10	5.62

## 39 Segment Reporting

In accordance with Ind AS 108, segment information with respect to geographic segment has been provided in the consolidated financial statements of the Company and therefore no separate disclosures have been given in these standalone financial statements.

#### 40 Transfer Pricing

Management believes that the Company's international transactions with related parties continue to be at arm's length and that the transfer pricing legislation will not have any impact on these financial statements, particularly on amount of tax expense and that of provision for taxation.

## 41 Events after the reporting period

The Board of Directors of the Company has declared interim dividend in its meeting held on May 06, 2021 as disclosed under note 14B(b).

The notes from 1 to 41 are an integral part of these standalone financial statements

As per our report of even date attached

for B S R & Co. LLP

Chartered Accountants
Firm's registration number: 101248W/W-100022

S SETHURAMAN
Partner
Membership No.: 203491
ARATHI KRISHNA
Managing Director
(DIN: 00517456)

**S MEENAKSHISUNDARAM** 

Whole Time Director & Chief Financial Officer (DIN: 00513901)

(DIN: 00046919)

ARUNDATHI KRISHNA

SUNDRAM FASTENERS LIMITED (CIN: L35999TN1962PLC004943)

Joint Managing Director (DIN: 00270935)

**SURESH KRISHNA** 

Chairman

R DILIP KUMAR Vice President - Finance & Company Secretary (ACS Membership No.: A19802)

For and on behalf of the Board of Directors of

Place : Chennai Whole Time I Date : May 6, 2021

128

# B S R & Co. LLP Chartered Accountants

KRM Tower, 1<sup>st</sup> & 2<sup>nd</sup> Floor, No. 1, Harrington Road, Chetpet, Chennai 600 031, India

# **Independent Auditors' Report**

To the Members of Sundram Fasteners Limited

# Report on the Audit of Consolidated Ind AS financial statements Opinion

We have audited the Consolidated Ind AS financial statements of Sundram Fasteners Limited (hereinafter referred to as the "Holding Company") and its subsidiaries (Holding Company and its subsidiaries together referred to as "the Group"), which comprise the consolidated balance sheet as at March 31, 2021, and the consolidated statement of profit and loss (including other comprehensive income), consolidated statement of changes in equity and consolidated statement of cash flows for the year then ended, and notes to the Consolidated Ind AS financial statements, including a summary of significant accounting policies and other explanatory information (hereinafter referred to as "the Consolidated Ind AS financial statements").

In our opinion and to the best of our information and according to the explanations given to us, and based on the consideration of reports of other auditors on separate financial statements of such subsidiaries as were audited by the other auditors, the aforesaid Consolidated Ind AS financial statements give the information required by the Companies Act, 2013 ("Act") in the manner so required and give a true and fair view in conformity with the accounting principles generally accepted in India, of the consolidated state of affairs of the Group as at March 31, 2021, of its consolidated profit and other comprehensive income, consolidated changes in equity and consolidated cash flows for the year then ended.

#### **Basis for Opinion**

We conducted our audit in accordance with the Standards on Auditing (SAs) specified under section 143(10) of the Act. Our responsibilities under those SAs are further described in the *Auditor's Responsibilities for the Audit of the Consolidated Ind AS financial statements* section of our report. We are independent of the Group in accordance with the ethical requirements that are relevant to our audit of the Consolidated Ind AS financial statements in terms of the Code of Ethics issued by the Institute of Chartered Accountants of India and the relevant provisions of the Act, and we have fulfilled our other ethical responsibilities in accordance with these requirements. We believe that the audit evidence obtained by us along with the consideration of audit reports of the other auditors referred to in sub paragraph (a) of the "Other Matters" paragraph below, is sufficient and appropriate to provide a basis for our opinion on the Consolidated Ind AS financial statements.

# **Key Audit Matters**

Key audit matters are those matters that, in our professional judgment, were of most significance in our audit of the Consolidated Ind AS financial statements of the current period. These matters were addressed in the context of our audit of the Consolidated Ind AS financial statements as a whole, and in forming our opinion thereon, and we do not provide a separate opinion on these matters.

Description of Key Audit Matter

## Taxation and contingent liability related matters

# The key audit matter Determination of tax provisions and assessment of contingent liabilities involves judgment with respect to various tax positions on deductibility of expenditure, tax incentives/ exemptions, interpretation of laws and regulations etc. Judgment is also required in assessing the range of possible outcomes for these matters. The Group makes an assessment to determine the outcome of these matters and records an accrual or discloses this as

of these matters and records an accrual or discloses this as a contingent liability in accordance with applicable accounting standards.

Accordingly, taxation and contingent liability related matters are areas of focus in the audit.

Refer Notes 3, 18 and 35 to the consolidated Ind AS financial statements.

# How the matter was addressed in our audit

In view of the significance of the matter we applied the following key audit procedures:

- Involved our tax specialists and evaluated and challenged the underlying judgements used in respect of estimation of provisions, exposures and contingencies.
- Considered third party advice received by the Group where applicable, status of recent and current tax assessments, outcome of previous claims, judgmental positions taken in tax returns and developments in tax environment.
- Evaluated the adequacy of disclosures on tax provisions and contingent liabilities made in the consolidated Ind AS financial statements.

# Revenue recognition

# The key audit matter

The Group's revenue is derived primarily from sale of automobile spare parts and components ("goods"). Revenue from the sale of goods is recognised upon the transfer of control of the goods to the customer.

The Group and its external stakeholders focus on revenue as a key performance metric and the Group uses various shipment terms across its operating markets.

Revenue recognition has been identified as a key audit matter as there could be an incentive or external pressures to meet expectations resulting in revenue being overstated or recognized before control has been transferred.

Refer Notes 3 and 23 to the consolidated Ind AS financial statements.

#### How the matter was addressed in our audit

In view of the significance of the matter we applied the following key audit procedures in this area:

- Assessed the Group's accounting policy for revenue recognition as per applicable accounting standards.
- Tested the design, implementation and operating effectiveness of key controls relating to revenue recognition.
- Performed substantive testing of revenue transactions recorded during the year using statistical sampling by verifying the underlying documents.
- Tested samples of revenue transactions recorded closer to the year-end by verifying underlying documents, to assess the accuracy of the period in which revenue was recognized.
- · Tested manual journal entries posted to revenue.

#### Information Other than the Consolidated Ind AS financial statements and Auditors' Report Thereon

The Holding Company's management and Board of Directors are responsible for the other information. The other information comprises the information included in the Holding Company's annual report, but does not include the financial statements and our auditors' report thereon.

Our opinion on the Consolidated Ind AS financial statements does not cover the other information and we do not express any form of assurance conclusion thereon.

In connection with our audit of the Consolidated Ind AS financial statements, our responsibility is to read the other information and, in doing so, consider whether the other information is materially inconsistent with the Consolidated Ind AS financial statements or our knowledge obtained in the audit or otherwise appears to be materially misstated. If, based on the work we have performed and based on the work done/ audit report of other auditors, we conclude that there is a material misstatement of this other information, we are required to report that fact. We have nothing to report in this regard.

## Management's and Board of Directors' Responsibilities for the Consolidated Ind AS financial statements

The Holding Company's Management and Board of Directors are responsible for the preparation and presentation of these consolidated financial statements in term of the requirements of the Act that give a true and fair view of the consolidated state of affairs, consolidated profit and other comprehensive income, consolidated statement of changes in equity and consolidated cash flows of the Group in accordance with the accounting principles generally accepted in India, including the Indian Accounting Standards (Ind AS) specified under section 133 of the Act. The respective Management and Board of Directors of the companies included in the Group are responsible for maintenance of adequate accounting records in accordance with the provisions of the Act for safeguarding the assets of each company, and for preventing and detecting frauds and other irregularities; the selection and application of appropriate accounting policies; making judgments and estimates that are reasonable and prudent; and the design, implementation and maintenance of adequate internal financial controls, that were operating effectively for ensuring accuracy and completeness of the accounting records, relevant to the preparation and presentation of the Consolidated Ind AS financial statements that give a true and fair view and are free from material misstatement, whether due to fraud or error, which have been used for the purpose of preparation of the Consolidated Ind AS financial statements by the Management and Directors of the Holding Company, as aforesaid.

In preparing the Consolidated Ind AS financial statements, the respective Management and Board of Directors of the companies included in the Group are responsible for assessing the ability of each company to continue as a going concern, disclosing, as applicable, matters related to going concern and using the going concern basis of accounting unless the respective Board of Directors either intends to liquidate the company or to cease operations, or has no realistic alternative but to do so.

The respective Board of Directors of the companies included in the Group is responsible for overseeing the financial reporting process of each company.

# Auditor's Responsibilities for the Audit of the Consolidated Ind AS financial statements

Our objectives are to obtain reasonable assurance about whether the Consolidated Ind AS financial statements as a whole are free from material misstatement, whether due to fraud or error, and to issue an auditor's report that includes our opinion. Reasonable assurance is a high level of assurance, but is not a guarantee that an audit conducted in accordance with SAs will always detect a material misstatement when it exists. Misstatements can arise from fraud or error and are considered material if, individually or in the aggregate, they could reasonably be expected to influence the economic decisions of users taken on the basis of these Consolidated Ind AS financial statements.

As part of an audit in accordance with SAs, we exercise professional judgment and maintain professional skepticism throughout the audit. We also:

- Identify and assess the risks of material misstatement of the Consolidated Ind AS financial statements, whether due
  to fraud or error, design and perform audit procedures responsive to those risks, and obtain audit evidence that is
  sufficient and appropriate to provide a basis for our opinion. The risk of not detecting a material misstatement resulting
  from fraud is higher than for one resulting from error, as fraud may involve collusion, forgery, intentional omissions,
  misrepresentations, or the override of internal control.
- Obtain an understanding of internal control relevant to the audit in order to design audit procedures that are appropriate
  in the circumstances. Under section 143(3)(i) of the Act, we are also responsible for expressing our opinion on the
  internal financial controls with reference to the Consolidated Ind AS financial statements and the operating effectiveness
  of such controls based on our audit.
- Evaluate the appropriateness of accounting policies used and the reasonableness of accounting estimates and related disclosures made by the Management and Board of Directors.
- Conclude on the appropriateness of Management and Board of Directors use of the going concern basis of accounting in preparation of Consolidated Ind AS financial statements and, based on the audit evidence obtained, whether a material uncertainty exists related to events or conditions that may cast significant doubt on the appropriateness of this assumption. If we conclude that a material uncertainty exists, we are required to draw attention in our auditor's report to the related disclosures in the Consolidated Ind AS financial statements or, if such disclosures are inadequate, to modify our opinion. Our conclusions are based on the audit evidence obtained up to the date of our auditor's report. However, future events or conditions may cause the Group to cease to continue as a going concern.
- Evaluate the overall presentation, structure and content of the Consolidated Ind AS financial statements, including the disclosures, and whether the Consolidated Ind AS financial statements represent the underlying transactions and events in a manner that achieves fair presentation.
- Obtain sufficient appropriate audit evidence regarding the financial information of such entities or business activities within the Group to express an opinion on the Consolidated Ind AS financial statements. We are responsible for the direction, supervision and performance of the audit of financial information of such entities included in the Consolidated Ind AS financial statements of which we are the independent auditors. For the other entities included in the Consolidated Ind AS financial statements, which have been audited by other auditors, such other auditors remain responsible for the direction, supervision and performance of the audits carried out by them. We remain solely responsible for our audit opinion. Our responsibilities in this regard are further described in para (a) of the section titled 'Other Matters' in this audit report.

We believe that the audit evidence obtained by us along with the consideration of audit reports of the other auditors referred to in sub-paragraph (a) of the Other Matters paragraph below, is sufficient and appropriate to provide a basis for our audit opinion on the Consolidated Ind AS financial statements.

We communicate with those charged with governance of the Holding Company and such other entities included in the Consolidated Ind AS financial statements of which we are the independent auditors regarding, among other matters, the planned scope and timing of the audit and significant audit findings, including any significant deficiencies in internal control that we identify during our audit.

We also provide those charged with governance with a statement that we have complied with relevant ethical requirements regarding independence, and to communicate with them all relationships and other matters that may reasonably be thought to bear on our independence, and where applicable, related safeguards.

From the matters communicated with those charged with governance, we determine those matters that were of most significance in the audit of the Consolidated Ind AS financial statements of the current period and are therefore the key

audit matters. We describe these matters in our auditors' report unless law or regulation precludes public disclosure about the matter or when, in extremely rare circumstances, we determine that a matter should not be communicated in our report because the adverse consequences of doing so would reasonably be expected to outweigh the public interest benefits of such communication.

#### Other matters

- (a) We did not audit the financial statements / financial information of seven subsidiaries, whose financial statements / financial information reflect total assets of ₹ 747.81 crores as at March 31,2021, total revenues of ₹ 406.10 crores and net cash outflows amounting to ₹ 16.27 crores for the year ended on that date, as considered in the Consolidated Ind AS financial statements. These financial statements / financial information have been audited by other auditors whose reports have been furnished to us by the management and our opinion on the Consolidated Ind AS financial statements, in so far as it relates to the amounts and disclosures included in respect of these subsidiaries and our report in terms of sub-section (3) of Section 143 of the Act, in so far as it relates to the aforesaid subsidiaries is based solely on the audit reports of the other auditors.
- (b) We did not audit the financial statements / financial information of two subsidiaries (including one step down subsidiary), whose financial statements / financial information reflect total assets of ₹ 8.37 crores as at March 31, 2021, total revenues of ₹ 5.02 crores and net cash inflows amounting to ₹ 0.39 crores for the year ended on that date, as considered in the Consolidated Ind AS financial statements, have not been audited either by us or by other auditors. These unaudited financial statements / financial information have been furnished to us by the management and our opinion on the Consolidated Ind AS financial statements, in so far as it relates to the amounts and disclosures included in respect of these subsidiaries and our report in terms of sub-sections (3) of Section 143 of the Act in so far as it relates to the aforesaid subsidiaries is based solely on such unaudited financial statements / financial information. In our opinion and according to the information and explanations given to us by the Management, these financial statements / financial information are not material to the Group.

Our opinion on the Consolidated Ind AS financial statements, and our report on Other Legal and Regulatory Requirements below, is not modified in respect of the above matters with respect to our reliance on the work done and the reports of the other auditors and the financial statements/financial information certified by the Management.

# Report on Other Legal and Regulatory Requirements

- A. As required by Section 143(3) of the Act, based on our audit and on the consideration of reports of the other auditors on separate financial statements of such subsidiaries, as were audited by other auditors, as noted in the 'Other Matters' paragraph, we report, to the extent applicable, that:
  - a) We have sought and obtained all the information and explanations which to the best of our knowledge and belief were necessary for the purposes of our audit of the aforesaid Consolidated Ind AS financial statements.
  - b) In our opinion, proper books of account as required by law relating to preparation of the aforesaid Consolidated Ind AS financial statements have been kept so far as it appears from our examination of those books and the reports of the other auditors.
  - c) The consolidated balance sheet, the consolidated statement of profit and loss (including other comprehensive income), the consolidated statement of changes in equity and the consolidated statement of cash flows dealt with by this Report are in agreement with the relevant books of account maintained for the purpose of preparation of the Consolidated Ind AS financial statements.
  - d) In our opinion, the aforesaid Consolidated Ind AS financial statements comply with the Ind AS specified under section 133 of the Act.
  - e) On the basis of the written representations received from the directors of the Holding Company as on March 31, 2021 taken on record by the Board of Directors of the Holding Company and the reports of the statutory auditors of its subsidiary companies incorporated in India, none of the directors of the Group companies incorporated in India is disqualified as on March 31, 2021 from being appointed as a director in terms of Section 164(2) of the Act.
  - f) With respect to the adequacy of the internal financial controls with reference to financial statements of the Holding Company, its subsidiary companies, incorporated in India and the operating effectiveness of such controls, refer to our separate Report in "Annexure A".

- B. With respect to the other matters to be included in the Auditor's Report in accordance with Rule 11 of the Companies (Audit and Auditor's) Rules, 2014, in our opinion and to the best of our information and according to the explanations given to us and based on the consideration of the reports of the other auditors on separate financial statements of the subsidiaries, as noted in the 'Other Matters' paragraph::
  - The Consolidated Ind AS financial statements disclose the impact of pending litigations as at March 31, 2021 on the consolidated financial position of the Group. Refer note 35 to the Consolidated Ind AS financial statements.
  - ii. The Group did not have any material foreseeable losses on long-term contracts including derivative contracts during the year ended March 31, 2021.
  - iii. There has been no delay in transferring amounts to the Investor Education and Protection Fund by the Group during the year ended March 31, 2021.
  - iv. The disclosures in the Consolidated Ind AS financial statements regarding holdings as well as dealings in specified bank notes during the period from 8 November 2016 to 30 December 2016 have not been made in the financial statements since they do not pertain to the financial year ended March 31, 2021.
- C. With respect to the matter to be included in the Auditor's report under section 197(16):

In our opinion and according to the information and explanations given to us and based on the reports of the statutory auditors of such subsidiary companies incorporated in India which were not audited by us, the remuneration paid during the current year by the Holding Company and its subsidiary companies to its directors is in accordance with the provisions of Section 197 of the Act. The remuneration paid to any director by the Holding Company and its subsidiary companies is not in excess of the limit laid down under Section 197 of the Act. The Ministry of Corporate Affairs has not prescribed other details under Section 197(16) which are required to be commented upon by us.

# for B S R & Co. LLP Chartered Accountants

Firm's Registration number: 101248W/W-100022

# S Sethuraman

Partner

Membership No.: 203491

ICAI UDIN: 21203491AAAACQ5479

Place: Chennai Date: May 06, 2021

# B S R & Co. LLP Chartered Accountants

KRM Tower, 1<sup>st</sup> & 2<sup>nd</sup> Floor, No. 1, Harrington Road, Chetpet, Chennai 600 031, India

# Annexure A to the Independent Auditor's Report

To the Members of Sundram Fasteners Limited on the Consolidated Ind AS financial statements for the year ended March 31, 2021

Report on the Internal Financial Controls with reference to financial statements under clause (i) of sub-section 3 of Section 143 of the Companies Act, 2013 ("the Act")

(Referred to in paragraph A (f) under 'Report on Other Legal and Regulatory Requirements' section of our report of even date)

# Opinion

In conjunction with our audit of the consolidated Ind AS financial statements of the Company as of and for the year ended March 31, 2021, we have audited the internal financial controls with reference to consolidated Ind AS financial statements of **Sundram Fasteners Limited** ("the Holding Company") and such companies incorporated in India under the Companies Act, 2013 which are its subsidiary companies as of March 31, 2021.

In our opinion, the Holding Company and such companies incorporated in India which are its subsidiary companies, have, in all material respects, has an adequate internal financial controls with reference to consolidated Ind AS financial statements and such internal financial controls were operating effectively as at March 31, 2021, based on the internal financial controls with reference to consolidated Ind AS financial statements criteria established such companies considering the essential components of internal control stated in the Guidance Note on Audit of Internal Financial Controls over Financial Reporting (the "Guidance Note") issued by the Institute of Chartered Accountants of India ('ICAI').

# Management's Responsibility for Internal Financial Controls

The respective Company's management and the Board of Directors are responsible for establishing and maintaining internal financial controls with reference to consolidated Ind AS financial statements based on the criteria established by the respective company considering the essential components of internal control stated in the Guidance Note issued by ICAI. These responsibilities include the design, implementation and maintenance of adequate internal financial controls that were operating effectively as at March 31, 2021 for ensuring the orderly and efficient conduct of its business, including adherence to the respective company's policies, the safeguarding of its assets, the prevention and detection of frauds and errors, the accuracy and completeness of the accounting records, and the timely preparation of reliable financial information, as required under the Act.

# **Auditor's Responsibility**

Our responsibility is to express an opinion on the Company's internal financial controls with reference to consolidated Ind AS financial statements based on our audit. We conducted our audit in accordance with the Guidance Note and the standards on auditing, issued by ICAI and deemed to be prescribed under section 143(10) of the Act, to the extent applicable to an audit of internal financial controls with reference to consolidated financial statements. Those Standards and the Guidance Note require that we comply with ethical requirements and plan and perform the audit to obtain reasonable assurance about whether adequate internal financial controls with reference to consolidated Ind AS financial statements were established and maintained and if such controls operated effectively in all material respects.

Our audit involves performing procedures to obtain audit evidence about the adequacy of the internal financial controls system with reference to consolidated Ind AS financial statements and their operating effectiveness. Our audit of internal financial controls with reference to consolidated Ind AS financial statements included obtaining an understanding of internal financial controls with reference to consolidated Ind AS financial statements, assessing the risk that a material weakness exists, and testing and evaluating the design and operating effectiveness of internal control based on the assessed risk. The procedures selected depend on the auditor's judgment, including the assessment of the risks of material misstatement of the financial statements, whether due to fraud or error.

We believe that the audit evidence we have obtained and the audit evidence obtained by the other auditors of the relevant subsidiary companies, in terms of their reports referred to in the Other Matters paragraph below, is sufficient and appropriate to provide a basis for our audit opinion on the Company's internal financial controls system with reference to consolidated Ind AS financial statements.

# Meaning of Internal financial controls with reference to consolidated Ind AS financial statements

A company's internal financial controls with reference to consolidated Ind AS financial statements is a process designed to provide reasonable assurance regarding the reliability of financial reporting and the preparation of financial statements for external purposes in accordance with generally accepted accounting principles. A company's internal financial controls with reference to consolidated Ind AS financial statements includes those policies and procedures that (1) pertain to the maintenance of records that, in reasonable detail, accurately and fairly reflect the transactions and dispositions of the assets of the company; (2) provide reasonable assurance that transactions are recorded as necessary to permit preparation of financial statements in accordance with generally accepted accounting principles, and that receipts and expenditures of the company are being made only in accordance with authorisations of management and directors of the company; and (3) provide reasonable assurance regarding prevention or timely detection of unauthorised acquisition, use, or disposition of the company's assets that could have a material effect on the financial statements.

# Inherent limitations of internal financial controls with reference to consolidated Ind AS financial statements

Because of the inherent limitations of internal financial controls with reference to consolidated Ind AS financial statements, including the possibility of collusion or improper management

override of controls, material misstatements due to error or fraud may occur and not be detected. Also, projections of any evaluation of the internal financial controls with reference to financial statements to future periods are subject to the risk that the internal financial controls with reference to financial statements may become inadequate because of changes in conditions, or that the degree of compliance with the policies or procedures may deteriorate.

#### Other matters

Our aforesaid report under Section 143(3)(i) of the Act on the adequacy and operating effectiveness of the internal financial controls with reference to consolidated Ind AS financial statements insofar as it relates to four subsidiary companies, which are companies incorporated in India, is based on the corresponding reports of the auditors of such companies incorporated in India. Our opinion is not modified in respect of the above matter.

# for B S R & Co. LLP

Chartered Accountants

Firm's Registration number: 101248W/W-100022

#### S Sethuraman

Partner

Membership No.: 203491

ICAI UDIN: 21203491AAAACQ5479

Place: Chennai Date: May 06, 2021

# **CONSOLIDATED BALANCE SHEET AS AT MARCH 31, 2021**

(All amounts are in crores of Indian Rupees, except share data and as stated)

	Note	As at March 31, 2021	As at March 31, 2020
ASSETS Non-current assets Property, plant and equipment Capital work-in-progress Investment property Right of use assets Goodwill Other intangible assets Intangible assets Intangible assets Intangial assets	5 (b) (c) (d) (e) (f) (5 5 5 5 5 5 5 5 5 5 5 5 5 5 5 5 5 5 5	1,807.02 118.84 8.16 99.06 3.34 3.40 0.47	1,787.88 94.78 8.27 105.88 3.34 4.15
- Investments - Loans - Other financial assets Deferred tax assets, net Other tax assets, net Other non-current assets	6 7 8 18 9	61.49 1.51 35.44 0.71 63.85 60.39 2,263.68	35.93 1.63 36.66 1.43 36.55 78.35 2,194.85
Current assets Inventories	11	674.35	569.62
Financial assets - Investments - Trade receivables - Cash and cash equivalents - Bank balance other than cash and cash equivalents - Loans - Other financial assets Other tax assets, net Other current assets	6 12 13 13 7 8 9	2.69 885.63 24.96 14.34 0.45 8.00 3.96 51.86	1.92 651.03 40.90 5.59 0.44 11.99 5.28 68.39
Total assets		1,666.24 3,929.92	1,355.16 3,550.01
EQUITY AND LIABILITIES Equity Equity share capital Other equity Total equity attributable to equity owners of the company Non-controlling interest Total equity Liabilities	14A	21.01 2,326.09 2,347.10 11.26 2,358.36	21.01 1.974.91 1,995.92 8.39 2,004.31
Non-current liabilities Financial liabilities - Borrowings - Lease liabilities - Trade payables - Total outstanding dues of micro enterprises and small enterprises; and - Total outstanding dues of creditors other than micro enterprises and small enterprises - Other financial liabilities Provisions Deferred tax liabilities, net	15 16 20 21 17 18	265.24 19.28 0.11 0.30 10.80 122.95	325.03 25.62 0.70 0.45 10.58 113.32
Other tax liabilities, net	19	7.84 426.52	7.88 483.58
Current Liabilities Financial liabilities - Borrowings - Lease liabilities - Trade payables - Trotal outstanding dues of micro enterprises and small enterprises; and - Total outstanding dues of creditors other than micro enterprises and small enterprises - Other financial liabilities Other current liabilities Provisions Other tax liabilities, net	15 16 20 21 22 17 19	332.04 7.07 38.79 551.73 150.13 10.06 22.27 32.95	519.39 5.99 19.46 365.62 117.13 8.96 21.71 3.86 1,062.12
Total liabilities Total equity and liabilities		1,571.56 3,929.92	1,545.70 3,550.01
Significant accounting policies	3 and 4		

The notes from 1 to 43 are an integral part of these consolidated financial statements As per our report of even date attached

for B S R & Co. LLP

Chartered Accountants

Firm's registration number: 101248W/W-100022

S SETHURAMAN **ARATHI KRISHNA** Partner Managing Director Membership No.: 203491 (DIN: 00517456)

S MEENAKSHISUNDARAM

Place: Chennai Whole Time Director & Chief Financial Officer Date: May 06, 2021 (DIN: 00513901)

For and on behalf of the Board of Directors of **SUNDRAM FASTENERS LIMITED** 

(CIN: L35999TN1962PLC004943)

**SURESH KRISHNA** Chairman (DIN: 00046919)

ARUNDATHI KRISHNA Joint Managing Director (DIN: 00270935)

R DILIP KUMAR

Vice President - Finance & Company Secretary (ACS Membership No.: A19802)

# CONSOLIDATED STATEMENT OF PROFIT AND LOSS FOR THE YEAR ENDED MARCH 31, 2021

(All amounts are in crores of Indian Rupees, except share data and as stated)

	Note	Year ended	Year ended
· · · · · · ·		March 31, 2021	March 31, 2020
Income	00	0.044.00	0.700.00
Revenue from operations	23	3,644.29	3,723.23
Other income	24	27.40	28.09
Total income		3,671.69	3,751.32
Expenses			
Cost of materials consumed	25	1,471.20	1,468.53
Changes in inventories of finished goods and work-in-progress	26	(44.17)	57.03
Employee benefits expense	27	400.03	434.91
Finance costs	28	26.13	57.90
Depreciation and amortisation expense	29	179.69	169.92
Other expenses	30	1,153.11	1,169.86
Total expenses		3,185.99	3,358.15
Profit before tax		485.70	393.17
Tax expense	18		
a) Current tax		116.96	98.45
b) Deferred tax		6.03	(31.81)
Total tax expense		122.99	66.64
Profit for the year		362.71	326.53
Attributable to:			
Owners of the parent		359.18	324.89
Non- controlling interest		3.53	1.64
		0.00	
Other comprehensive income			
Items that will not be reclassified to profit or loss		0.00	(4.00)
(i) Re-measurement gains / (losses) on defined benefit plans		0.66	(1.69)
(ii) Fair value gains / (losses) on equity instruments	_	18.18	(28.31)
(iii) Income tax relating to items that will not be reclassified to profit or los	S	(3.13)	5.99
Howe that will be verlocation to avertit as loca		15.71	(24.01)
Items that will be reclassified to profit or loss		0.00	7.04
(i) Exchange difference on translation of foreign operations		3.66	7.34
(ii) Income tax relating to items that will be reclassified to profit or loss		3.66	7.34
Total comprehensive income for the year		382.08	309.86
Total comprehensive income for the year		302.00	309.80
(Comprising profit and other comprehensive income for the year)			
Attributable to:			
Owners of the parent		378.50	308.19
Non- controlling interest		3.58	1.67
Earnings per equity share	31		
Basic (in ₹)		17.10	15.46
Diluted (in ₹)		17.10	15.46
Significant accounting policies	3 and 4		-

Significant accounting policies

3 and 4

The notes from 1 to 43 are an integral part of these consolidated financial statements

As per our report of even date attached

for B S R & Co. LLP

Chartered Accountants

Firm's registration number: 101248W/W-100022

S SETHURAMAN **ARATHI KRISHNA** Managing Director Partner Membership No.: 203491 (DIN: 00517456)

S MEENAKSHISUNDARAM

Place: Chennai Whole Time Director & Chief Financial Officer Date : May 06, 2021

(DIN: 00513901)

For and on behalf of the Board of Directors of **SUNDRAM FASTENERS LIMITED** 

(CIN: L35999TN1962PLC004943)

**SURESH KRISHNA** Chairman (DIN: 00046919)

**ARUNDATHI KRISHNA** Joint Managing Director (DIN: 00270935)

**R DILIP KUMAR** 

Vice President - Finance & Company Secretary

(ACS Membership No.: A19802)

# CONSOLIDATED STATEMENT OF CHANGES IN EQUITY FOR THE YEAR ENDED MARCH 31, 2021

(All amounts are in crores of Indian Rupees, except share data and as stated)

A. Equity share capital	Note	Amount
Balance as at April 1, 2019	14A	21.01
Changes in equity share capital during the year		
Balance as at March 31, 2020	14A	21.01
Changes in equity share capital during the year		-
Balance as at March 31, 2021	14A	21.01

## B. Other equity

		Attributable to owners of the company								
	Reserves and surplus				Items of other comprehensive income					i
Particulars	Special Economic General Zone Specia		Special	pecial Retained	Items that will not be reclassified to profit and loss				Non- controlling interest	Total
	reserve	reinvest- ment reserve	ment	earnings	Fair valuation of equity instru- ments	Remeasure- ment of defined benefit obligations	Foreign currency translation reserve	equity	interest	
Balances as at April 1, 2019	1,619.65	35.73	0.82	97.89	46.07	=	48.80	1,848.96	7.77	1,856.73
Profit for the year	-	-	-	324.89	-	-	-	324.89	1.64	326.53
Other comprehensive income for the year	-	-	-	-	(22.44)	(1.60)	7.34	(16.70)	0.03	(16.67)
Dividends (refer note 14B(a))	-	-	-	(152.34)	-	-	-	(152.34)	(0.71)	(153.05)
Dividend distribution tax (refer note 14B(a))	-	-	-	(31.16)	-	-	-	(31.16)	(0.14)	(31.30)
Utilization of reserves (refer note 14B(c))	-	(35.73)	-	35.73	-	-	-	-	-	-
Transfer from retained earnings	200.00	-	-	(201.60)	-	1.60	-	-	-	-
Other adjustments	-	-	-	1.26	-	-	-	1.26	(0.20)	1.06
Balances as at March 31, 2020	1,819.65	-	0.82	74.67	23.63		56.14	1,974.91	8.39	1,983.30
Profit for the year	-	-	-	359.18	-	-		359.18	3.53	362.71
Other comprehensive income for the year	-	-	-	-	15.05	0.66	3.61	19.32	0.05	19.37
Dividends (refer note 14B(a))	-	-	-	(27.32)	-	-	-	(27.32)	(0.71)	(28.03)
Transfer from retained earnings	300.00	-	-	(299.34)	-	(0.66)	-	-	-	-
Balances as at March 31, 2021	2,119.65		0.82	107.19	38.68		59.75	2,326.09	11.26	2,337.35

Significant accounting policies

3 and 4

The notes from 1 to 43 are an integral part of these consolidated financial statements

As per our report of even date attached

for B S R & Co. LLP

Chartered Accountants

Firm's registration number: 101248W/W-100022

S SETHURAMAN

Place: Chennai

Date: May 06, 2021

Partner

Membership No.: 203491

**ARATHI KRISHNA** Managing Director (DIN: 00517456)

**S MEENAKSHISUNDARAM** 

Whole Time Director & Chief Financial Officer

(DIN: 00513901)

For and on behalf of the Board of Directors of **SUNDRAM FASTENERS LIMITED** 

(CIN: L35999TN1962PLC004943) **SURESH KRISHNA** 

Chairman (DIN: 00046919)

ARUNDATHI KRISHNA Joint Managing Director (DIN: 00270935)

R DILIP KUMAR

Vice President - Finance & Company Secretary (ACS Membership No.: A19802)

138

# CONSOLIDATED STATEMENT OF CASH FLOWS FOR THE YEAR ENDED MARCH 31, 2021 (All amounts are in crores of Indian Rupees, except share data and as stated)

A. Cash flows from operating activities Profit before tax Adjustments for: Depreciation and amortisation expense 29 171.68 161.89 Amortisation of right of use assets 29 8.01 8.03 Unrealised foreign exchange loss / (gain), net 2.36 (3.90) Provision for diminution in value of investments - 1.19 Mark to market (gain) / loss on derivative instruments 28 28 26.13 57.90 Dividend income 24 (6.17) (3.26) Dividend income 24 (6.17) (3.26) Dividend income 24 (0.41) (0.66) (Profit) / loss on sale of property plant and equipment, net 3.87) 0.77 Reversal of lease liabilities (0.22) - 2. Fiance costs (0.22) - 2. Dividend income 24 (0.47) (0.66) (Profit) / loss on sale of property plant and equipment, net 24 (0.97) (0.81) Fair value (gain) / loss on financial instruments at fair value through profit or loss Operating profit before working capital: (Increase) / decrease in inventories (10.05) 81.02 (Increase) / decrease in inventories (10.05) 81.02 (Increase) / decrease in inventories (10.05) 81.02 (Increase) / decrease in iniancial assets (226.02) 248.07 Decrease in other assets (226.02) 248.07 Decrease in other assets (19.06) (167.88) Increase / (decrease) in other liabilities 192.10 (167.88) Increase / (decrease) in other liabilities 192.10 (167.88) Increase / (decrease) in other liabilities 3 (10.06) 90 Net cash from operating activities Purchase of property, plant and equipment and intangible assets (including capital work-in-progress and capital advances) Purchase of right of use assets (1.36) (4.31) Proceeds from sale of property, plant and equipment (6.85) (1.36) (3.23.48) Proceeds from sale of property, plant and equipment (6.85) (1.36) (3.23.48) Proceeds from sale of property, plant and equipment (6.85) (1.36) (3.23.48) Proceeds from sale of property, plant and equipment (6.85) (1.36) (3.23.48) Proceeds from sale of property, plant and equipment (6.85) (1.36) (3.23.48) Proceeds from sale of property, plant and equipment (6.85) (1.36) (3.23.48) Proceeds from sale of investments (6.88.97) (1.190.97) Proceeds from sale o			Note	Year ended March 31, 2021	Year ended March 31, 2020
Profit before tax	A.	Cash flows from operating activities			·
Depreciation and amortisation expense				485.70	393.17
Amortisation of right of use assets Unrealised foreign exchange loss / (gain), net Provision for diminution in value of investments Provision for diminution in value of investments Unrealised foreign exchange loss / (gain), net Wark to market (gain) / loss on derivative instruments Unough interest income Uniterest Income Uniter		Adjustments for:			
Amortisation of right of use assets Unrealised foreign exchange loss / (gain), net Provision for diminution in value of investments Provision for diminution in value of investments Unrealised foreign exchange loss / (gain), net Wark to market (gain) / loss on derivative instruments Unough interest income Uniterest Income Uniter		Depreciation and amortisation expense	29	171.68	161.89
Provision for diminution in value of investments		Amortisation of right of use assets	29	8.01	8.03
Mark to market (gain) / loss on derivative instruments   28   26.13   57.90     Interest income		Unrealised foreign exchange loss / (gain), net		2.36	(3.90)
Finance costs   28   26.13   57.90		Provision for diminution in value of investments		-	1.19
Interest income		Mark to market (gain) / loss on derivative instruments		(0.09)	6.21
Dividend income		Finance costs	28	26.13	57.90
(Profit) / loss on sale of property plant and equipment, net       (3.87)       0.77         Reversal of lease liabilities       (0.22)       -         Gain on sale of investments in mutual funds, net       24       (0.97)       (0.81)         Fair value (gain) / loss on financial instruments at fair value through profit or loss       (0.77)       0.69         Operating profit before working capital changes       681.38       621.22         Adjustments for changes in working capital: <ul> <li>(Increase) / decrease in inventories</li> <li>(Increase) / decrease in financial assets</li> <li>(226.02)</li> <li>248.07</li> <li>Decrease in other assets</li> <li>(10.05)</li> <li>81.02</li> <li>(Increase) / decrease) in financial liabilities</li> <li>Increase / (decrease) in other liabilities and provisions</li> <li>2.39</li> <li>(6.04)</li> </ul> 22.90       (6.04)         Cash generated from operating activities       566.70       824.71         Income tax paid, net       (112.66)       (106.99)         Net cash from operating activities       454.04       717.72         B. Cash flows from investing activities       (193.57)       (323.48)         Purchase of right of use assets       (1.36)       (4.		Interest income	24	(6.17)	(3.26)
Reversal of lease liabilities		Dividend income	24	(0.41)	(0.66)
Gain on sale of investments in mutual funds, net         24         (0.97)         (0.81)           Fair value (gain) / loss on financial instruments at fair value through profit or loss         (0.77)         0.69           Operating profit before working capital changes         681.38         621.22           Adjustments for changes in working capital:		(Profit) / loss on sale of property plant and equipment, net		(3.87)	0.77
Fair value (gain) / loss on financial instruments at fair value through profit or loss  Operating profit before working capital changes  Adjustments for changes in working capital: (Increase) / decrease in inventories (Increase) / decrease in financial assets (226.02) 248.07 Decrease in other assets (226.02) 248.07 Decrease / (decrease) in financial liabilities 192.10 (167.88) Increase / (decrease) in other liabilities and provisions 2.39 (6.04) Cash generated from operating activities 566.70 824.71 Income tax paid, net (112.66) (106.99) Net cash from operating activities Purchase of property, plant and equipment and intangible assets (including capital work-in-progress and capital advances) Purchase of right of use assets (1.36) (4.31) Proceeds from sale of property, plant and equipment Acquisition of investments (688.97) (1,190.97) Proceeds from sale of investments (688.97) (1,190.97) Proceeds from sale of investments (9.16) - Bank deposits with maturity more than 3 months but less than 12 months Dividend received 24 0.41 0.66 Interest received		Reversal of lease liabilities		(0.22)	-
Departing profit before working capital changes   G81.38   G21.22		Gain on sale of investments in mutual funds, net	24	(0.97)	(0.81)
Adjustments for changes in working capital:  (Increase) / decrease in inventories  (Increase) / decrease in financial assets  (Increase) / decrease in financial assets  (Increase) / decrease in other assets  Increase / (decrease) in financial liabilities  Increase / (decrease) in other liabilities and provisions  Increase / (actrease) in charal and provisions  Increase / (actrease) in charal and equipment and increase increase increase increase incr				(0.77)	0.69
(Increase) / decrease in inventories       (101.05)       81.02         (Increase) / decrease in financial assets       (226.02)       248.07         Decrease in other assets       17.90       48.32         Increase / (decrease) in financial liabilities       192.10       (167.88)         Increase / (decrease) in other liabilities and provisions       2.39       (6.04)         Cash generated from operating activities       566.70       824.71         Income tax paid, net       (112.66)       (106.99)         Net cash from operating activities       454.04       717.72         B. Cash flows from investing activities       (193.57)       (323.48)         Purchase of property, plant and equipment and intangible assets (including capital work-in-progress and capital advances)       (1.36)       (4.31)         Purchase of right of use assets       (1.36)       (4.31)         Proceeds from sale of property, plant and equipment       6.65       1.36         Acquisition of investments       (688.97)       (1,190.97)         Proceeds from sale of investments       682.58       1,192.75         Bank deposits with maturity more than 3 months but less than 12 months       (9.16)       -         Dividend received       24       0.41       0.66         Interest received       5.56		Operating profit before working capital changes		681.38	621.22
Cash generated from operating activities   Cash flows from investing activities   Purchase of right of use assets   Cash flows from investing activities   Cash flows from investing activities   Cash generated from operating activities   Cash flows from investing activities   Cash flows from activities   Cash fl		Adjustments for changes in working capital:			
Decrease in other assets  Increase / (decrease) in financial liabilities  Increase / (decrease) in other liabilities and provisions  Increase / (decrease) in other liabilities and provisions  Cash generated from operating activities  Income tax paid, net  Income tax paid, net  Increase / (decrease) in other liabilities and provisions  Cash generated from operating activities  Income tax paid, net  Income tax paid, net  Increase / (112.66)  Increa		(Increase) / decrease in inventories		(101.05)	81.02
Increase / (decrease) in financial liabilities Increase / (decrease) in other liabilities and provisions  Cash generated from operating activities Income tax paid, net Income ta		(Increase) / decrease in financial assets		(226.02)	248.07
Increase / (decrease) in other liabilities and provisions  Cash generated from operating activities Income tax paid, net Income tax pai		Decrease in other assets		17.90	48.32
Cash generated from operating activities Income tax paid, net Income tax		Increase / (decrease) in financial liabilities		192.10	(167.88)
Income tax paid, net  Net cash from operating activities  B. Cash flows from investing activities  Purchase of property, plant and equipment and intangible assets (including capital work-in-progress and capital advances)  Purchase of right of use assets  Purchase of property, plant and equipment and intangible assets (including capital work-in-progress and capital advances)  Purchase of right of use assets  Purchase of right of use assets  (1.36)  Acquisition of investments  (688.97)  Proceeds from sale of investments  (688.97)  Bank deposits with maturity more than 3 months but less than 12 months  Dividend received  24  0.41  0.66  Interest received		Increase / (decrease) in other liabilities and provisions		2.39	(6.04)
Net cash from operating activities  B. Cash flows from investing activities  Purchase of property, plant and equipment and intangible assets (including capital work-in-progress and capital advances)  Purchase of right of use assets  (1.36)  (4.31)  Proceeds from sale of property, plant and equipment  Acquisition of investments  (688.97)  Proceeds from sale of investments  Bank deposits with maturity more than 3 months but less than 12 months  Dividend received  24  0.41  0.66  Interest received		Cash generated from operating activities		566.70	824.71
B. Cash flows from investing activities  Purchase of property, plant and equipment and intangible assets (including capital work-in-progress and capital advances)  Purchase of right of use assets  Proceeds from sale of property, plant and equipment  Acquisition of investments  Proceeds from sale of investments  Bank deposits with maturity more than 3 months but less than 12 months  Dividend received  Dividend received  Purchase of property, plant and equipment  6.65  1.36  (4.31)  (688.97)  (1,190.97)  (1,190.97)		Income tax paid, net		(112.66)	(106.99)
Purchase of property, plant and equipment and intangible assets (including capital work-in-progress and capital advances)  Purchase of right of use assets  Proceeds from sale of property, plant and equipment  Acquisition of investments  Proceeds from sale of investments  Bank deposits with maturity more than 3 months but less than 12 months  Dividend received  (1.36)  (4.31)  (688.97)  (1,190.97)  (9.16)  -  1,192.75  24  0.41  0.66  Interest received		Net cash from operating activities		454.04	717.72
(including capital work-in-progress and capital advances)  Purchase of right of use assets  Proceeds from sale of property, plant and equipment  Acquisition of investments  Proceeds from sale of investments  Proceeds from sale of investments  Bank deposits with maturity more than 3 months but less than 12 months  Dividend received  (1.36)  (4.31)  (688.97)  (1,190.97)  (9.16)  -  24  0.41  0.66  Interest received	В.	Cash flows from investing activities			
Proceeds from sale of property, plant and equipment  Acquisition of investments  Proceeds from sale of investments  Bank deposits with maturity more than 3 months but less than 12 months  Dividend received  1.36  (688.97)  (1,190.97)  682.58  1,192.75  (9.16)  -  1.36				(193.57)	(323.48)
Acquisition of investments (688.97) (1,190.97) Proceeds from sale of investments 682.58 1,192.75  Bank deposits with maturity more than 3 months but less than 12 months  Dividend received 24 0.41 0.66  Interest received 5.56 2.81		Purchase of right of use assets		(1.36)	(4.31)
Proceeds from sale of investments  Bank deposits with maturity more than 3 months but less than 12 months  Dividend received  1,192.75  (9.16)  -  0.66  Interest received  5.56  2.81		Proceeds from sale of property, plant and equipment		6.65	1.36
Bank deposits with maturity more than 3 months but less than 12 months  Dividend received 24 0.41 0.66 Interest received 5.56 2.81		Acquisition of investments		(688.97)	(1,190.97)
12 months       (9.16)         Dividend received       24       0.41       0.66         Interest received       5.56       2.81		Proceeds from sale of investments		682.58	1,192.75
Interest received 5.56 2.81		·		(9.16)	-
		Dividend received	24	0.41	0.66
Net cash used in investing activities (197.86) (321.18)		Interest received		5.56	2.81
		Net cash used in investing activities		(197.86)	(321.18)

# CONSOLIDATED STATEMENT OF CASH FLOWS FOR THE YEAR ENDED MARCH 31, 2021 (Contd.)

(All amounts are in crores of Indian Rupees, except share data and as stated)

		Note	Year ended March 31, 2021	Year ended March 31, 2020
C.	Cash flows from financing activities			
	Repayment of lease liabilities		(7.53)	(8.46)
	Repayment of short - term borrowings, net		(188.20)	(120.62)
	Repayment of long term borrowings, net		(14.13)	(14.01)
	Dividend paid (including dividend distribution tax)		(28.03)	(184.35)
	Interest paid		(32.35)	(49.31)
	Net cash used in financing activities		(270.24)	(376.75)
D.	Net cash flows during the year (A + B + C)		(14.06)	19.79
E.	Cash and cash equivalents at the beginning of the year		40.90	20.07
F.	Effect of exchange differences on cash and cash equivalents held in foreign currency		(1.88)	1.04
G.	Cash and cash equivalents at the end of the year (D+E+F)		24.96	40.90
	Reconciliation of the cash and cash equivalents as per the cash flow statement			
	Balances with banks in current accounts	13	23.64	38.96
	Balances with banks in deposit accounts (original maturity of 3 months or less)	13	1.07	1.61
	Cash on hand	13	0.25	0.33
			24.96	40.90

Significant accounting policies

The notes from 1 to 43 are an integral part of these consolidated financial statements

As per our report of even date attached

for B S R & Co. LLP

Chartered Accountants

Firm's registration number: 101248W/W-100022

**S SETHURAMAN** Partner

Membership No.: 203491

Date: May 06, 2021

Place: Chennai

3 and 4

For and on behalf of the Board of Directors of **SUNDRAM FASTENERS LIMITED** 

(CIN: L35999TN1962PLC004943)

**SURESH KRISHNA** 

Chairman (DIN: 00046919)

**ARUNDATHI KRISHNA** 

Joint Managing Director (DIN: 00270935)

R DILIP KUMAR

Vice President - Finance & Company Secretary (ACS Membership No.: A19802)

**S MEENAKSHISUNDARAM** 

Whole Time Director & Chief Financial Officer

(DIN: 00513901)

**ARATHI KRISHNA** 

Managing Director

(DIN: 00517456)

# NOTES TO CONSOLIDATED FINANCIAL STATEMENTS FOR THE YEAR ENDED MARCH 31, 2021

(All amounts are in crores of Indian Rupees, except share data and as stated)

#### 1. Corporate information

Sundram Fasteners Limited (the 'Company') is domiciled in India, with its registered office situated at No. 98-A, VII Floor, Dr. Radhakrishnan Salai, Mylapore, Chennai 600004. The Company has been incorporated under the provisions of the Companies Act, 1956 and its equity shares are listed on the National Stock Exchange ('NSE') and the Bombay Stock Exchange ('BSE') in India. These consolidated financial statements comprise the Company and its subsidiaries (referred to collectively as the 'Group'). The Group is primarily engaged in manufacture and sale of bolts and nuts, water pumps, sintered products, cold extruded components, hot and warm forged parts, radiator caps and other parts which have applications mainly in automobile industry.

# 2. Basis of preparation

# 2.1 Statement of compliance

These consolidated financial statements of the Group have been prepared in accordance with Indian Accounting Standards (Ind AS) as per the Companies (Indian Accounting Standards) Rules, 2015 notified under Section 133 of Companies Act, 2013, (the 'Act') and other relevant provisions of the Act.

Accounting policies have been consistently applied except where a newly issued accounting standard is initially adopted or a revision to an existing accounting standard requires a change in the accounting policy hitherto in use.

The consolidated financial statements for the year ended March 31, 2021 (including comparatives) are authorised by the Board on May 06, 2021.

Details of the Group's accounting policies are included in notes 3 and 4.

# 2.2 Functional and presentation currency

The consolidated financial statements are presented in Indian Rupees which is also the Group's functional currency. All amounts have been presented in crores of Indian Rupees  $(\ref{f})$ , except share data and as otherwise stated.

# 2.3 Basis of measurement

These consolidated financial statements have been prepared on the historical cost basis except for the following items;

Items	Measurement basis
Certain financial assets and liabilities	Fair value
Net defined benefit asset/liability	Fair value of plan assets less present value of defined benefit obligations

#### 2.4 Use of estimates and judgments

In preparing these consolidated financial statements, management has made judgements, estimates and assumptions that affect the application of accounting policies and the reported amounts of assets, liabilities, income and expenses. Actual results may differ from these estimates. Estimates and underlying assumptions are reviewed on an ongoing basis. Revisions to accounting estimates are recognised prospectively.

The Group has considered the possible effects that may result from the pandemic relating to COVID-19 on the carrying amounts of assets including trade receivables, inventories and other current / non-current assets. In developing the assumptions relating to the possible future uncertainties in the global economic conditions because of this pandemic, the Group has used internal and external sources of information on the expected future performance of the Group. The Group has performed sensitivity analysis (wherever applicable) on the assumptions used and based on current estimates expects that the carrying amount of these assets will be recovered. The Group will continue to closely monitor any material changes to future economic conditions.

# **Judgements**

Information about judgements made in applying accounting policies that have the most significant effects on the amounts recognised in the consolidated financial statements is included in the following notes:

- Note 3(7) and 39: Leases whether an arrangement contains a lease;
- Note 3(8) and 34: Financial instruments: Classification and measurement

# Assumptions and estimation uncertainty

Information about estimates and assumptions that have the most significant effect on recognition and measurement of assets, liabilities, income and expenses is mentioned below. Actual results may be different from these estimates.

- Note 3(3), 3(4) and 3(5): Useful lives of property, plant and equipment, intangible assets and investment property
- Note 3(8) and 3(9): Impairment test on financial and non-financial assets; key assumptions underlying recoverable amounts;
- Note 3(10), 3(12), 17(b), 18 and 35: recognition and measurement of provisions and contingencies: key assumptions about the likelihood and magnitude of an outflow of resources including provision for income taxes and related contingencies
- Note 17(a): measurement of defined benefit obligation; key actuarial assumptions;

# NOTES TO CONSOLIDATED FINANCIAL STATEMENTS FOR THE YEAR ENDED MARCH 31, 2021 (Contd.)

(All amounts are in crores of Indian Rupees, except share data and as stated)

#### 2.5 Measurement of fair values

A number of the Group's accounting policies and disclosures require the measurement of fair values, for both financial and non-financial assets and liabilities. Fair values are categorised into different levels in a fair value hierarchy based on the inputs used in the valuation techniques as follows.

Level 1: quoted prices (unadjusted) in active markets for identical assets or liabilities.

Level 2: inputs other than quoted prices included in Level 1 that are observable for the asset or liability, either directly (i.e. as prices) or indirectly (i.e. derived from prices).

Level 3: inputs for the asset or liability that are not based on observable market data (unobservable inputs).

When measuring the fair value of an asset or a liability, the Group uses observable market data as far as possible. The inputs used to measure the fair value of assets or liabilities fall into different levels of the fair value hierarchy. Accordingly, the fair value measurement is categorised in its entirety in the same level of the fair value hierarchy as the low level input that is significant to the entire measurement.

Management uses various valuation techniques to determine fair value of financial instruments (where active market quotes are not available). This involves developing estimates and assumptions consistent with how market participants would price the instrument. Management based on its assumptions on observable data as far as possible but where it not available, the management uses the best information available. Estimated fair values may vary from the actual prices that would be achieved in an arm's length transaction at the reporting date (also refer note 34). The Group recognises transfers between levels of the fair value hierarchy at the end of the reporting period during which the change has occurred.

# 2.6. Current and non-current classification

All assets and liabilities have been classified as current or non-current as per the Group's normal operating cycle and other criteria set out in the Schedule III to the Companies Act, 2013. Based on the nature of products and time between the acquisition of assets for processing and their realization in cash and cash equivalents, the Group has ascertained its operating cycle as twelve months for the purpose of current or non-current classification of assets and liabilities.

# 3. Summary of accounting policies

These consolidated financial statements have been prepared applying significant accounting policies and measurement bases summarized below.

## 1. Basis of consolidation

## **Business combinations**

In accordance with Ind AS 103, the Group accounts for business combinations using the acquisition method when control is transferred to the Group. The consideration transferred for the business combination is generally measured at fair value as at the date the control is acquired (acquisition date), as are the net identifiable assets acquired. Any goodwill that arises is tested annually for impairment. Any gain on a bargain purchase is recognised in OCI and accumulated in equity as capital reserve if there exists clear evidence of the underlying reasons for classifying the business combination as resulting in a bargain purchase; otherwise the gain is recognised directly in equity as capital reserve. Transaction costs are expensed as incurred, except to the extent related to the issue of debt or equity securities.

The consideration transferred does not include amounts related to the settlement of pre-existing relationships with the acquiree. Such amounts are generally recognised in profit or loss.

Any contingent consideration is measured at fair value at the date of acquisition. If an obligation to pay contingent consideration that meets the definition of a financial instrument is classified as equity, then it is not re-measured subsequently and settlement is accounted for within equity. Other contingent consideration is re-measured at fair value at each reporting date and changes in the fair value of the contingent consideration are recognised in profit or loss.

If a business combination is achieved in stages, any previously held equity interest in the acquiree is remeasured at its acquisition date fair value and any resulting gain or loss is recognised in profit or loss or OCI, as appropriate.

## i. Subsidiaries

Subsidiaries are entities controlled by the Group. The Group controls an entity when it is exposed to, or has rights to, variable returns from its involvement with the entity and has the ability to affect those returns through its power over the entity. The financial statements of subsidiaries are included in the consolidated financial statements from the date on which control commences until the date on which control ceases.

# ii. Non-controlling interests (NCI)

NCI are measured at their proportionate share of the acquiree's net identifiable assets at the date of acquisition. Changes in the Group's equity interest in a subsidiary that do not result in a loss of control are accounted for as equity transactions.

# NOTES TO CONSOLIDATED FINANCIAL STATEMENTS FOR THE YEAR ENDED MARCH 31, 2021 (Contd.)

(All amounts are in crores of Indian Rupees, except share data and as stated)

#### iii. Loss of control

When the Group loses control over a subsidiary, it derecognises the assets and liabilities of the subsidiary, and any related NCI and other components of equity. Any interest retained in the former subsidiary is measured at fair value at the date the control is lost. Any resulting gain or loss is recognised in profit or loss.

#### iv. Transactions eliminated on consolidation

Intra-group balances and transactions, and any unrealised income and expenses arising from intra-group transactions, are eliminated. Unrealised gains arising from transactions with equity accounted investees are eliminated against the investment to the extent of the Group's interest in the investee. Unrealised losses are eliminated in the same way as unrealised gains, but only to the extent that there is no evidence of impairment.

# 2. Revenue recognition

The Group generates revenue primarily from manufacture and sale of automotive parts and components. The Group also earns revenue from rendering of services.

## 2.1 Sale of products:

Revenue is recognised when a promise in a customer contract (performance obligation) has been satisfied by transferring control over the promised goods to the customer. Control over a promised good refers to the ability to direct the use of, and obtain substantially all of the remaining benefits from, those goods. Control is usually transferred upon shipment, delivery to, upon receipt of goods by the customer, in accordance with the individual delivery and acceptance terms agreed with the customers. The amount of revenue to be recognized (transaction price) is based on the consideration expected to be received in exchange for goods, excluding amounts collected on behalf of third parties such as goods and services tax or other taxes directly linked to sales. If a contract contains more than one performance obligation, the transaction price is allocated to each performance obligation based on their relative stand-alone selling prices. Revenue from product sales are recorded net of allowances for estimated rebates, cash discounts and estimates of product returns, all of which are established at the time of sale.

# 2,2 Revenue from rendering of services:

Revenue from rendering of services is recognized upon transfer of control of promised services to customers in an amount that reflects the consideration expected to be received in exchange for those services.

#### 2.3 Interest and dividend income:

Dividend income is recognised in statement of profit and loss on the date on which the Group's right to receive payment is established.

Interest income or expense is recognised using the effective interest method. The 'effective interest rate' is the rate that exactly discounts estimated future cash payments or receipts through the expected life of financial instrument to:

- the gross carrying amount of the financial asset;
- the amortised cost of the financial liability.

In calculating interest income and expense, the effective interest rate is applied to the gross carrying amount of the asset (when the asset is not creditimpaired) or to the amortised cost of the liability.

However, for financial assets that have become creditimpaired subsequent to initial recognition, interest income is calculated by applying the effective interest rate to the amortised cost of the financial asset. If the asset is no longer credit-impaired, then the calculation of interest income reverts to the gross basis.

#### 2.4 Rental income

The Group earns rental income from operating leases of its investment property (also refer note 5). Rental income from investment property is recognised in statement of profit and loss on a straight-line basis over the term of the lease.

## 3. Property, plant and equipment

# 3.1 Recognition and measurement

Free hold land is stated at historical cost. Items of property, plant and equipment are measured at cost, which includes capitalised borrowing costs, less accumulated depreciation and accumulated impairment losses, if any. Cost of an item of property, plant and equipment comprises:

- purchase price, including import duties and nonrefundable taxes on purchase (goods and service tax, value added tax), after deducting trade discounts and rebates.
- any directly attributable cost of bringing the item to its working condition for its intended use, estimated costs of dismantling and removing the item and restoring the site on which it is located.
- The cost of a self-constructed item of property, plant and equipment comprises the cost of materials and direct labour, any other costs directly attributable to bringing the item to working condition for its intended use, and estimated costs of dismantling and removing the item and restoring the site on which it is located.

### NOTES TO CONSOLIDATED FINANCIAL STATEMENTS FOR THE YEAR ENDED MARCH 31, 2021 (Contd.)

(All amounts are in crores of Indian Rupees, except share data and as stated)

Any gain/ loss on disposal of an item of property, plant and equipment is recognised in statement of profit and loss.

#### 3.2 Subsequent expenditure

Subsequent costs are included in asset's carrying amount or recognised as a separate asset, as appropriate, only when it is probable that future economic benefits associated with the item will flow to the Group.

#### 3.3 Component accounting

The component of assets are capitalized only if the life of the components vary significantly and whose cost is significant in relation to the cost of the respective asset, the life of the component in assets are determined based on technical assessment and past history of replacement of such components in the assets. The carrying amount of any component accounted for as separate asset is derecognised when replaced.

#### 3.4 Depreciation:

- a. Depreciation is recognized on a straight-line basis, over useful life of buildings and other equipment as prescribed under Schedule II of Companies Act, 2013, except in respect of certain assets, where useful life is different from those prescribed under Schedule II.
- b. Depreciation on property, plant and equipment is charged over the estimated useful life of the asset or part of the asset (after considering double/triple shifts) as evaluated on technical assessment and in accordance with Part A of Schedule II to the Companies Act, 2013 on a straight line basis.
- c. The estimated useful life of the property, plant and equipment on technical assessment followed by the Group is furnished below:

Asset category	Management estimate of useful life (in years)
Buildings	3-60
Plant and machinery	8-30
Furniture and fixtures	8-10
Office equipment	3-10
Vehicles	8-10

- d. The residual value for all the above assets are retained at 5% of the cost.
- e. Depreciation method, useful lives and residual values are reviewed at each financial year-end and adjusted if necessary, for each reporting period.
- f. On property, plant and equipment added/ disposed off during the year, depreciation is charged on prorata basis for the period for which the asset was purchased and used.

## 4. Intangible assets and research and development expenditure

Intangible assets are initially measured at cost. Subsequently, such intangible assets are measured at cost less accumulated amortisation and any accumulated impairment losses.

#### 4.1 Subsequent expenditure

Subsequent expenditure is capitalised only when it increases the future economic benefits embodied in the specific asset to which it relates. All other expenditure, including expenditure on internally generated goodwill and brands, is recognised in statement of profit and loss as incurred.

#### 4.2 Amortisation

Intangible assets comprising of Computer softwares are amortised on a straight-line basis over the estimated useful life of 3 to 5 years. Amortisation method, useful lives and residual values are reviewed at the end of each financial year and adjusted if necessary, for each reporting period.

#### 4.3 Research and development expenditure

Expenditure are mainly on research activities and the same is recognised in statement of profit and loss as incurred.

#### 5. Investment property

Investment property is property held either to earn rental income or for capital appreciation or for both, but not for sale in the ordinary course of business, use in the production or supply of goods or services or for administrative purposes. Upon initial recognition, an investment property is measured at cost. Subsequent to initial recognition, investment properties are stated at cost less accumulated depreciation and impairment losses if any.

The Group has depreciated investment property as evaluated on technical assessment and in accordance with Part A of Schedule II to the Companies Act, 2013, on a straight line basis. Any gain or loss on disposal of an investment property is recognised in the statement of profit and loss.

#### 6. Inventories

Inventories are valued at lower of cost and net realizable value including necessary provision for obsolescence. Net realisable value is the estimated selling price in the ordinary course of business, less the estimated cost of completion and selling expenses. The comparison of cost and net realisable value is made on an item by item basis. The cost of raw materials, components, consumable stores and spare parts are determined using the weighted average method and

(All amounts are in crores of Indian Rupees, except share data and as stated)

includes freight, taxes and duties, net of duty credits wherever applicable. Finished goods, including stock in trade and work in progress are valued at lower of cost and net realisable value. Cost includes all direct costs including excise duty and applicable manufacturing overheads incurred in bringing them to their present location and condition.

#### 6.1 Raw materials

Raw materials are valued at cost of purchase net of duties and includes all expenses incurred in bringing such materials to the location of its use.

#### 6.2 Work-in-progress and finished goods

Work-in-progress and finished goods include conversion costs in addition to the landed cost of raw materials.

#### 6.3 Stores, spares and tools

Stores, spares and tools cost includes cost of purchase and other costs incurred in bringing the inventories to their present location and condition.

#### 7. Leases

#### 7.1 Assets held under leases

#### Assets taken on lease

The Group recognises a right-of-use asset and a lease liability at the lease commencement date. The right-of-use asset is initially measured at cost, which comprises the initial amount of the lease liability adjusted for any lease payments made at or before the commencement date, plus any initial direct costs incurred and an estimate of costs to dismantle and remove the underlying asset or to restore the underlying asset or the site on which it is located, less any lease incentives received.

The right-of-use asset is subsequently depreciated using the straight-line method from the commencement date to the end of the lease term, unless the lease transfers ownership of the underlying asset to the Group by the end of the lease term or the cost of the right-of-use asset reflects that the Group will exercise a purchase option. In that case the right-of-use asset will be depreciated over the useful life of the underlying asset, which is determined on the same basis as those of property, plant and equipment. In addition, the right-of-use asset is periodically reduced by impairment losses, if any, and adjusted for certain remeasurements of the lease liability.

The lease liability is initially measured at the present value of the lease payments that are not paid at the commencement date, discounted using the Group's incremental borrowing rate.

The Group determines its incremental borrowing rate by obtaining interest rates from external financing sources that reflects the terms of the lease and type of the asset leased.

Lease payments included in the measurement of the lease liability comprise the following:

- fixed payments, including in-substance fixed payments;
- variable lease payments that depend on an index or a rate, initially measured using the index or rate as at the commencement date:
- amounts expected to be payable under a residual value guarantee; and
- exercise price under a purchase option that the Group is reasonably certain to exercise, lease payments in an optional renewal period if the Group is reasonably certain to exercise an extension option, and penalties for early termination of a lease unless the Group is reasonably certain not to terminate early.

The lease liability is measured at amortised cost using the effective interest method. It is remeasured when there is a change in future lease payments arising from a change in an index or rate, if there is a change in the Group's estimate of the amount expected to be payable under a residual value guarantee, if the Group changes its assessment of whether it will exercise a purchase, extension or termination option or if there is a revised in —substance fixed lease payment.

When the lease liability is remeasured in this way, a corresponding adjustment is made to the carrying amount of the right-of-use asset, or is recorded in the statement of profit and loss if the carrying amount of the right-of-use asset has been reduced to zero. The Group presents right-of-use assets and lease liabilities separately on the face of the balance sheet.

#### **Short-term leases**

The Group has elected not to recognise right-of-use assets and lease liabilities for short-term leases. The Group recognises the lease payments associated with these leases as an expense on a straight-line basis over the lease term.

#### Assets leased out

When the Group acts as a lessor, it determines at lease inception whether each lease is a finance lease or an operating lease. To classify each lease, the Group makes an overall assessment of whether the lease transfers substantially all of the risks and rewards incidental to ownership of the underlying asset. If this is the case, then the lease is a finance lease; if not, then it is an operating lease. As part of this assessment, the

### NOTES TO CONSOLIDATED FINANCIAL STATEMENTS FOR THE YEAR ENDED MARCH 31, 2021 (Contd.)

(All amounts are in crores of Indian Rupees, except share data and as stated)

Group considers certain indicators such as whether the lease is for the major part of the economic life of the asset.

The Group recognises lease payments received under operating leases as income on a straight-line basis over the lease term as part of 'other operating revenue' or 'Other income'.

#### 8. Financial instruments

#### 8.1 Recognition and initial measurement:

Trade receivables are initially recognised when they are originated.

All other financial assets and financial liabilities are recognized when the Group becomes a party to the contractual provisions of the financial instrument and are measured initially at fair value adjusted for transaction costs, except for those carried at fair value through profit and loss which are measured initially at fair value.

The 'trade payable' is in respect of the amount due on account of goods purchased in the normal course of business. They are recognised at their transaction and services availed value if the transaction does not contain significant financing component.

#### 8.2 Financial assets

## 8.2.1 Classification and subsequent measurement of financial assets:

For the purpose of subsequent measurement, financial assets are classified and measured based on the entity's business model for managing financial asset and contractual cash flow characteristics of financial asset at:

- a. Those to be measured at Fair value through other comprehensive Income (FVTOCI)
- Those to be measured at Fair value through profit and loss (FVTPL) and;
- c. Those measured at amortised cost.

#### a. Financial assets at amortised cost

Includes assets that are held within a business model where objective is to hold financial assets to collect contractual cash flows and contractual terms gives rise on specified dates to cash flows that are solely payments of principal and interest on principal amount outstanding.

These assets are measured subsequently at amortised cost using the effective interest method. Interest income, foreign exchange gains and losses, if any and impairment are recognised in the statement of profit and loss. Any gain or loss

on de-recognition is recognised in statement of profit and loss.

## b. Financial assets at Fair Value Through Other Comprehensive Income

Includes assets that are held within a business model where objective is both collecting contractual cash flows and selling financial assets along with contractual terms giving rise on specified dates to cash flows that are solely payments of principal and interest on principal amount outstanding. The Group has made an irrevocable election to present in other comprehensive income changes in fair value of an investment in an equity instrument that is not held for trading. This selection is made on an instrument-by instrument basis.

These assets are subsequently measured at fair value. Dividends are recognised as income in the statement of profit and loss unless it clearly represents a recovery of part of cost of the investment. Other net gains and losses are recognised in OCI and are not reclassified to the statement of profit and loss.

The fair values of financial assets in this category are determined by reference to active market transactions or using a valuation technique where no active market exists.

## Financial assets at Fair Value Through Profit and Loss

Financial assets at FVTPL include financial assets that are designated at FVTPL upon initial recognition and financial assets that are not measured at amortised cost or FVTOCI. All derivative financial instruments fall into this category, except for those designated and effective as hedging instruments, for which the hedge accounting requirements apply. Assets in this category are measured at fair value with gains or losses recognized in the statement of profit and loss. The fair values of financial assets in this category are determined by reference to active market transactions or using a valuation technique where no active market exists.

The loss allowance in respect of FVTPL at each reporting period is evaluated based on expected credit losses for next 12 months and credit risk exposure. The Group also measures loss allowance for financial instrument at an amount equal to lifetime expected credit losses if the credit risk on that financial instrument has increased significantly since initial recognition. The allowance shall be recognised in statement of profit and loss.

(All amounts are in crores of Indian Rupees, except share data and as stated)

## 8.2.2 Derivative financial instruments and hedge accounting

Derivative financial instruments are accounted for at FVTPL except for derivatives designated as hedging instruments in cash flow hedge relationships, which require a specific accounting treatment. To qualify for hedge accounting, the hedging relationship must meet several strict conditions with respect to documentation, probability of occurrence of the hedged transaction and hedge effectiveness. These arrangements have been entered into to mitigate currency exchange risk arising from certain legally binding sales and purchase orders denominated in foreign currency. For the reporting periods under review, the Group has not designated any forward currency contracts as hedging instruments.

#### 8.2.3 De-recognition of financial assets

A financial asset is derecognised only when;

- The Group has transferred the rights to receive cash flows from the financial asset or
- b. The Group retains the contractual rights to receive the cash flows of the financial asset, but expects a contractual obligation to pay the cash flows to one or more recipients.

Where entity has transferred an asset, the Group examines and assesses whether it has transferred substantially all risk and rewards of ownership of financial asset. In such cases, financial asset is derecognised. Where entity has not transferred substantially all risks and rewards of ownership of financial asset, such financial asset is not derecognised.

Where the entity has neither transferred a financial asset nor retains substantially all risk and rewards of ownership of the financial asset, the financial asset is derecognised, if the Group has not retained control of the financial asset. Where the Group retains control of the financial asset, the same is continued to be recognised to the extent of continuing involvement in the financial asset.

#### 8.3 Financial Liabilities

#### 8.3.1 Classification of financial liabilities

Financial liabilities are classified, at initial recognition, as financial liabilities at fair value through profit and loss or at amortised cost. The Group's financial liabilities include borrowings, trade and other payables and derivative financial instruments.

#### 8.3.2 Subsequent measurement

Financial liabilities are measured subsequently at amortised cost using the effective interest method except for derivatives and financial liabilities designated at FVTPL, which are carried subsequently at fair value with gains or losses recognized in the statement of profit and loss.

Financial guarantee contracts issued by the Group are those contracts that require a payment to be made to reimburse the holder for a loss it incurs because, the specified debtor fails to make a payment when due in accordance with the terms of a debt instrument. Financial guarantee contracts are recognised initially as a liability at fair value, adjusted for transaction costs that are directly attributable to the issuance of the guarantee. Subsequently, the liability is measured at the higher of the amount of loss allowance determined as per impairment requirements of Ind-AS 109 and the amount recognised less cumulative amortisation.

All interest-related charges and, if applicable, changes in an instrument's fair value that are reported in the statement of profit and loss are included within finance costs or finance income.

#### 8.3.3 De-recognition

A financial liability is de-recognised when the obligation under the liability is discharged or cancelled or has expired. When an existing financial liability is replaced by another from the same lender on substantially different terms, or the terms of an existing liability are substantially modified, such an exchange or modification is treated as the de-recognition of the original liability and the recognition of a new liability. The difference in the respective carrying amounts is recognised in the statement of profit and loss.

#### 8.4 Offsetting

Financial assets and financial liabilities are offset and the net amount presented in the balance sheet when, and only when, the Group currently has a legally enforceable right to set off the amounts and it intends either to settle them on a net basis or to realise the asset and settle the liability simultaneously.

#### 9. Impairment

#### a. Impairment of financial instruments

The Group recognise loss allowance for expected credit loss on financial assets measured at amortised cost.

At each reporting date, the Group assesses whether financial assets carried at amortised cost are credit impaired. A financial asset is 'credit impaired' when one or more events that have a detrimental impact on the estimated future cash flows of the financial asset have occurred.

Evidence that a financial asset is credit - impaired includes the following observable data:

- significant financial difficulty;
- a breach of contract such as a default or being past due;

#### NOTES TO CONSOLIDATED FINANCIAL STATEMENTS FOR THE YEAR ENDED MARCH 31, 2021 (Contd.) (All amounts are in crores of Indian Rupees, except share data and as stated)

the restructuring of a loan or advance by the

- Group on terms that the Group would not consider otherwise:
- it is probable that the borrower will enter bankruptcy or other financial reorganisation;
- the disappearance of an active market for a security because of financial difficulties.

Loss allowances for trade receivables are measured at an amount equal to lifetime expected credit losses. Lifetime expected credit losses are credit losses that result from all possible default events over expected life of financial instrument.

The maximum period considered when estimating expected credit losses is the maximum contractual period over which the Group is exposed to credit

When determining whether the credit risk of a financial asset has increased significantly since initial recognition and when estimating expected credit losses, the Group considers reasonable and supportable information that is relevant and available without undue cost or effort. This includes both quantitative and qualitative information and analysis, based on the Group's historical experience and informed credit assessment and including forward looking information. The Group assumes that credit risk on a financial asset has increased significantly if it is past due.

The Group considers a financial asset to be in default when:

- the recipient is unlikely to pay its credit obligations to the Group in full, without recourse by the Group to actions such as realising security (if any is held); or
- the financial asset is past due.

#### 9.1.1 Measurement of expected credit losses

Expected credit losses are a probability weighted estimate of credit losses. Credit losses are measured as the present value of all cash shortfalls (i.e. the difference between the cash flows due to the Group in accordance with the contract and the cash flows that the Group expects to receive).

#### 9.1.2 Presentation of allowance for expected credit losses in the balance sheet

Loss allowances for financial assets measured at amortised cost are deducted from gross carrying amount of the assets.

#### 9.1.3 Write-off

The gross carrying amount of a financial asset is written off (either partially or in full) to the extent that there is no realistic prospect of recovery. This is generally the case when the Group determines that the debtor does not have assets or sources of income that could generate sufficient cash flows to repay the amounts subject to the write off. However, financial assets that are written off could still be subject to enforcement activities in order to comply with the Group's procedures for recovery of amounts due.

#### Impairment of non-financial assets

The Group's non-financial assets, other than inventories and deferred tax assets, are reviewed at each reporting date to determine whether there is any indication of impairment. If any such indication exists, then the asset's recoverable amount is estimated. Goodwill is tested annually for impairment.

For impairment testing, assets that do not generate independent cash inflows are grouped together into cash-generating units (CGUs). Each CGU represents the smallest group of assets that generates cash inflows that are largely independent of the cash inflows of other assets or CGUs. Goodwill arising from a business combination is allocated to CGUs or groups of CGUs that are expected to benefit from the synergies of the combination.

The recoverable amount of a CGU (or an individual asset) is the higher of its value in use and its fair value less costs to sell. Value in use is based on the estimated future cash flows, discounted to their present value using a pre-tax discount rate that reflects current market assessments of the time value of money and the risks specific to the CGU (or the asset).

The Group's corporate assets (e.g., central office building for providing support to various CGUs) do not generate independent cash inflows. To determine impairment of a corporate asset, recoverable amount is determined for the CGUs to which the corporate asset belongs.

An impairment loss is recognised if the carrying amount of an asset or CGU exceeds its estimated recoverable amount. Impairment losses are recognised in the statement of profit and loss. Impairment loss recognised in respect of a CGU is allocated first to reduce the carrying amount of any goodwill allocated to the CGU, and then to reduce the carrying amounts of the other assets of the CGU (or group of CGUs) on a pro rata basis.

An impairment loss in respect of goodwill is not subsequently reversed. In respect of other assets for which impairment loss has been recognised in prior periods, the Group reviews at each reporting

(All amounts are in crores of Indian Rupees, except share data and as stated)

date whether there is any indication that loss has decreased or no longer exists. An impairment loss is reversed if there has been a change in estimates used to determine recoverable amount. Such a reversal is made only to an extent that asset's carrying amount does not exceed carrying amount that would have been determined, net of depreciation/ amortisation, if no impairment loss was recognised.

#### 10. Income taxes

Income tax comprises current and deferred tax. It is recognised in the statement of profit and loss except to the extent that it relates to a business combination or to an item recognised directly in equity or in other comprehensive income.

Current tax comprises the expected tax payable or receivable on the taxable income or loss for the year and any adjustment to the tax payable or receivable in respect of previous years. The amount of current tax reflects the best estimate of the tax amount expected to be paid or received after considering the uncertainty, if any, related to income taxes. Calculation of current tax is based on tax rates in accordance with tax laws that have been enacted or substantively enacted by the end of the reporting period. Current tax assets and current tax liabilities are offset only if there is a legally enforceable right to set off the recognised amounts, and it is intended to realise the asset and settle the liability on a net basis or simultaneously.

Deferred tax is recognised in respect of temporary difference between carrying amount of assets and liabilities for financial reporting purposes and corresponding amounts used for tax purposes. Deferred tax is also recognised in respect of carried forward tax losses and tax credits. Deferred tax is not recognised for:

- temporary differences arising on the initial recognition of assets or liabilities in a transaction that is not a business combination and that affects neither accounting nor taxable profit or loss at the time of the transaction;
- taxable temporary differences arising on the initial recognition of goodwill.

Deferred tax assets are recognised to the extent that it is probable that future taxable profits will be available against which they can be used. The existence of unused tax losses is strong evidence that future taxable profit may not be available. Therefore, in case of a history of recent losses, the Group recognises a deferred tax asset only to the extent that it has sufficient taxable temporary differences or there is convincing other evidence that sufficient taxable profit will be available against which such deferred tax asset can be realised. Deferred tax assets – unrecognised/

recognised, are reviewed at each reporting date and are recognised/ reduced to an extent that it is probable/ no longer probable respectively that related tax benefit will be realised.

Deferred tax assets include Minimum Alternate Tax (MAT) paid in accordance with the tax laws in India, which is likely to give future economic benefits in the form of availability of set off against future income tax liability.

Deferred tax is measured at the tax rates that are expected to apply to the period when the asset is realised or the liability is settled, based on the laws that have been enacted or substantively enacted by the reporting date. The measurement of deferred tax reflects the tax consequences that would follow from the manner in which the Group expects, at the reporting date, to recover or settle the carrying amount of its assets and liabilities.

Deferred tax assets and liabilities are offset if there is a legally enforceable right to offset current tax liabilities and assets, and they relate to taxes levied by same tax authority on same taxable entity, or on different tax entities, but they intend to settle such tax liabilities and assets on net basis or its tax assets and liabilities will be realised simultaneously.

# 11. Post-employment benefits and short-term employee benefits

#### 11.1 Short term employee benefit obligations:

Short term employee benefit obligations are those that are expected to be settled within 12 months after end of reporting period. They are recognised up to end of the reporting period at amounts expected to be paid at the time of settlement.

With respect to bonus, the Group recognises a liability and an expense for bonus. The Group recognises a provision where contractually obliged or where there is a past practice that has created a constructive obligation.

#### 11.2 Other long term employee benefit obligations:

These obligations represent liability towards compensated absences that are not expected to be settled wholly within a period of 12 months after end of the period in which the employees render the related service. They are, therefore, recognised and provided for at the present value of expected future payments to be made in respect of services provided by employee up to the end of reporting period using the projected unit credit method. The benefits are discounted using the market yields at the end of the reporting period that have terms approximating to the terms of the related obligation.

### NOTES TO CONSOLIDATED FINANCIAL STATEMENTS FOR THE YEAR ENDED MARCH 31, 2021 (Contd.)

(All amounts are in crores of Indian Rupees, except share data and as stated)

The obligations are presented as current liabilities in balance sheet if entity does not have an unconditional right to defer settlement for at least 12 months after reporting period, regardless of when the actual settlement is expected to occur.

#### 11.3 Post-employment obligation:

The Group operates the post-employment schemes comprising of defined benefit and contribution plans such as gratuity and group terminal benefit plan, provident fund contributions for its eligible employees.

#### 11.3.1 Gratuity/ group terminal benefit plan:

The liability or asset recognised in the balance sheet in respect of these defined benefit obligation is the present value of the defined benefit obligation at the end of the reporting period less the fair value of plan assets. The defined benefit obligation is calculated annually by an Independent actuary using projected unit credit method. The present value of defined benefit obligation is determined by discounting the estimated future cash outflows by reference to market yields at the end of reporting period on the government bonds that have terms approximating to the terms of the related obligation.

The net interest cost is calculated by applying the discount rate to the net balance of the defined benefit obligation and the fair value of plan assets. The cost is included in employee benefit expenses in the statement of profit and loss. Re-measurement gains and losses arising from experience adjustments and changes in actuarial assumptions are recognised in the period in which they occur, directly in other comprehensive income. They are included in retained earnings in the statement of changes in equity and in the balance sheet. Changes in present value of the defined benefit obligation resulting from plan amendment or curtailment are recognised immediately in the statement of profit and loss.

#### 11.3.2 Provident Fund:

The eligible employees of the Group are entitled to receive benefits in respect of provident fund, partly a defined benefit obligation and partly a defined contribution plan, in which both employees and the Group make monthly contributions at a specified percentage of the covered employee's salary. The provident fund contributions are made partly to employee provident fund organisation and partly to an irrevocable trust set up by the Group. The Group is liable for annual contributions and any shortfall in the fund assets based on the Government specified minimum rates of return and recognises such contributions and shortfall, if any, as an expense in the year in which it is incurred.

#### 12. Provisions and contingent liabilities

#### 12.1 Provisions:

A provision is recognised if, as a result of a past event, the Group has a present legal or constructive obligation that can be estimated reliably, and it is probable that an outflow of economic benefits will be required to settle the obligation. Provisions are determined by discounting the expected future cash flows (representing the best estimate of the expenditure required to settle the present obligation at the balance sheet date) at a pre-tax rate that reflects current market assessments of the time value of money and the risks specific to the liability. The unwinding of the discount is recognised as finance cost. Expected future operating losses are not provided for.

#### 12.1.1 Provision for warranties

A provision for warranties is recognised when the underlying products or services are sold. The provision is based on technical evaluation, historical warranty data and a weighing of all possible outcomes by their associated probabilities.

#### 12.1.2 Onerous contract

A contract is considered to be onerous when the expected economic benefits to be derived by the Group from the contract are lower than the unavoidable cost of meeting its obligations under the contract. The provision for an onerous contract is measured at the present value of the lower of the expected cost of terminating the contract and the expected net cost of continuing with the contract. Before such a provision is made, the Group recognises any impairment loss on the assets associated with that contract.

#### 12.2 Contingent liabilities:

Whenever there is possible obligation that arises from past events and whose existence will be confirmed only by the occurrence or non-occurrence of one or more uncertain future events not wholly within the control of the entity or a present obligation that arises from past events but is not recognised because (a) it is not probable that an outflow of resources embodying economic benefits will be required to settle the obligation; or (b) the amount of the obligation cannot be measured with sufficient reliability are considered as contingent liability.

#### 12.3 Contingent assets:

The Group does not recognise contingent assets. These are assessed continually to ensure that the developments are appropriately disclosed in these consolidated financial statements.

(All amounts are in crores of Indian Rupees, except share data and as stated)

#### 13. Earnings per share

Basic earnings per share are calculated by dividing the net profit or loss for the period attributable to equity shareholders by the weighted average number of equity shares outstanding during the period. The weighted average number of equity shares outstanding during the period is adjusted for events including a bonus issue, bonus element in a rights issue to existing shareholders, share split and reverse share split (consolidation of shares).

For the purpose of calculating diluted earnings per share, the net profit or loss for the period attributable to equity shareholders and the weighted average number of shares outstanding during the period are considered for the effects of all dilutive potential equity shares.

## Cash and cash equivalents and cash flow statement

Cash and cash equivalents comprise cash on hand and demand deposits, together with other shortterm, highly liquid investments maturing within three months from the date of acquisition and which are readily convertible into cash and which are subject to only an insignificant risk of changes in value.

Cash flows are reported using the indirect method, whereby profit/ (loss) before extraordinary items and tax is appropriately classified for the effects of transactions of non-cash nature and any deferrals or accruals of past or future receipts or payments. In cash flow statement, cash and cash equivalents include cash in hand, balances with banks in current accounts and other short-term, highly liquid investments maturing within three months from the date of acquisition.

#### 15 Segment reporting

Operating segments are defined as components of an enterprise for which discrete financial information is available that is evaluated regularly by the chief operating decision maker, in deciding how to allocate resources and assessing performance.

The Group is primarily engaged in manufacture and sale of bolts and nuts, water pumps, sintered products, cold extruded components, hot and warm forged parts, radiator caps and other parts which largely have applications primarily in automobile industry and thus the Group has only one reportable segment in products and services.

The segment information with respect to geographic segments have been provided in these consolidated financial statements.

#### 16 Government grants

Government grants and subsidies are recognised when there is reasonable assurance that the conditions attached to them will be complied and grant/subsidy will be received. Government grants relating to income are deferred and recognized in the statement of profit and loss over the period necessary to match them with the costs that they intended to compensate and presented in other operating revenues. Grants that compensate the Group for expenses incurred are recognised in the statement of profit and loss as other operating revenue on a systematic basis in the periods in which such expenses are recognised.

# 17 Foreign currency transactions and foreign operations

#### Foreign currency transactions

In preparing consolidated financial statements, transactions in currencies other than Group's functional currency (i.e. foreign currencies) are recognised at rates of exchange prevailing on date of transactions or an average rate if average rate approximates actual rate at the date of the transaction. Monetary assets and liabilities denominated in foreign currencies are translated into the functional currency at exchange rate at the reporting date. Non-monetary assets and liabilities that are measured at fair value in a foreign currency are translated into functional currency at exchange rate when fair value was determined. Non-monetary assets and liabilities that are measured based on historical cost in a foreign currency are translated at exchange rate at the date of the transaction. Exchange differences are recognised in statement of profit and loss.

#### Foreign operations

The assets and liabilities of foreign operations (subsidiaries, associates, joint arrangements, branches) including goodwill and fair value adjustments arising on acquisition, are translated into ₹ the functional currency of the Group, at the exchange rates at the reporting date. The income and expenses of foreign operations are translated into ₹ at the exchange rates at the dates of the transactions or an average rate if the average rate approximates the actual rate at the date of the transaction.

Foreign currency translation differences are recognised in OCI and accumulated in equity (as exchange differences on translating the financial statements of a foreign operation), except to the extent that the exchange differences are allocated to NCI.

NOTES TO CONSOLIDATED FINANCIAL STATEMENTS FOR THE YEAR ENDED MARCH 31, 2021 (Contd.)

(All amounts are in crores of Indian Rupees, except share data and as stated)

#### 18 Borrowing costs

Borrowing costs directly attributable to the acquisition, construction or production of a qualifying asset are capitalised during the period of time that is necessary to complete and prepare the asset for its intended use or sale. Other borrowing costs are expensed in the period in which they are incurred under finance costs. Borrowing cost also includes exchange differences to the extent regarded as an adjustment to interest costs.

#### 4. Recent pronouncements

On March 24, 2021, the Ministry of Corporate Affairs ("MCA") through a notification, amended Schedule III of the Companies Act, 2013. The amendments revise Division I, II and III of Schedule III and are applicable from April 1, 2021. These are primarily disclosure related amendments and the Group is in the process of evaluating the potential implications, if any, upon adoption.

#### 5 a) Property, plant and equipment

Gross block	Freehold land	Buildings	Plant and equip- ment	Furniture and fixtures	Office equip- ments	Vehicles	Total
As at April 1, 2019	43.18	324.87	1,627.68	10.00	28.18	8.68	2,042.59
Additions	-	54.04	281.15	1.12	3.23	0.82	340.36
Disposals	-	-	(4.40)	(0.13)	(0.69)	(0.02)	(5.24)
Exchange difference on translation of foreign operations	-	2.03	6.61	0.07	0.12	0.01	8.84
As at March 31, 2020	43.18	380.94	1,911.04	11.06	30.84	9.49	2,386.55
Additions	-	8.85	170.84	1.54	1.77	1.59	184.59
Disposals	(0.40)	(0.39)	(3.30)	(0.02)	(0.05)	(1.06)	(5.22)
Exchange difference on translation of foreign operations	-	2.19	8.94	0.11	0.17	0.01	11.42
As at March 31, 2021	42.78	391.59	2,087.52	12.69	32.73	10.03	2,577.34
Accumulated depreciation							
As at April 1, 2019	-	29.04	390.73	2.98	13.44	2.58	438.77
For the year	-	13.79	140.78	0.98	3.89	1.08	160.52
Disposals	-	-	(2.46)	(0.07)	(0.59)	(0.01)	(3.13)
Exchange difference on translation of foreign operations	-	0.25	2.17	0.03	0.05	0.01	2.51
As at March 31, 2020	-	43.08	531.22	3.92	16.79	3.66	598.67
For the year	-	14.68	149.74	1.08	3.80	1.09	170.39
Disposals	-	(0.16)	(1.55)	(0.02)	(0.04)	(0.64)	(2.41)
Exchange difference on translation of foreign operations*	-	0.32	3.23	0.06	0.06	0.00	3.67
As at March 31, 2021	-	57.92	682.64	5.04	20.61	4.11	770.32
Net block							
As at March 31, 2020	43.18	337.86	1,379.82	7.14	14.05	5.83	1,787.88
As at March 31, 2021	42.78	333.67	1,404.88	7.65	12.12	5.92	1,807.02
* Amount less than ₹ 0.01							
b) Capital work-in-progress							
As at March 31, 2020	-	18.98	75.76	0.01	0.03	-	94.78
As at March 31, 2021	-	26.86	91.98	-	-	-	118.84

a) Plant and equipment includes net block of assets leased out amounting to ₹ 6.13 (March 31, 2020 : ₹ 7.94).

5

b) Refer note 15 for assets pledged as securities for borrowings.

c) Refer note 35(c) for capital commitments.

d) Freehold land pending registration: ₹ 2.56 (March 31, 2020: ₹ 2.56)

# NOTES TO CONSOLIDATED FINANCIAL STATEMENTS FOR THE YEAR ENDED MARCH 31, 2021 (Contd.) (All amounts are in crores of Indian Rupees, except share data and as stated)

#### 5 c) Investment property

Gross block	Land	Building	Total
As at April 1, 2019	2.72	7.02	9.74
Additions	-	-	-
Disposals	-	-	-
Exchange difference on translation of foreign operations	-	0.32	0.32
As at March 31, 2020	2.72	7.34	10.06
Additions	-	-	-
Disposals	-	-	-
Exchange difference on translation of foreign operations	-	0.34	0.34
As at March 31, 2021	2.72	7.68	10.40
Accumulated depreciation			
As at April 1, 2019	-	1.30	1.30
For the year	-	0.42	0.42
Disposals	-	-	-
Exchange difference on translation of foreign operations	-	0.07	0.07
As at March 31, 2020	-	1.79	1.79
For the year	-	0.35	0.35
Disposals	-	-	-
Exchange difference on translation of foreign operations	-	0.10	0.10
As at March 31, 2021	-	2.24	2.24
Net block			
As at March 31, 2020	2.72	5.55	8.27
As at March 31, 2021	2.72	5.44	8.16

#### Notes:

#### 1. Information regarding income and expenditure of investment property

Particulars	Year ended March 31, 2021	Year ended March 31, 2020
Rental income from the investment property	1.22	1.56
Less: Expenses that Contribute to the rental income (including repairs and maintenance)	(0.01)	(0.01)
Profit before depreciation	1.21	1.55
Less: Depreciation	(0.35)	(0.42)
Profit from investment property	0.86	1.13

<sup>2.</sup> The fair value of investment property is not significant and accordingly related disclosures have not been made in these consolidated financial statements.

# NOTES TO CONSOLIDATED FINANCIAL STATEMENTS FOR THE YEAR ENDED MARCH 31, 2021 (Contd.) (All amounts are in crores of Indian Rupees, except share data and as stated)

#### 5 d) Right of use assets

Gross block	Land under long term lease (in	Buildings ncluding land)	Total
As at April 1, 2019	71.82	37.23	109.05
Additions	4.86	-	4.86
Disposals	-	-	-
As at March 31, 2020	76.68	37.23	113.91
Additions	0.50	0.86	1.36
Disposals	-	-	-
Other adjustments (lease modification)	-	(0.67)	(0.67)
Exchange difference on translation of foreign operations	0.57	-	0.57
As at March 31, 2021	77.75	37.42	115.17
Accumulated amortisation As at April 1, 2019 For the year	0.79	- 7.24	8.03
Disposals	-	-	-
As at March 31, 2020 For the year	<b>0.79</b> 1.28	<b>7.24</b> 6.73	8.03 8.01
Disposals	-	-	-
Exchange difference on translation of foreign operations	0.02	0.05	0.07
As at March 31, 2021	2.09	14.02	16.11
Net block			
As at March 31, 2020	75.89	29.99	105.88
As at March 31, 2021	75.66	23.40	99.06

# NOTES TO CONSOLIDATED FINANCIAL STATEMENTS FOR THE YEAR ENDED MARCH 31, 2021 (Contd.) (All amounts are in crores of Indian Rupees, except share data and as stated)

## 5 e) Goodwill and Other Intangible assets

Gross block	Goodwill	Other intangible assets - Software	Total
As at April 1, 2019	3.34	5.96	9.30
Additions	-	0.02	0.02
Disposals	-	-	-
Exchange difference on translation of foreign operations	-	0.05	0.05
As at March 31, 2020	3.34	6.03	9.37
Additions	-	0.10	0.10
Disposals	-	(0.01)	(0.01)
Exchange difference on translation of foreign operations	-	(0.06)	(0.06)
As at March 31, 2021	3.34	6.06	9.40
Accumulated amortisation			
As at April 1, 2019	-	0.89	0.89
For the year	-	0.95	0.95
Disposals	-	-	-
Exchange difference on translation of foreign operations	-	0.04	0.04
As at March 31, 2020	-	1.88	1.88
For the year	-	0.94	0.94
Disposals	-	(0.01)	(0.01)
Exchange difference on translation of foreign operations	-	(0.15)	(0.15)
As at March 31, 2021	-	2.66	2.66
Net block			
As at March 31, 2020	3.34	4.15	7.49
As at March 31, 2021	3.34	3.40	6.74

## 5 f) Intangible assets under development

Particulars	Software	Total
As at April 1, 2020	-	-
Additions	0.47	0.47
Disposals	-	-
As at March 31, 2021	0.47	0.47

			As at March 31, 2021	As at March 31, 2020
6		n-current Investments		
	I)	Investments measured at fair value through other comprehensive income		
		Investments in equity instruments		
		(i) Quoted		
		a) 75,000 (March 31, 2020: 75,000) fully paid equity shares of ₹ 2/- each in Housing Development Finance Corporation Limited, Mumbai	18.74	12.25
		b) 2,500 (March 31, 2020: 2,500) fully paid equity shares of ₹ 2/- each in HDFC Bank Limited, Mumbai	0.37	0.22
		c) 20,439 (March 31, 2020: 20,439) fully paid equity shares of ₹ 10/- each in IDBI Bank Limited, Mumbai	0.08	0.04
		d) 6,188 (March 31, 2020: 6,188) fully paid equity shares of ₹ 5/- each in India Nippon Electricals Limited, Chennai	0.23	0.12
		e) 7,800 (March 31, 2020: 7,800) fully paid equity shares of ₹ 10/- each in Sundaram Brake Linings Limited, Chennai	0.27	0.12
			19.69	12.75
		(ii) Unquoted		
		a) 1,25,000 (March 31, 2020: 1,25,000) equity shares of ₹ 10/- each in Madras Engineering Industries Private Limited, Chennai	25.75	14.51
			25.75	14.51
		Total of (I)	45.44	27.26
	II)	Investments measured at cost		
		(A) Investment in venture capital fund		
		<ul> <li>a) 168 units (March 31, 2020: 168 units) of ₹ 100/- each in the ICICI Emerging Sectors Fund, Bengaluru **</li> </ul>	-	
		(B) Other investments	-	
		a) 35 (March 31, 2020: 35) equity shares of ₹ 100/- each (₹ 65/- paid-up) in The Adyar Property Holding Co. Limited aggregating to ₹ 2,275/-	-	-
		(extent of holding 1.09%) **		
		<ul> <li>b) Capital Contribution in PGSD engineering LLP, New Delhi (extent of holding - 19%)**</li> </ul>	-	-
			-	
		Total of (II)	-	-
	III)	Investments measured at fair value through statement of profit or loss		
		Investments in equity instruments		
		Unquoted		
		(i) Power generation companies*		
		a) 12,935 (March 31, 2020: 12,935) Class A equity shares of ₹ 10/- each and 2,84,169 (March 31, 2020: 2,84,169) Class B equity shares of ₹ 10/- each in PPS Enviro Power Private Limited., Hyderabad, less impairment loss of ₹ 1.19 (March 31, 2020 - ₹ 1.19)	-	-
		b) 23,85,762 (March 31, 2020: 23,85,762) equity shares of ₹ 10/- each in Clarion Wind Farm Private Limited, Chennai	2.39	2.39
		c) 12,28,233 (March 31, 2020: 12,28,233) Class A equity shares of ₹ 10/each in Beta Wind Farm Private Limited, Chennai	2.33	2.33

# NOTES TO CONSOLIDATED FINANCIAL STATEMENTS FOR THE YEAR ENDED MARCH 31, 2021 (Contd.) (All amounts are in crores of Indian Rupees, except share data and as stated)

			As at March 31, 2021	As at March 31, 2020
6	Non-cur	rent Investments (Contd.)		
	d)	11,00,000 (March 31, 2020: 11,00,000) equity shares of ₹ 10/- each in Gayatri Green Power Limited, Chennai	1.10	1.10
	e)	6,42,306 (March 31, 2020: 7,17,306) equity shares of ₹ 10/- each in Watsun Infra Build Private Limited, Ahmedabad	0.63	0.71
	f)	1,70,000 (March 31, 2020: 1,70,000) equity shares of ₹ 10/- each in MMS Steel and Power Private Limited, Chennai	0.17	0.17
	g)	2,13,100 (March 31, 2020: 2,13,100) equity shares of ₹ 10/- each in Nagai Power Private Limited, Hyderabad	0.21	0.21
	h)	31,000 (March 31, 2020: 98,000) equity shares of ₹ 10/- each in Clean Switch India Private Limited, Hyderabad	0.03	0.09
	i)	55,000 (March 31, 2020: 42,000) Class B equity shares of ₹ 10/- each in Clean Switch India Private Limited, Hyderabad	0.06	0.04
	j)	4,85,574 (March 31, 2020: 4,85,574) Class B equity shares of ₹ 10/each in Gamma Green Power Private Limited, Chennai	0.49	0.49
		*The right to sell / transfer these shares are subject to terms and conditions of respective shareholder agreement.		
	(ii) O	ther investments		
	М	51,00,000 (March 31, 2020: 3,51,00,000) equity shares of ₹ 1/- each in adural Trans Carrier Limited, Chennal (extent of holding -19.5%), less: pairment loss of ₹ 2.37 (March 31, 2020: ₹ 2.37)	1.14	1.14
	(iii)In	vestments in preference shares		
	U	nquoted		
		17,391 (March 31, 2020: Nil) Series A compulsorily convertible preference lares of ₹ 345/- each in Ki Mobility Solutions Private Limited, Madurai	7.50	-
		Total of (III)	16.05	8.67
		Total of (I+II+III)	61.49	35.93

<sup>\*\*</sup> Amount less than ₹ 0.01

#### **Current Investments**

# Investments measured at fair value through statement of profit or loss Investments in equity instruments

#### Quoted

a)	1,320 (March 31, 2020: 1,320) equity Shares of $\overline{\ }$ 1/- each fully paid up in State Bank of India	0.05	0.03
b)	1 (March 31, 2020: 1) equity Share of ₹ 5/- each fully paid up in Maruti Suzuki India Limited, New Delhi $^{\star\star}$	0.00	0.00
c)	1,000 (March 31, 2020: 1,000) equity shares of $\overline{\ }$ 2/- each, fully paid up in Sterling Tools Limited	0.02	0.01
d)	83 (March 31, 2020: 83) equity shares of ₹ 10/- each, fully paid up in Lakshmi Precision Screws Limited **	0.00	0.00
e)	500 (March 31, 2020: 500) equity shares of ₹ 2/- each, fully paid up in Simmonds-Marshall Limited **	0.00	0.00
f)	50 (March 31, 2020: 50) equity shares of ₹ 2/- each, fully paid up in Bharat Forge Limited **	0.00	0.00

(All amounts are in crores of Indian Rupees, except share data and as stated)

		As at March 31, 2021	As at March 31, 2020
Curre	nt Investments (Contd.)		
g)	13,900 (March 31, 2020: 13,900) equity shares of $\overline{\ }$ 10/- each, fully paid up in Sundaram Brake Linings Limited	0.49	0.22
h)	1,994 (March 31, 2020: 1,994) equity shares of $\overline{\ }$ 5/- each, fully paid up in Sundaram Clayton Limited	0.61	0.30
i)	1,994 (March 31, 2020: 1,994) equity shares of $\overline{\mathtt{<}}$ 5/- each, fully paid up in WABCO-INDIA Limited	1.32	1.22
j)	2,952 (March 31, 2020: 2,952) equity shares of $\stackrel{?}{\scriptstyle <}$ 10/- each, fully paid up in India Motor Parts and Accessories Limited	0.20	0.14
	Total	2.69	1.92
**	Amount less that ₹ 0.01		
Ag	gregate amount of quoted investments and market value thereof	22.38	14.67
Ag	gregate value of unquoted investments	41.80	23.18
Ag	gregate amount of impairment in value of investments	3.56	3.56

		As at March	As at March 31, 2021		, 2020
		Non-current	Current	Non-current	Current
7	Loans				
	(Unsecured considered good, unless otherwise stated)				
	Loans to employees	1.51	0.45	1.63	0.44
		1.51	0.45	1.63	0.44

The Group's exposure to credit risk and market risk are disclosed in note 34.

#### 8 Other financial assets

(Unsecured considered good, unless otherwise stated)

Security deposits	35.41	0.49	36.61	0.21
Derivative assets*	-	0.09	-	-
Advances recoverable	0.03	0.03	0.05	-
Unbilled revenue	-	3.94	-	3.35
Other receivables**	0.00	3.45	0.00	8.43
	35.44	8.00	36.66	11.99

<sup>\*</sup> This represents fair value of forward contracts entered with banks for the purpose of hedging receivable balances from export customers.

The Group's exposure to credit risk and market risk are disclosed in note 34.

<sup>\*\*</sup> Amount less than ₹ 0.01

# NOTES TO CONSOLIDATED FINANCIAL STATEMENTS FOR THE YEAR ENDED MARCH 31, 2021 (Contd.) (All amounts are in crores of Indian Rupees, except share data and as stated)

	As at March 31, 2021		As at Marc	h 31, 2020
	Non-current	Current	Non-current	Current
9 Other tax assets, net				
Advance income tax, net of provision	63.85	3.96	36.55	5.28
	63.85	3.96	36.55	5.28
10 Other assets				
(Unsecured considered good, unless otherwise stated)				
Prepaid expenses	1.25	12.41	1.31	11.99
Capital advance	25.21	-	42.12	-
Balance with statutory / government authorities	33.93	6.93	34.92	12.36
Export incentives and other receivables	-	23.10	-	34.32
Advances to suppliers	-	9.42	-	9.72
	60.39	51.86	78.35	68.39
			As at	As at
			March 31, 2021	March 31, 2020

	As at	As at
	March 31, 2021	March 31, 2020
11 Inventories		
(Valued at lower of cost and net realisable value)		
Raw materials and components (includes goods in transit of ₹ 15.90 (March 31, 2020: ₹ 17.86))	217.67	160.42
Work-in-progress	163.20	136.94
Finished goods (includes goods in transit of ₹ 2.27 (March 31, 2020 : ₹ Nil))	230.54	210.77
Stores and spares	25.22	22.18
Loose tools	37.72	39.31
	674.35	569.62
For the carrying value of inventories pledged as securities for borrowings, refer note 15		
12 Trade receivables		
Trade receivables considered good - unsecured	891.08	656.44
Less: Loss allowance	(5.45)	(5.41)
Net trade receivables	885.63	651.03
Of the above, trade receivables from related parties are as below:		
Total trade receivables from related parties (refer note 36)	47.62	26.61
Loss allowance	-	-
	47.62	26.61
Movement in loss allowance of trade receivables		
Opening balance	5.41	4.86
Amount written off	(0.62)	(4.86)
Loss allowance	0.66	5.41
Closing balance	5.45	5.41
The Group's exposure to credit risks and loss allowances related to trade		

receivables are disclosed in note 34.

(All amounts are in crores of Indian Rupees, except share data and as stated)

		As at	As at
		March 31, 2021	March 31, 2020
13 Cash and cash equivalents			
Balances with banks in current accounts		23.64	38.96
Deposits with maturity less than 3 months		1.07	1.61
Cash on hand		0.25	0.33
Total cash and cash equivalents	(A)	24.96	40.90
Other bank balances			
Earmarked balances with banks - dividend warrant accounts		4.04	4.45
Deposits with banks (maturity more than 3 months but less than 12 months)		10.30	1.14
Total bank balance other than cash and cash equivalents	(B)	14.34	5.59
Total (A)	+ (B)	39.30	46.49

Note: The disclosure regarding details of specified bank notes held and transacted during November 8, 2016 to December 30, 2016 has not been made in these consolidated financial statements, since the requirement does not pertain to the years presented.

The Group's exposure to credit risk and market risk are disclosed in note 34.

#### 14 Share capital and other equity

#### A Share capital

#### **Authorised**

25,00,00,000 (March 31, 2020: 25,00,00,000) equity shares of ₹ 1/- each	25.00	25.00
Issued, subscribed and fully paid-up		
21,01,28,370 (March 31, 2020: 21,01,28,370) equity shares of $\overline{}$ 1/- each fully paid-up	21.01	21.01
	21.01	21.01

## a) Reconciliation of shares outstanding at the beginning and at the end of the reporting period

	As at March 31, 2021		As at March 31,	2020
	No. of shares	Amount	No. of shares	Amount
Equity shares				
At the commencement and end of the year	21,01,28,370	21.01	21,01,28,370	21.01
b) Shares held by holding / ultimate holding company/associates				
Equity shares				
Equity shares of ₹ 1/- each fully paid-up held by T V Sundram Iyengar & Sons Private Limited, Madurai	5,33,12,000	5.33	5,33,12,000	5.33
<ul> <li>c) Shareholders holding more than 5% of the aggregate shares in the Compa</li> </ul>	ny			

o agg. oga.o o	,			
	Nos.	% holding	Nos.	% holding
Equity shares of ₹ 1/- each fully paidup held by				
T V Sundram Iyengar & Sons Private Limited, Madurai	5,33,12,000	25.37%	5,33,12,000	25.37%
Southern Roadways Private Limited, Madurai	5,07,73,280	24.16%	5,07,73,280	24.16%
HDFC Trustee Company Limited, Mumbai	1,42,59,000	6.79%	1,47,49,755	7.02%
Amansa Holdings Private Limited	1,18,13,069	5.62%	1,14,35,834	5.44%
	13,01,57,349	61.94%	13,02,70,869	61.99%

### NOTES TO CONSOLIDATED FINANCIAL STATEMENTS FOR THE YEAR ENDED MARCH 31, 2021 (Contd.)

(All amounts are in crores of Indian Rupees, except share data and as stated)

#### 14 Share capital and other equity (Contd.)

#### d) Rights, preferences, restrictions

#### **Equity shares**

The Company has only one class of equity shares having a par value of ₹ 1/- per share. Each holder of equity share is entitled to one vote per share. The Company declares and pays dividends in Indian Rupees. The voting rights of an equity shareholder on a poll (not on show of hands) are in proportion to its share of the paid-up equity capital of the Company. Voting rights cannot be exercised in respect of shares on which any call or other sums presently payable have not been paid.

In the event of liquidation of the Company, the holders of equity shares will be entitled to receive remaining assets of the Company, after distribution of all preferential amounts. The distribution will be in proportion to the number of equity shares held by the shareholders.

e) There are no bonus shares or buy-back of shares or shares issued for consideration other than cash during a period of five years immediately preceding financial year ended March 31, 2021.

#### f) Capital management

The Group's capital management objectives is to ensure adequate return to the shareholder by maintaining the optimal capital structure. The Group's policy is to maintain a strong capital base so as to maintain investor, creditor and market confidence and to sustain future development of the business. It sets the amount of capital required on the basis of annual business and long-term operating plans which include capital and other strategic investments. For the purpose of the Group's capital management, capital includes issued equity capital and all other equity reserves attributable to the equity holders of the parent. The primary objective of the Group's capital management is to maximise the shareholder value.

Management assesses the Group's capital requirements in order to maintain an efficient overall financing structure while avoiding excessive leverage. The Group manages the capital structure and makes adjustments to it in the light of changes in economic conditions and the risk characteristics of the underlying assets.

		As at	As at
		March 31, 2021	March 31, 2020
Total debt (bank and other borrowings) (Refer note 15 and 2	1)	683.85	885.46
Cash and cash equivalents (Refer note 13)		(24.96)	(40.90)
Net debt	Α	658.89	844.56
Equity attributable to equity holders of the parent		2,347.10	1,995.92
Total equity	В	2,347.10	1,995.92
Net debt to equity	C = (A/B)*100	28.07%	42.31%

#### **B** Other equity

#### a) Dividends

The following dividends were declared and paid by the Group during the year:

	Year ended	Year ended
	March 31, 2021	March 31, 2020
Attributable to Owners of the Company		
Second interim dividend of ₹ 3.10/- for the year 2018-19 per equity share	-	65.14
Dividend distribution tax on above	-	12.34
First interim dividend of ₹ 1.30/- (March 31, 2020: ₹ 1.35/-) per equity share for the respective years	27.32	28.37
Dividend distribution tax on above	-	5.89
Second interim dividend of ₹ Nil (March 31, 2020: ₹ 2.80/-) per equity share for the respective years	-	58.83
Dividend distribution tax on above	-	12.93
	27.32	183.50

(All amounts are in crores of Indian Rupees, except share data and as stated)

#### 14 Share capital and other equity (Contd.)

	Year ended March 31, 2021	Year ended March 31, 2020
Attributable to Non-controlling interests		
Dividend of ₹ 30/- (March 31, 2020: ₹ 30/-) per equity share declared by subsidiary Sundram Non-Conventional Energy Systems Limited	0.71	0.71
Dividend distribution tax on above	-	0.14
	0.71	0.85
	28.03	184.35

b) After the reporting dates the following interim dividend was declared by the directors; this dividend has not been recognised as a liability.

	Year ended	Year ended
	March 31, 2021	March 31, 2020
Second interim dividend of ₹ 3.40/- (March 31, 2020: ₹ Nil) per equity share	71.43	_
	71.43	_

#### c) Nature and purpose of reserves

#### (i) General reserve

General reserve is an accumulation of retained earnings of the Group, apart from the statement of profit and loss balance, which can be utilised for meeting future obligations.

#### (ii) Special Economic Zone reinvestment reserve

The Special Economic Zone (SEZ) re-investment reserve has been created out of the profit of eligible SEZ units in terms of the provisions of section 10AA(1)(ii) of the Income-tax Act, 1961. The reserve is utilised by the Group for acquiring new assets as per the terms of section 10AA(2) of Income-tax Act, 1961. The utilisation of reserves in the previous year includes ₹ 1.25 representing the balance which was reversed.

#### (iii)Special reserve

Special reserve has been created out of the profits of Sundram Fasteners Investments Limited, wholly owned subsidiary of the Company in order to comply with certain provisions of the Reserve Bank of India Act, 1934.

#### C Analysis of items of OCI (net of tax)

#### a) Fair valuation of equity instruments

The Group has elected to recognise changes in the fair value of certain investments in equity securities in other comprehensive income. These changes are accumulated within the equity till the same is derecognised or disposed off.

#### b) Remeasurement of defined benefit liability

Remeasurement of defined benefit liability comprises of actuarial gain or losses and return on plan assets (excluding interest income).

#### c) Exchange difference on translation of foreign operations

This comprises of exchange differences arising from translation of financial statements/financial information of foreign operations.

## NOTES TO CONSOLIDATED FINANCIAL STATEMENTS FOR THE YEAR ENDED MARCH 31, 2021 (Contd.)

(All amounts are in crores of Indian Rupees, except share data and as stated)

	As at March 31, 2021		As at March 31	, 2020
15 Borrowings	Non-current	Current	Non-current	Current
Financial liabilities at amortised cost				
a) Secured				
Term loan (refer note (i) below)				
From banks in local currency	101.77	-	83.14	-
Working capital loans (refer note (ii) below)				
Working capital facility from banks	-	107.04	-	107.37
	101.77	107.04	83.14	107.37
Less: Current maturities of long term borrowings	(19.33)	-	(13.17)	-
50.10 m.lg0	82.44	107.04	69.97	107.37
b) Unsecured				
Term loan from banks (refer note (i) below)	250.04	-	282.93	-
Working capital facility from banks (refer note (ii) below)	-	225.00	-	412.02
	250.04	225.00	282.93	412.02
Less: Current maturities of long term borrowings	(67.24)	-	(27.87)	-
	182.80	225.00	255.06	412.02
Total	265.24	332.04	325.03	519.39

#### (i) Term loan from banks include Secured

- (a) An outstanding term loan from a bank amounting to ₹ 53.56 (March 31, 2020: ₹ 56.00), repayable over 8 equal half yearly installments commencing from May 2019. The loan is secured by exclusive mortgage on the factory land and building at SIPCOT, Oragadam and first pari passu charge on moveable fixed assets. The interest rate is linked to MCLR + agreed spread per annum.
- (b) An outstanding term loan from a bank amounting to Nil (March 31, 2020: GBP 0.13 million, equivalent to ₹ 1.18), repayable in 8 equal quarterly installments. The agreement contains a negative pledge preventing creation or allowing to subsist and security over any of the assets relating to the business for which the loan was taken. The company is also prevented from entering into any sale and leaseback or debt factoring arrangements as a method of raising financial indebtedness or of financing the acquisition of an asset. There is additional security in the form of fixed charges over all freehold and leasehold property, book and other debts, chattels, goodwill and uncalled capital, both at the time of the agreement and in the future in relation to this business.. There are also floating charges over all assets and undertakings at the time of the agreement and in the future. The interest rate is linked to Libor + agreed spread per annum.
- (c) An outstanding term loan from a bank amounting to RMB 43.29 million equivalent to ₹ 48.21 (March 31, 2020: RMB 24.43 million equivalent to ₹ 25.96) is secured by land use right, factory buildings, plant and equipments relating to the business for which the loan has been taken. The interest rate is linked to Base Rate + agreed spread per annum.

#### **Unsecured**

- (d) An outstanding term loan amounting to GBP 3.05 million equivalent to ₹ 30.68 (March 31, 2020: GBP 6.08 million equivalent to ₹ 56.76), repayable in two installments of 50% each, on August 19, 2020 and on July 19, 2021. These loans are unsecured, ranking pari passu with the claims of all other unsecured and unsubordinated creditors. The interest rate is linked to Libor + agreed spread per annum.
- (e) External Commercial Borrowing (ECB) loan from a bank amounting to USD 15 million, equivalent to ₹ 109.68 (March 31, 2020: USD 15 million, equivalent to ₹ 113.09), repayable over 3 equal yearly instalments commencing from July 2021. The loan is unsecured and its interest rate is linked to Libor + agreed spread per annum.

(All amounts are in crores of Indian Rupees, except share data and as stated)

#### 15 Borrowings (Contd.)

(f) Another ECB loan from the same bank amounting to USD 15 million, equivalent to ₹ 109.68 (March 31, 2020: USD 15 million, equivalent to ₹ 113.08), repayable over 3 equal yearly instalments commencing from August 2022. The loan is unsecured and its interest rate is linked to Libor + agreed spread per annum.

#### (ii) Working capital loan from banks include

#### Secured

- (a) The outstanding working capital facilities (including cash credit facilities) aggregating to ₹ 11.67 (March 31, 2020: ₹ 61.57) carrying interest rates ranging between 7.05% 8.50% per annum (March 31, 2020: 6.95% 8.50% per annum). These facilities are repayable on demand and are partly secured by pari-passu first charge on current assets viz., stocks of raw materials, work-in-progress and finished goods relating to the business for which the loan was taken.
- (b) The outstanding working capital facility amounting to ₹ 10.48 (March 31, 2020: ₹ 14.90) carrying interest rates ranging between 5% 10% per annum (March 31, 2020: 5% 10% per annum). These facilities are secured by hypothecation of current assets viz., of stocks of raw materials, work-in-progress, finished goods and receivables relating to the business for which the loan was taken.
- (c) Export packing credit loan amounts to ₹ 17.00 (March 31, 2020: ₹ 13.00). These are secured by hypothecation of current assets consisting of stocks of raw materials, work-in-progress, finished goods and receivables relating to the business for which the loan was taken. Export packing credit is repayable within 360 days from the date of utilisation and carries interest of 4.5% 5% per annum. (March 31, 2020: 4.50% per annum).
- (d) Cash credit facilities of ₹ 1.30 (March 31, 2020: ₹ 2.93) from banks carrying interest rates ranging between 8% 10% per annum (March 31, 2020: 8.00% 10.00% per annum). The facility is repayable on demand and is secured by hypothecation of current assets relating to the business for which the loan was taken.
- (e) The outstanding working capital facilities of GBP 3.18 million equivalent to ₹ 32.06 (March 31, 2020: GBP 1.90 million equivalent to ₹ 17.73) carrying interest rate being base rate + agreed spread per annum. These are secured by fixed and floating charges over all the assets and undertaking including all present and future freehold and leasehold property, book and other debts, chattels and goodwill and uncalled capital, both present and future.
- (f) The outstanding working capital facilities of RMB 31 million equivalent to ₹ 34.53 (March 31, 2020: RMB 4 million equivalent to ₹ 4.25). The loan is secured by land use right and factory buildings relating to the business for which the loan was taken. The interest rate is linked to base rate + agreed spread per annum.

#### Unsecured

(g) Preshipment packing credit loan is availed in INR amounting to ₹ 225.00 (March 31, 2020: ₹ 405.01). The loan is unsecured and is repayable within 360 days from the date of utilisation and carries interest in the range of 1.50% - 5.04% per annum (March 31, 2020: 4.15% - 5.40% per annum).

The Group's exposure to liquidity, interest rate and currency risk related to borrowings are disclosed in note 34.

(iii)Reconciliation of cash flow from financing activities	As at March 31, 2021	As at March 31, 2020
Cash and cash equivalents	(24.96)	(40.90)
Current borrowings	332.04	519.39
Non-current borrowings	351.81	366.07
Net debt	658.89	844.56

## NOTES TO CONSOLIDATED FINANCIAL STATEMENTS FOR THE YEAR ENDED MARCH 31, 2021 (Contd.)

(All amounts are in crores of Indian Rupees, except share data and as stated)

#### 15 Borrowings (Contd.)

	Other assets	Liabilities from financing activities		Total
	Cash and cash equivalents	Current borrowings	Non-current borrowings	Total
Net debt as at April 1, 2020	(40.90)	519.39	366.07	844.56
Net cash flows	14.06	-	-	14.06
Repayment of borrowings, net	-	(188.20)	(14.13)	(202.33)
Foreign exchange adjustments	1.88	0.85	(0.13)	2.60
Net debt as at March 31, 2021	(24.96)	332.04 351.81		658.89
Net debt as at April 1, 2019	(20.07)	639.05	356.07	975.05
Net cash flows	(19.79)	-	-	(19.79)
Repayment of borrowings, net	-	(120.62)	(14.01)	(134.63)
Foreign exchange adjustments	(1.04)	0.96	24.01	23.93
Net debt as at March 31, 2020	(40.90)	519.39	366.07	844.56

## 16 Lease liabilities

Lease liabilities (alsor refer note 39)

As at March 31, 2021		As at March 3	31, 2020
Non-current Current		Non-current	Current
19.28	7.07	25.62	5.99
19.28	7.07	25.62	5.99

	As at March 31, 2021		As at March 31, 2020	
17 Provisions	Non-current	Current	Non-current	Current
Provision for employee benefits				
Provision for gratuity*	4.40	7.76	3.97	8.08
Provision for compensated absences	6.40	1.35	6.61	1.66
Provision for others	-	13.16	-	11.97
	10.80	22.27	10.58	21.71

<sup>\*</sup> also includes provision towards group terminal benefits

#### a) Provision for employee benefits

### Defined benefit plans:

The Group operates post-employment defined benefit plans comprising of gratuity plan, group terminal benefit plan and an exempted provident fund managed through trust. The post employment benefit in the form of gratuity is managed and administered by Life Insurance Corporation of India. The provident fund contributions to trust are managed through trust investments in addition to contribution of a portion of its provident fund liability to employees provident fund organisation. The group terminal benefit plan is made available to certain class of employees and the same is unfunded. The Group obtains, wherever applicable, an actuarial valuation from an independent actuary using projected unit credit method to determine the liability as at the reporting date.

(All amounts are in crores of Indian Rupees, except share data and as stated)

#### 17 Provisions (Contd.)

The post-employment defined benefit plans operated by the Group are as follows:

#### i) Gratuity

The following tables summarise the components of net benefit expenses recognised in the statement of profit and loss and the funded status and amounts recognised in the balance sheet for the Gratuity.

The Group, for its applicable companies, has its defined benefit gratuity plan as per the Payment of Gratuity Act, 1972. Under this legislation, employee who has completed five years of service is entitled to specific benefit. The level of benefit provided depends on the employee's length of service and salary at retirement/ termination age. The gratuity plan is a funded plan and the Group makes its contributions to a recognised fund in India.

Based on actuarial valuation obtained, the following table sets out the amounts recognised in the Group's financial statements as at balance sheet date:

Particulars	Year ended March 31, 2021	Year ended March 31, 2020
Amount recognised in statement of profit and loss	4.74	4.25
Amount recognised in other comprehensive income	(0.49)	1.65
Total expense	4.25	5.90
Net employee benefit expense		
Recognised in statement of profit and loss		
Current service cost	4.20	3.79
Interest cost on benefit obligation	0.54	0.46
Amount recognised in statement of profit and loss	4.74	4.25
Recognised in other comprehensive income		
Actuarial gain arising from change in financial assumptions	(0.06)	(0.11)
Actuarial (gain) / loss arising from experience adjustments	(0.43)	1.76
Amount recognised in other comprehensive income	(0.49)	1.65
The following table sets out the defined obligation and funded status including that relating to its related entities		
	As at	As at
	March 31, 2021	March 31, 2020
Net defined obligation		
Present value of defined benefit obligation	56.40	55.45
Fair value of plan assets	(46.14)	(45.39)
	10.26	10.06
Changes in present value of the defined benefit obligation are as follows:		
Balance at the beginning of the year	55.45	50.95
Interest cost	3.46	3.67
Current service cost	4.20	3.79
Benefits paid	(6.28)	(4.72)
Actuarial (gain) / loss on obligation	(0.43)	1.76
Balance at the end of the year	56.40	55.45

## NOTES TO CONSOLIDATED FINANCIAL STATEMENTS FOR THE YEAR ENDED MARCH 31, 2021 (Contd.)

(All amounts are in crores of Indian Rupees, except share data and as stated)

#### 17 Provisions (Contd.)

Gratuity (Contd.)	As at March 31, 2021	As at March 31, 2020
Changes in the fair value of plan assets are as follows:		
Balance at the beginning of the year	45.39	42.87
Expected return on plan assets	2.92	3.21
Actuarial gain on asset	0.06	0.11
Contribution made by the employer	3.99	3.82
Benefits paid	(6.22)	(4.62)
Balance at the end of the year	46.14	45.39
Plan assets comprises of : % of Investment with insurer	100.00	100.00
Principal actuarial assumptions used		
Discount rate	6.60%	6.70%
Salary escalation rate	10.00%	8.00%
Attrition rate	10.00%	10.00%
Classification		
- Current	7.33	7.51
- Non-current	2.93	2.55

#### **Sensitivities**

	Year ended March 31, 2021		Year ended March 31, 2020	
	Increase Decrease		Increase	Decrease
A - Discount rate				
> Sensitivity level	0.50% to 1.00%	0.50% to 1.00%	0.50% to 1.00%	0.50% to 1.00%
> Impact on defined benefit obligation	(2.86)	3.17	(2.83)	3.17
B - Salary escalation rate				
> Sensitivity level	0.50% to 1.00%	0.50% to 1.00%	0.50% to 1.00%	0.50% to 1.00%
> Impact on defined benefit obligation	2.43	(2.22)	2.63	(2.41)

#### ii) Group terminal benefit

Group terminal benefit relates to post employment benefit paid to certain class of employees upon their retirement/ death. The level of benefit provided depends on the employee's length of service at retirement/ termination age. The following table sets out the status of the group terminal benefit plan and the amounts recognised in the Company's financial statements as at balance sheet date:

	Year ended	Year ended
Net employee benefit expense	March 31, 2021	March 31, 2020
Recognised in statement of profit and loss		
Current service cost	0.11	0.12
Past service cost	-	0.25
Interest cost on benefit obligation	0.12	0.11
Amount recognised in statement of profit and loss	0.23	0.48

#### 17 Provisions (Contd.)

Group terminal benefit (Contd.)	Year ended March 31, 2021	Year ended March 31, 2020
Recognised in other comprehensive income		
Actuarial loss arising from change in financial assumptions	0.02	0.02
Actuarial (gain) / loss arising from experience adjustments	(0.19)	0.02
Amount recognised in other comprehensive income	(0.17)	0.04
Changes in present value of the defined benefit obligation are as follows:	As at March 31, 2021	As at March 31, 2020
Defined benefit obligation at the beginning of the year	1.99	1.72
Interest cost	0.12	0.11
Current service cost	0.11	0.12
Past service cost	-	0.25
Benefits paid	(0.15)	(0.25)
Actuarial (gain) / loss on obligation	(0.17)	0.04
Defined benefit obligation at the year end	1.90	1.99
Principal actuarial assumptions used		
Discount rate	6.20%	6.40%
Attrition rate	10.00%	10.00%
Remaining working lives for selected class of employees (in year)	5.55	5.67
Classification		
- Current	0.43	0.57
- Non-current	1.47	1.42

**Note:** The impact on defined benefit obligation, if any arising from change in underlying assumptions are not considered as significant and accordingly, sensitivities have not been presented.

All the above figures are aggregation of actuarial valuation report obtained with respect to the Company and applicable domestic subsidiaries.

#### iii) Provident fund

All eligible employees of the Group are entitled to receive benefits under provident fund, a defined contribution plan in which both the employee and employer (at a determined rate) contribute monthly. The Group also contributes as specified under the law, in case of certain class of employees, to a provident fund trust set up and to respective Regional Provident Fund Commissioner. The contribution to Provident Fund, where set up as a trust, is liable for future provident fund benefits to the extent of its annual contribution and any shortfall in fund assets based on government specified minimum rates of return relating to current period service and recognizes such contributions and shortfall, if any as an expense in the year incurred. In accordance with an actuarial valuation, there is no deficiency in the interest cost as the present value of the expected future earnings on the fund is greater than the expected amount to be credited to the individual members based on the expected guaranteed rate of interest. Such contributions made into the fund and to the regional provident fund commissioner during the year are recognized as an expense in the statement of profit and loss.

## NOTES TO CONSOLIDATED FINANCIAL STATEMENTS FOR THE YEAR ENDED MARCH 31, 2021 (Contd.)

(All amounts are in crores of Indian Rupees, except share data and as stated)

#### 17 Provisions (Contd.)

Providend Fund (Contd.)	As at March 31, 2021	As at March 31, 2020
Principal actuarial assumptions used	·	· · · · · · · · · · · · · · · · · · ·
Discount rate	6.60%	6.70%
Interest rate declared by EPFO	8.50%	8.25%
Remaining working lives (in years)	7.57	7.58

#### iv) Compensated absences

The Group's net obligation in respect of compensated absences is the amount of future benefit that employees have earned in return for their service in the current and prior periods; that benefit is discounted to determine its present value, and the fair value of any related assets is deducted. The obligation is measured on the basis of an annual independent actuarial valuation using the projected unit credit method.

	Year ended March 31, 2021	Year ended March 31, 2020
Recognised in statement of profit and loss:		
Current service cost	1.22	1.63
Past service cost	-	0.06
Interest cost on benefit obligation	0.53	0.69
Net actuarial gain recognised	(1.43)	(3.00)
	0.32	(0.62)
Principal actuarial assumptions used:	As at March 31, 2021	As at March 31, 2020
Discount rate	6.50%-7.00%	6.10% - 6.80%
Salary escalation rate	7.00% - 10.00%	8.00% - 10.00%
Attrition rate	1.00% - 10.00%	1.00% - 10.00%
b) Provision for others (refer note below)	Year ended March 31, 2021	Year ended March 31, 2020
Movement of Provisions for others as follows:		
Balance at the beginning of the year	11.97	12.50
Provision made / (reversed) during the year, net	1.19	(0.53)
Balance at the end of the year	13.16	11.97

Note: Provision for others includes provision made towards statutory liabilities.

# NOTES TO CONSOLIDATED FINANCIAL STATEMENTS FOR THE YEAR ENDED MARCH 31, 2021 (Contd.) (All amounts are in crores of Indian Rupees, except share data and as stated)

18

		Year ended March 31, 2021	Year ended March 31, 2020
In	come tax		
Α	Amounts recognised in statement of profit and loss		
	Current tax (a)		
	Current period	116.96	98.45
	Deferred tax (b)		
	Attributable to - origination and reversal of temporary differences	6.03	(31.81)
	Tax expense (a) + (b)	122.99	66.64

#### B Income tax recognised in other comprehensive income

	As at March 31, 2021			As at March 31, 2020		
Particulars	Amount	Tax (expense) / benefit	Net of tax	Amount	Tax (expense) / benefit	Net of tax
Fair value gain / (loss) on equity instruments	18.18	(3.04)	15.14	(28.31)	5.87	(22.44)
Re-measurement gain / (loss) on defined benefit plans	0.66	(0.09)	0.57	(1.69)	0.12	(1.57)
Total	18.84	(3.13)	15.71	(30.00)	5.99	(24.01)

#### C Reconciliation of effective tax rate

Particulars	Year ended M	arch 31, 2021	Year ended March 31, 2020	
	%	Amount	%	Amount
Profit before tax		485.70		393.17
Tax using the Company's domestic tax rate	25.17%	122.24	25.17%	98.95
Effect of:				
- Impact arising on adoption of lower income-tax rates	-	-	(10.01%)	(39.35)
- Others	0.15%	0.75	1.79%	7.04
Effective tax rate / tax expense	25.32%	122.99	16.95%	66.64

## NOTES TO CONSOLIDATED FINANCIAL STATEMENTS FOR THE YEAR ENDED MARCH 31, 2021 (Contd.)

(All amounts are in crores of Indian Rupees, except share data and as stated)

#### 18 Income tax (Contd.)

#### D Recognised deferred tax assets and liabilities

#### (a) Deferred tax liabilities, net

Deferred tax assets and liabilities are attributable to the following:

	Deferred tax assets		Deferred tax liabilities		Net deferred tax (assets) / liabilities	
Particulars	As at March 31, 2021	As at March 31, 2020	As at March 31, 2021	As at March 31, 2020	As at March 31, 2021	As at March 31, 2020
Property, plant and equipment, intangible assets and investment property	-	-	122.13	117.28	122.13	117.28
Investments measured at fair value through OCI	-	-	6.13	3.09	6.13	3.09
Provision for employee benefits	(1.97)	(2.15)	-	-	(1.97)	(2.15)
Others	-	(0.62)	0.32	-	0.32	(0.62)
	(1.97)	(2.77)	128.58	120.37	126.61	117.60
Minimum alternative tax	(3.66)	(4.28)	-	-	(3.66)	(4.28)
	(5.63)	(7.05)	128.58	120.37	122.95	113.32

#### Movement in temporary differences for the year ended March 31, 2021

Particulars	Balance as at April 1, 2020	Recognised in profit and loss during 2020-21	Recognised in OCI during 2020-21	Other adjustments	Balance as at March 31, 2021
Property, plant and equipment, intangible assets and investment property	117.28	4.85	-	-	122.13
Investments measured at fair value through OCI	3.09	-	3.04	-	6.13
Provision for employee benefits	(2.15)	0.11	0.07	-	(1.97)
Others	(0.62)	1.14	-	(0.20)	0.32
	117.60	6.10	3.11	(0.20)	126.61
Minimum alternative tax	(4.28)	-	-	0.62	(3.66)
	113.32	6.10	3.11	0.42	122.95

(All amounts are in crores of Indian Rupees, except share data and as stated)

#### 18 Income tax (Contd.)

#### Movement in temporary differences for the year ended March 31, 2020

Particulars	Balance as at April 1, 2019	Recognised in profit and loss during 2019-20	Recognised in OCI during 2019-20	Other adjustments	Balance as at March 31, 2020
Property, plant and equipment, intangible assets and investment property	145.73	(28.45)	-	-	117.28
Investments measured at fair value through OCI	9.16	(0.20)	(5.87)	-	3.09
Provision for employee benefits	(3.61)	1.52	(0.06)	-	(2.15)
Others	3.52	(4.09)	-	(0.05)	(0.62)
	154.80	(31.22)	(5.93)	(0.05)	117.60
Minimum alternative tax	(2.91)	(1.37)	-	-	(4.28)
	151.89	(32.59)	(5.93)	(0.05)	113.32

#### (b) Deferred tax assets, net

Deferred tax assets and liabilities are attributable to the following:

	Deferred tax assets		Deferred tax liabilities		Net deferred tax (assets) / liabilities	
Particulars	As at	As at	As at	As at	As at	As at
	March 31,	March 31,	March 31,	March 31,	March 31,	March 31,
	2021	2020	2021	2020	2021	2020
Property, plant and equipment, intangible assets and investment property		-	0.28	0.10	0.28	0.10
Provision for employee benefits	(0.46)	(0.32)	-	-	(0.46)	(0.32)
Others	(0.53)	(0.45)	-	-	(0.53)	(0.45)
	(0.99)	(0.77)	0.28	0.10	(0.71)	(0.67)
Minimum alternative tax	-	(0.76)	-	-	-	(0.76)
	(0.99)	(1.53)	0.28	0.10	(0.71)	(1.43)

#### Movement in temporary differences for the year ended March 31, 2021

Particulars	Balance as at April 1, 2020	Recognised in profit and loss during 2020-21	Recognised in OCI during 2020-21	Other adjustments	Balance as at March 31, 2021
Property, plant and equipment, intangible assets and investment property	0.10	0.18	-	-	0.28
Provision for employee benefits	(0.32)	(0.16)	0.02	-	(0.46)
Others	(0.45)	(0.09)	-	0.01	(0.53)
	(0.67)	(0.07)	0.02	0.01	(0.71)
Minimum alternative tax	(0.76)	-	-	0.76	-
	(1.43)	(0.07)	0.02	0.77	(0.71)

## NOTES TO CONSOLIDATED FINANCIAL STATEMENTS FOR THE YEAR ENDED MARCH 31, 2021 (Contd.)

(All amounts are in crores of Indian Rupees, except share data and as stated)

#### 18 Income tax (Contd.)

Movement in temporary differences for the year ended March 31, 2020

Particulars	Balance as at April 1, 2019	Recognised in profit and loss during 2019-20	Recognised in OCI during 2019-20	Other adjustments	Balance as at March 31, 2020
Property, plant and equipment, intangible assets and investment property	(0.26)	0.36	-	-	0.10
Provision for employee benefits	(0.23)	(0.03)	(0.06)	-	(0.32)
Others	-	0.80	-	(1.25)	(0.45)
	(0.49)	1.13	(0.06)	(1.25)	(0.67)
Minimum alternative tax	(0.13)	(0.36)	-	(0.27)	(0.76)
	(0.62)	0.77	(0.06)	(1.52)	(1.43)

#### E Unrecognised deferred tax assets

Deferred tax assets have not been recognised in respect of the following items, because it is not probable that future long term capital gain will be available against which the company can use the benefits therefrom:

	As at Marc	h 31, 2021	As at March 31, 2020		
Particulars	Gross amount	oss amount Unrecognised tax effect		Unrecognised tax effect	
Long term capital loss *	6.10	1.54	5.76	1.45	
Business loss other than speculative business loss #	0.61	0.16	0.61	0.16	

<sup>\*</sup> The long term capital loss expires in Assessment year 2029-30

<sup>#</sup> The business loss will expire in the Assessment year 2028-29

F Pursuant to the Taxation Laws (Amendment) Ordinance, 2019 notified on September 20, 2019, which is effective from April 1, 2019, domestic companies have an option to apply a lower income tax rate with effect from April 1, 2019, subject to certain conditions specified therein. The parent company along with certain subsidiaries have exercised such option during FY 2019-20 and have recognised provision for income tax and remeasured its deferred tax liability for the year ended March 31, 2020, based on the lower income tax rate.

(All amounts are in crores of Indian Rupees, except share data and as stated)

	As at March 31, 2021		As at March 31, 2021 As at March 3		31, 2020
	Non-current	Current	Non-current	Current	
19 Other tax liabilities, net					
Provision for taxation, net of advance income tax	7.84	32.95	7.88	3.86	
	7.84	32.95	7.88	3.86	
20 Trade payables					
Total outstanding dues of micro enterprises and small enterprises	-	38.79	-	19.46	
Total outstanding dues of creditors other than micro enterprises and small enterprises	0.11	551.73	0.70	365.62	
	0.11	590.52	0.70	385.08	
Of the above, trade payables to related parties (refer note 36)	-	3.16	-	1.91	

Disclosure required under Section 22 of The Micro, Small and Medium Enterprise Development ('MSMED') Act, 2006

	As at	As at
	31 March 2021	31 March 2020
<ul> <li>The principal amount and the interest due thereon remaining unpaid to a supplier at the end of each accounting year</li> </ul>	any <b>38.79</b>	19.46
ii. The amount of interest paid by the buyer in terms of section 16 of the Mic Small and Medium Enterprises Development Act, 2006, along with the amount of the payment made to the supplier beyond the appointed day during ear accounting year	unt	-
iii. The amount of interest due and payable for the period of delay in make payment but without adding the interest specified under the Micro, Small a Medium Enterprises Development Act, 2006	•	-
iv. The amount of interest accrued and remaining unpaid at the end of ea accounting year and	ach -	-
v. The amount of further interest remaining due and payable even in the succeeding years, until such date when the interest dues above are actual paid to the small enterprise, for the purpose of disallowance of a deductil expenditure under section 23 of the Micro, Small and Medium Enterprise Development Act, 2006	ally ble _	-
	38.79	19.46

The above disclosures are provided by the Group based on the information available with the Group in respect of the registration status of its vendors / suppliers.

The Group's exposure to currency risk and liquidity risk related to trade payables are disclosed in note 34.

## NOTES TO CONSOLIDATED FINANCIAL STATEMENTS FOR THE YEAR ENDED MARCH 31, 2021 (Contd.)

(All amounts are in crores of Indian Rupees, except share data and as stated)

		As at March	As at March 31, 2021		31, 2020
21 0	ther financial liabilities	Non-current	Current	Non-current	Current
a)	Financial liabilities at fair value through profit or loss				
	Derivative liabilities*	-	-	-	6.21
b)	Financial liabilities at amortised cost				
	Current maturities of term loans from banks (refer note 15)	-	86.57	-	41.04
	Interest accrued but not due on borrowings	-	1.77	-	3.25
	Liability towards supplier bills discounted	-	11.27	-	9.42
	Unclaimed dividend (refer note 13)	-	4.04	-	4.45
	Employee benefits payable	-	32.55	-	33.77
	Other payables (includes managerial commission of ₹ Nil (March 31, 2020 : ₹ 5.62) (also refer note 36)	0.30	13.93	0.45	18.99
		0.30	150.13	0.45	117.13

<sup>\*</sup> This represents fair value of forward contracts entered with banks for the purpose of hedging receivable balances from export customers.

The Group's exposure to currency risk and liquidity risk related to other financial liabilities are disclosed in note 34.

#### 22 Other current liabilities

Advance from customers Statutory dues

As at	As at
March 31, 2021	March 31, 2020
2.94	2.22
7.12	6.74
10.06	8.96

# NOTES TO CONSOLIDATED FINANCIAL STATEMENTS FOR THE YEAR ENDED MARCH 31, 2021 (Contd.) (All amounts are in crores of Indian Rupees, except share data and as stated)

	Year ended March 31, 2021	Year ended March 31, 2020
23 Revenue from operations	Waren 61, 2021	101011 01, 2020
(a) Revenue from sale of products	3,498.66	3,574.56
(b) Rendering of services	47.59	30.65
(c) Other operating revenue (refer note (i) below)	98.04	118.02
(c) Other operating revenue (refer note (i) below)	3,644.29	3,723.23
Note:	0,044.20	0,720.20
(i) Other operating revenue		
(i) Scrap sales	62.79	62.90
(ii) Export incentives	24.14	42.30
(iii) Others	11.11	12.82
(my canada	98.04	118.02
(ii) Disaggregation of revenue from contracts with customers		
In the following disclosure, revenue from contract with customers have been		
disaggregated based on type of revenue and customer markets		
a) Revenue from sale of products		
(i) Domestic (including retail sales)	2,332.79	2,259.45
(ii) Exports	1,165.87	1,315.11
	3,498.66	3,574.56
b) Rendering of services	47.59	30.65
c) Scrap sales	62.79	62.90
d) Total revenue from contracts with customers (a+b+c)	3,609.04	3,668.11
e) Other operating revenues		
- Export incentives	24.14	42.30
- Others	11.11	12.82
Total other operating revenue (e)	35.25	55.12
Total revenue from operations (d + e)	3,644.29	3,723.23
(iii) Contract assets		
The following disclosure provide information about receivables, contract assets and liabilities from contract with customers		
Receivables which are included in trade receivables (refer note 12)	885.63	651.03
Unbilled revenue (refer note 8)	3.94	3.35
Advance from customers (refer note 21)	2.94	2.22
,		
24 Other income		
Interest income		
- bank deposits	2.10	0.44
- others	4.07	2.82
Net foreign exchange gain	4.79	10.76
Dividend income	0.41	0.66
Fair value gain on financial instruments at fair value through profit or loss	0.77	-
Profit on sale of property, plant and equipment, net	3.87	-
Gain on sale of investment in mutual funds, net	0.97	0.81
Other non-operating income	10.42	12.60
	27.40	28.09

# NOTES TO CONSOLIDATED FINANCIAL STATEMENTS FOR THE YEAR ENDED MARCH 31, 2021 (Contd.) (All amounts are in crores of Indian Rupees, except share data and as stated)

	Year ended March 31, 2021	Year ended March 31, 2020
25 Cost of materials consumed		
Opening stock of raw materials and components	160.42	182.98
Add: Purchases during the year	1,528.45	1,445.97
Less: Closing stock of raw materials and components	217.67	160.42
	1,471.20	1,468.53
26 Changes in inventories of finished goods and work-in-progress		
A) Opening stock:		
Work-in-progress	136.94	142.83
Finished goods	210.77	259.44
Exchange rate fluctuation on account of foreign currency translation	0.76	0.45
	348.47	402.72
B) Closing stock:		
Work-in-progress	163.20	136.94
Finished goods	230.54	210.77
Exchange rate fluctuation on account of foreign currency translation	(1.10)	(2.02)
Exchange rate nuctuation on account of foreign currency translation	392.64	345.69
Total (A- B)		57.03
Total (A- B)	(44.17)	57.03
27 Employee benefits expense		
Salaries and wages	349.54	379.41
Expenses related to post-employment benefit plan (refer note 17)	4.97	4.73
Contribution to provident and other funds (refer note below)	19.15	22.10
Staff welfare expenses	26.37	28.67
	400.03	434.91

#### Note:

The Group makes contributions, determined as a specified percentage of employee salaries, in respect of qualifying employees towards post employee benefits and employee provident fund, which is partly defined benefit obligation and partly defined contribution plan. The same is charged to statement of profit and loss as and when it is accrued. The amount recognised as expense towards such provident fund contribution have been disclosed under "Contribution to provident and other funds".

# NOTES TO CONSOLIDATED FINANCIAL STATEMENTS FOR THE YEAR ENDED MARCH 31, 2021 (Contd.) (All amounts are in crores of Indian Rupees, except share data and as stated)

	Year ended March 31, 2021	Year ended March 31, 2020
28 Finance costs		
Interest expense		
- on financial liabilities measured at amortised cost	31.14	48.89
- on lease liabilities	2.52	2.83
Exchange differences regarded as an adjustment to borrowing cost	(6.81)	10.89
Other borrowing costs	0.26	0.07
Less: Borrowing costs capitalised (refer note below)	(0.98)	(4.78)
	26.13	57.90
Note: The Capitalisation rate used to determine the amount of borrowing costs to be capitalised is the weighted average interest rate applicable to the Group beir 2.07% per annum (March 31, 2020 6.11% per annum)		
29 Depreciation and amortisation expense		
Depreciation on property, plant and equipment (refer note 5(a))	170.39	160.52
Depreciation on investment property (refer note 5(c))	0.35	0.42
Amortisation on right of use assets (refer note 5(d) and note 39)	8.01	8.03
Amortisation on intangible assets (refer note 5(e))	0.94	0.95
3	179.69	169.92
30 Other expenses		
Consumption of stores, tools and spares	368.69	363.24
Power and fuel	163.58	166.65
Rent	7.03	8.04
Rates and taxes	8.77	14.58
Repairs and maintenance		
- buildings	27.26	24.62
- plant and equipment	46.71	45.12
- other assets	7.46	9.32
Sub-contract expenses	328.83	324.32
Auditor's remuneration (refer note below)	2.08	1.51
Foreign exchange loss	0.22	1.23
Expenditure on corporate social responsibility (refer note 33)	11.30	11.14
Freight and cartage outward	94.91	78.89
Loss on sale of property, plant and equipment	-	0.77
Loss allowance on trade receivables	-	5.41
Miscellaneous expenses		
(Under this head there are no expenditure which is in excess of 1% of revenue	86.27	115.02
from operations.)	1,153.11	1,169.86
Note:	1,100.11	1,100.00
Auditor's remuneration*		
As auditor	1.66	1.24
Taxation matters	0.16	0.06
Other services	0.22	0.12
Reimbursement of expenses	0.04	0.09
	2.08	1.51
* Comprise of payments made to auditors of subsidiaries		

# NOTES TO CONSOLIDATED FINANCIAL STATEMENTS FOR THE YEAR ENDED MARCH 31, 2021 (Contd.)

(All amounts are in crores of Indian Rupees, except share data and as stated)

		Year ended March 31, 2021	Year ended March 31, 2020
31 Earnings per equity share (EPS)			
Net profit attributable to owners of the parent	(A)	359.18	324.89
Weighted average number of equity shares outstanding as at reporting date	(B)	21,01,28,370	21,01,28,370
Basic earnings per share (in ₹)	(A/B)	17.10	15.46

#### Diluted earnings per share

The Group does not have any potential equity shares. Accordingly, basic and diluted EPS would remain the same.

32 Detail	s of research and development expenditure	Year ended March 31, 2021	Year ended March 31, 2020
The na	ature wise research and development expenditure inucrred by the company		WIGHT 61, 2020
is as f	ollows:-		
i) Ca	pital expenditure	0.12	3.73
ii) Re	evenue expenditure		
a)	Cost of materials consumed	0.49	1.01
b)	Salaries and wages	7.40	8.36
c)	Staff welfare expenses	-	0.63
d)	Consumption of stores, tools and spares	2.92	3.61
e)	Repairs and maintenance		
	– building*	0.00	0.01
	<ul> <li>plant and equipment</li> </ul>	0.11	0.25
	- others	0.06	0.01
f)	Sub-contract expenses*	0.08	0.00
g)	Freight and cartage outward*	0.00	0.00
h)	Miscellaneous expenses	0.83	0.29
		11.89	14.17
	Total research and development expenditures [(i) +(ii)]	12.01	17.90
	* Amount less than ₹ 0.01.		
	$\mbox{{\bf Note:}}$ The research and development expenditure are incurred towards		
	projects approved by DSIR (Department of Scientific and Industrial Research)		
00 Evmon	adituus on oomousta oosial vooroosikilitu (CCD) #		
•	nditure on corporate social responsibility (CSR) # nount required to be spent by the Group during the year	11.30	11.13
•	nount spent during the year:	11.30	11.13
•	Construction / acquisition of any asset (A)		
•	On purposes other than (i) above		
11)	a) Education	4.30	4.25
	b) Healthcare	6.00	5.06
	c) Protection of national heritage, art and culture including restoration of	0.00	5.00
	buildings and sites of historical importance and works of art	0.95	1.41
	d) Others	0.05	0.42
	(B)	11.30	11.14
	(A) + (B)	11.30	11.14
	# The above aggregated CSR expenditure disclosed are relating to Holding of	company and TVS	Unasana Limited

#### 34 Financial instruments - fair values and risk management

#### A ACCOUNTING CLASSIFICATION AND FAIR VALUES

The following table shows the carrying amounts and fair values of financial assets and financial liabilities, including their levels in the fair value hierarchy

			March	n 31, 2021		March 31, 2020			
Particulars	Note	FVTPL	FVOCI	Amortised cost	Total	FVTPL	FVOCI	Amortised cost	Total
Financial assets									
Investments	6	18.74	45.44	-	64.18	10.59	27.26	-	37.85
Loans	7	-	-	1.96	1.96	-	-	2.07	2.07
Security deposits	8	-	-	35.90	35.90	-	-	36.82	36.82
Derivative assets	8	0.09	-	-	0.09	-	-	-	-
Advances recoverable	8	-	-	0.06	0.06	-	-	0.05	0.05
Unbilled revenue	8	-	-	3.94	3.94	-	-	3.35	3.35
Other financial assets	8	-	-	3.45	3.45	-	-	8.44	8.44
Trade receivables	12	-	-	885.63	885.63	-	-	651.03	651.03
Cash and cash equivalents	13	-	-	24.96	24.96	-	-	40.90	40.90
Bank balance other than cash	13	-	-	14.34	14.34	-	-	5.59	5.59
and cash equivalents									
Total financial assets		18.83	45.44	970.24	1,034.51	10.59	27.26	748.25	786.10
Financial liabilities									
Borrowings (including current maturities of term loans from banks)	15	-	-	683.85	683.85	-	-	885.46	885.46
Lease liabilities	16	-	-	26.35	26.35	-	-	31.61	31.61
Trade payables	20	-	-	590.63	590.63	-	-	385.78	385.78
Derivative liabilities	21	-	-	-	-	6.21	-	-	6.21
Interest accrued but not due on borrowings	21	-	-	1.77	1.77	-	-	3.25	3.25
Liability towards supplier bills discounted	21	-	-	11.27	11.27	-	-	9.42	9.42
Unclaimed dividend	21	-	-	4.04	4.04	-	-	4.45	4.45
Employee benefits payable	21	-	-	32.55	32.55	-	-	33.77	33.77
Other payables	21	-	-	14.23	14.23	-	-	19.44	19.44
Total financial liabilities		-	-	1,364.69	1,364.69	6.21	-	1,373.18	1,379.39

#### Fair value measurement hierarchy

The Group uses the following hierarchy for determining and disclosing the fair value of financial instruments by valuation technique:

Level 1: quoted (unadjusted) prices in active markets for identical assets or liabilities

Level 2: other techniques for which all inputs which have a significant effect on the recorded fair value are observable, either directly or indirectly

Level 3: techniques which use inputs that have a significant effect on the recorded fair value that are not based on observable market data

# NOTES TO CONSOLIDATED FINANCIAL STATEMENTS FOR THE YEAR ENDED MARCH 31, 2021 (Contd.)

(All amounts are in crores of Indian Rupees, except share data and as stated)

#### 34 Financial instruments - fair values and risk management (Contd.)

#### **B ACCOUNTING CLASSIFICATION AND FAIR VALUES (Contd.)**

This section explains the judgments and estimates made in determining the fair values of the financial instruments that are (a) recognised and measured at fair value and (b) measured at amortised cost and for which fair values are disclosed in the financial statements. To provide an indication about the reliability of the inputs used in determining fair value, the Group has classified its financial instruments into the three levels prescribed under the accounting standard.

			March 3	1, 2021			March 3	1, 2020	
Particulars	Note	Carrying		Fair value	9	Carrying		Fair value	
		amount	Level 1	Level 2	Level 3	amount	Level 1	Level 2	Level 3
Financial assets									
Investments	6	64.18	22.38	-	41.80	37.85	14.67	-	23.18
Loans #	7	1.96	-	-	-	2.07	-	-	-
Security deposits #	8	35.90	-	-	-	36.82	-	-	-
Derivative assets	8	0.09	-	0.09	-	-	-	-	-
Advances recoverable #	8	0.06	-	-	-	0.05	-	-	-
Unbilled revenue #	8	3.94	-	-	-	3.35	-	-	-
Other financial assets #	8	3.45	-	-	-	8.44	-	-	-
Trade receivables #	12	885.63	-	-	-	651.03	-	-	-
Cash and cash equivalents #	13	24.96	-	-	-	40.90	-	-	-
Bank balance other than cash and cash equivalents #	13	14.34	-	-	-	5.59	-	-	-
Total financial assets		1,034.51	22.38	0.09	41.80	786.10	14.67	-	23.18
Financial liabilities									
Borrowings (including current maturities of term loans from banks) #	15	683.85	-	-	-	885.46	-	-	-
Lease liabilities #	16	26.35	-	-	-	31.61	-	-	-
Trade payables #	20	590.63	-	-	-	385.78	-	-	-
Derivative liabilities	21	-	-	-	-	6.21	-	6.21	-
Interest accrued but not due on borrowings #	21	1.77	-	-	-	3.25	-	-	-
Liability towards supplier bills discounted #	21	11.27	-	-	-	9.42	-	-	-
Unclaimed dividend #	21	4.04	-	-	-	4.45	-	-	-
Employee benefits payable #	21	32.55		-	-	33.77	-	-	-
Other payables #	21	14.23	-	-		19.44	-	-	-
Total financial liabilities		1,364.69	-	-	-	1,379.39	-	6.21	-

<sup>#</sup> For those financial assets and liabilities, which are not carried at its fair value, disclosure of fair value is not required as the carrying amounts approximates the fair values.

(All amounts are in crores of Indian Rupees, except share data and as stated)

# 34 Financial instruments - fair values and risk management (Contd.) MEASUREMENT OF FAIR VALUES

The following table shows the valuation techniques used in measuring Level 2 and Level 3 fair values for financial instruments measured at fair value in balance sheet including the related valuation techniques used:

Туре	Valuation technique used	Significant unobservable inputs	Inter-relationship between significant unobservable inputs and fair value measurement
Investments	Market comparison technique: The valuation model is based on market multiple derived from quoted prices of companies comparable to the investee and the expected EBITDA of the investee. The estimate is adjusted for the effect of nonmarketability of the equity securities.	- EBITDA margin  - Adjusted market multiple  - Adjustment for nonmarketability of equity securities	The estimated fair value would increase / (decrease) if:  - EBITDA margin were higher / (lower)  - Adjusted market multiple were higher / (lower)  - Adjustment for non-marketability of equity securities were lower / (higher)

#### **C FINANCIAL RISK MANAGEMENT**

The Group has exposure to the following risks arising from financial instruments:

- Market risk
- Credit risk
- Liquidity risk

#### Financial risk management framework

The Group's board of directors has overall responsibility for the establishment and oversight of the Group's risk management framework. The board of directors along with the top management are responsible for developing and monitoring the Group's risk management policies. The Group's senior management advises on financial risks and the appropriate financial risk governance framework for the Group.

The Group's risk management policies established to identify and analyse the risks faced by the Group, to set appropriate risk limits and controls and to monitor risks and adherence to limits. Risk management systems are reviewed regularly to reflect changes in market conditions and the Group's activities. The Group, through its training and management standards and procedures, aims to maintain a disciplined and constructive control environment in which all employees understand their roles and obligations.

The Group's audit committee oversees how management monitors compliance with the Group's risk management policies and procedures, and reviews the adequacy of the risk management framework in relation to the risks faced by the Group. The audit committee is assisted in its oversight role by internal audit. Internal audit undertakes both regular and ad hoc reviews of risk management controls and procedures, the results of which are reported to the audit committee.

The Group's principal financial liabilities, other than derivatives, comprise of borrowings, trade and other payables, and financial guarantee contracts. The main purpose of these financial liabilities is to finance the Group's operations and to provide guarantees to support the operations of its group companies. The Group's principal financial assets include loans, trade and other receivables, investments and cash and cash equivalents that derive directly from its operations.

The Group is exposed to market risk, credit risk and liquidity risk. The Group's overall risk management focuses on the unpredictability of financial markets and seeks to minimise potential adverse effects on the financial performance of the Group. The Group uses derivative financial instruments, such as foreign exchange forward contracts to hedge foreign currency risk exposure. Derivatives are used exclusively for hedging purposes and not as trading or speculative instruments.

## NOTES TO CONSOLIDATED FINANCIAL STATEMENTS FOR THE YEAR ENDED MARCH 31, 2021 (Contd.)

(All amounts are in crores of Indian Rupees, except share data and as stated)

#### 34 Financial instruments - fair values and risk management (Contd.)

The sources of risks which the Group is exposed to and their management are given below:

#### a) Market risk

Market risk is the risk of loss of future earnings, fair values or future cash flows that may result from a change in the price of a financial instrument. The value of a financial instrument may change as a result of changes in the interest rates, foreign currency exchange rates, commodity prices, equity prices and other market changes that affect market risk sensitive instruments. Market risk is attributable to all market risk sensitive financial instruments including investments and deposits, foreign currency receivables, payables and borrowings. The Group is exposed to market risk through its use of financial instruments and specifically to currency risk, interest rate risk and certain other price risks, which result from both its operating and investing activities.

#### i) Foreign currency risk

Foreign currency risk is the risk that the fair value or future cash flows of an exposure will fluctuate because of changes in foreign exchange rates. The Group's exposure to the risk of changes in foreign exchange rates relates primarily to the foreign currency borrowings, import of raw materials and spare parts, capital expenditure, export sales and the Group's net investments in foreign subsidiaries.

Currency risk (or foreign exchange risk) arises on financial instruments that are denominated in a foreign currency, i.e. in a currency other than the functional currency in which they are measured. For the purpose of Ind AS, currency risk does not arise from financial instruments that are non-monetary items or from financial instruments denominated in the functional currency.

The Group manages its foreign currency risk by hedging transactions through forward contracts, for the repayment of short and long term borrowings and payables arising out of procurement of raw materials and other components. When a derivative is entered into for the purpose of being a hedge, the Group negotiates the terms of those derivatives to match the terms of the hedged exposure.

Where the amounts to be paid and received in a specific currency are expected to largely offset one another, no further hedging activity is undertaken.

Foreign currency denominated financial assets and liabilities which expose the Group to currency risk are disclosed below. The amounts shown are those reported to key management translated at the closing rate. Unhedged foreign currency risk exposure at the end of the reporting year has been expressed in ₹.

		Short-term exposure				Long-term exposure			
	USD	GBP	EUR and others	Total	USD	GBP	EUR and others	Total	
March 31, 2021									
Financial assets	292.32	16.69	49.94	358.95	-	-	-	-	
Financial liabilities	(56.15)	(1.49)	(17.41)	(75.05)	(182.80)	-	-	(182.80)	
	236.18	15.18	32.52	283.90	(182.80)	-	-	(182.80)	
March 31, 2020									
Financial assets	274.15	5.44	32.38	311.97	1.69	-	-	1.69	
Financial liabilities	(14.87)	(1.88)	(18.19)	(34.94)	(226.17)	-	-	(226.17)	
	259.28	3.56	14.19	277.03	(224.48)	-	-	(224.48)	

#### Foreign currency sensitivity

The following table illustrates the sensitivity of profit and equity with respect to the Group's financial assets and financial liabilities in relation to the fluctuation in the respective currency with 'all other things being equal'. If the Indian Rupee had strengthened/ weakened against respective currencies by 5% and GBP or USD by 5% during the year ended March 31, 2021 (March 31, 2020: 5%), then this would have had the following impact on profit before tax and equity:

(All amounts are in crores of Indian Rupees, except share data and as stated)

#### 34 Financial instruments - fair values and risk management (Contd.)

The sensitivity analysis is based on the Group's foreign currency financial instruments held at each reporting date.

	Strengthening		Weakening		
	Year ended	Year ended	Year ended	Year ended	
	March 31, 2021	March 31, 2020	March 31, 2021	March 31, 2020	
Increase / (decrease) in profit and equity					
USD	(2.67)	(1.74)	2.67	1.74	
GBP	(0.76)	(0.18)	0.76	0.18	
EUR and others	(1.63)	(0.71)	1.63	0.71	
	(5.06)	(2.63)	5.06	2.63	

#### **Derivative instruments**

The Group holds derivative financial instruments such as foreign currency forward to mitigate the risk of changes in exchange rates on foreign currency exposure arising from receipt of collections from export customers. The counterparties of these contracts are generally banks. These derivative financial instruments are determined using quoted forward exchange rates at the reporting dates based on information obtained from respective bankers.

	Year ended Ma	rch 31, 2021	Year ended March 31, 2020		
	Less than 180 days	More than 180 days	Less than 180 days	More than 180 days	
Forward exchange contracts maturing	100 days	100 days	100 days	100 days	
Net exposure	103.10	-	154.43	-	
Average ₹ / USD forward contract rate	73.65	-	73.54	-	

#### ii) Interest rate risk

Interest rate risk is the risk that the fair value or future cash flows of a financial instrument will fluctuate because of changes in market interest rates. The Group's exposure to the risk of changes in market interest rates relates primarily to the Group's debt obligations with floating interest rates.

The Group constantly monitors the credit markets and rebalances its financing strategies to achieve an optimal maturity profile and financing cost. The Group manages its interest rate risk by having a balanced portfolio of fixed and variable rate borrowings. At March 31, 2021, approximately 5% (March 31, 2020: 25%) of the Group's borrowings are at a fixed rate of interest.

#### Interest rate exposure

Particulars	Floating rate borrowings	Fixed rate borrowings	Total borrowings
Rupee loans	282.00	37.00	319.00
USD loans	219.36	-	219.36
GBP and other loans	145.49	-	145.49
As at March 31, 2021	646.85	37.00	683.85
Rupee loans	334.23	219.17	553.40
USD loans	226.17	-	226.17
GBP and other loans	105.89	-	105.89
As at March 31, 2020	666.29	219.17	885.46

#### Interest rate sensitivity

The following table illustrates the sensitivity of profit and equity to a reasonably possible change in interest rates of +/- 1% for the year ended March 31, 2021 and March 31, 2020. These changes are considered to be reasonably possible based on observation of current market conditions. The calculations are based on a change in the average market interest rate for each period, and the financial instruments held at each reporting date that are sensitive to changes in interest rates. All other variables are held constant.

# NOTES TO CONSOLIDATED FINANCIAL STATEMENTS FOR THE YEAR ENDED MARCH 31, 2021 (Contd.)

(All amounts are in crores of Indian Rupees, except share data and as stated)

#### 34 Financial instruments - fair values and risk management (Contd.)

		As at	As at
		March 31, 2021	March 31,2020
Increase	+1%	(6.47)	(6.66)
Decrease	-1%	6.47	6.66

The Group does not expect any change in interest rates on fixed rate borrowings and accordingly have not presented any sensitivities on such borrowings. The Group does not expect any significant impact of changes in the market interest rates on account of COVID-19.

#### iii) Equity price risk

The Group invests in listed and unlisted equity instruments. All investments in equity portfolio are reviewed and approved by the board of directors.

As at the reporting date, the exposure to listed equity securities at fair value was ₹ 22.38 (March 31, 2020: ₹ 14.67)

#### b) Credit risk

Credit risk is the risk that a counterparty will not meet its obligations under a financial instrument or customer contract, leading to a financial loss. The Group is exposed to credit risk from its operating activities (primarily trade receivables) and from its financing activities, including, foreign exchange transactions and other financial instruments.

Credit risk is managed through credit approvals, establishing credit limits and continuously monitoring the credit worthiness of customers to which the Group grants credit terms in the normal course of business. The Group establishes an allowance for doubtful debts and impairment that represents its estimate of incurred losses in respect of the Group's trade receivables, certain loans and advances and other financial assets. The Group enters into long term contracts with its customers whereby it mitigates the risk exposure on high risk customers. Further, none of the customers contributes to more than 10% of the Group's total revenues as continuous efforts are made in expanding its customer base. Outstanding customer receivables are regularly monitored and reviewed by the Audit committee periodically.

The carrying amount of financial assets represents the maximum credit exposure.

		Carrying amount		
Particulars	Reference	As at March 31, 2021	As at March 31, 2020	
Trade receivables	(i)	885.63	651.03	
Unbilled revenue	(i)	3.94	3.35	
Investments	(ii)	64.18	37.85	
Loans	(iii)	1.96	2.07	
Cash and cash equivalents	(iv)	24.96	40.90	
Bank balances other than cash and cash equivalents	(iv)	14.34	5.59	
Security deposits	(v)	35.90	36.82	
Derivative assets	(v)	0.09	-	
Advances recoverable	(v)	0.06	0.05	
Other financial assets	(v)	3.45	8.44	
Total		1,034.51	786.10	

(All amounts are in crores of Indian Rupees, except share data and as stated)

#### 34 Financial instruments - fair values and risk management (Contd.)

#### (i) Trade receivables (including unbilled revenue)

The Group's exposure to credit risk is influenced mainly by the individual characteristics of each customer. However, management also considers the factors that may influence the credit risk of its customer base, including the default risk associated with the industry and country in which customers operate. In monitoring customer credit risk, customers are grouped according to their credit characteristics, including end-user customers, their geographic location, industry, trading history with the Group and existence of previous financial difficulties. With respect to other financial assets, the Group does not expect any credit risk against such assets except as already assessed. The Group is monitoring the economic environment in the country and is taking actions to limit its exposure to customers with customers experiencing particular economic volatility.

Exposures to customers outstanding at the end of each reporting period are reviewed by the Group to determine incurred and expected credit losses. Historical trends of impairment of trade receivables do not reflect any significant credit losses. The Group has used a practical expedient by computing the expected credit loss allowance for trade receivable and other financial assets, which comprise large number of small balances, based on a provision matrix. The provision matrix takes into account historical credit loss experience and adjusted for forward-looking information including considerations for the likelihood of increased credit risk and consequential default on account of the emerging situations due to COVID-19. Further, the Group also makes an allowance for doubtful debts on a case to case basis.

The maximum exposure to credit risk for trade receivables (including unbilled revenue) are as follows:

	As at March 31, 2021	As at March 31, 2020
Not more than 180 days	885.43	651.52
More than 180 days	9.59	8.27
Sub-total Sub-total	895.02	659.79
Less: Loss allowance in accordance with expected credit loss model	(5.45)	(5.41)
Total	889.57	654.38

#### (ii) Investments

Investments of surplus funds are made only with approval of Board of Directors. This primarily include investments in equity instruments of various listed entities, power generation companies, compulsorily convertible preference shares and other trade investments. The Group does not expect significant credit risks arising from these investments after considering impact of COVID-19 pandemic.

#### (iii) Loans

The balance is primarily constituted by loans given to its employees. The Group does not expect any loss from non-performance by these employees.

	As at	As at
	March 31, 2021	March 31, 2020
Loans to employees	1.96	2.07
Net carrying amount	1.96	2.07

#### (iv) Cash and cash equivalents and bank balances other than cash and cash equivalents

The Group has its cash and bank balances deposited with credit worthy banks as at the reporting date. The Group does not expect any loss from non-performance by these counter-parties.

#### (v) Others

Other financial assets comprising of security deposits, interest receivable and advance recoverable primarily consists of deposits with TNEB for obtaining electricity connections, rental deposits given for lease of premises. The Group does not expect any loss from non-performance by these counter-parties.

# NOTES TO CONSOLIDATED FINANCIAL STATEMENTS FOR THE YEAR ENDED MARCH 31, 2021 (Contd.)

(All amounts are in crores of Indian Rupees, except share data and as stated)

#### 34 Financial instruments - fair values and risk management (Contd.)

#### c) Liquidity risk

Liquidity risk is defined as the risk that the Group will not be able to settle or meet its obligations on time or at reasonable price. Prudent liquidity risk management implies maintaining sufficient cash and marketable securities and the availability of funding through an adequate amount of credit facilities to meet obligations when due. The Group's treasury team is responsible for liquidity, funding as well as settlement management. In addition, processes and policies related to such risks are overseen by senior management. Group management monitors the liquidity position of the Group through rolling forecasts on the basis of expected cash flows.

The Group's objective is to maintain a current ratio with an optimal mix of short term loans and long term loans. The Group assessed the concentration of risk with respect to refinancing its debt and concluded it to be low. The Group has access to a sufficient variety of sources of funding and debt maturing within 12 months and the management is confident that it can roll over its debts with existing lenders. The board of directors periodically reviews the Group's business requirements vis-a-vis the source of funding.

The table below provides details regarding the remaining contractual maturities of financial liabilities at the reporting date based on contractual undiscounted payments.

As at March 31, 2021	Carrying amount	Less than 180 days	More than 180 days
Borrowings (including current maturities)*	683.85	408.94	274.91
Lease liabilities	26.35	3.95	22.40
Trade payables	590.63	590.52	0.11
Derivative liabilities	-	-	-
Interest accrued but not due on borrowings	1.77	1.77	-
Liability towards supplier bills discounted	11.27	11.27	-
Unclaimed dividend	4.04	4.04	-
Employee benefits payable	32.55	16.71	15.84
Other payables	14.23	7.32	6.91
Total	1,364.69	1,044.52	320.17

As at March 31, 2020	Carrying amount	Less than 180 days	More than 180 days
Borrowings (including current maturities)*	885.46	514.44	371.02
Lease liabilities	31.61	3.39	28.22
Trade payables	385.78	385.08	0.70
Derivative liabilities	6.21	6.21	-
Interest accrued but not due on borrowings	3.25	3.25	-
Liability towards supplier bills discounted	9.42	9.42	-
Unclaimed dividend	4.45	4.45	-
Employee benefits payable	33.77	26.39	7.38
Other payables	19.44	11.96	7.48
Total	1,379.39	964.59	414.80

<sup>\*</sup> excluding contractual interest payment

#### D OFFSETTING FINANCIAL ASSETS AND FINANCIAL LIABILITIES

The Group does not have any financial instruments that are offset or are subject to enforceable master netting arrangements and other similar agreements.

(All amounts are in crores of Indian Rupees, except share data and as stated)

#### 35 Contingencies and commitments

a) Contingent liabilities	As at March 31, 2021	As at March 31, 2020
- Claims against the Group not acknowledged as debt		
- Sales tax / Entry tax - under appeal	17.13	28.86
- Excise duty / Customs duty / Service tax - under appeal	3.33	5.88
- Income-tax - under appeal	4.52	1.77
- Others	1.00	1.00
	25.98	37.51

- (i) The Hon'ble Supreme Court in its ruling dated February 28, 2019 held that the allowances paid to employees are essentially a part of the basic wage, which are necessarily and ordinarily paid to all employees and are to be treated as wages for the purpose of ('PF') Provident Fund contribution, with fewer exception to the same. With respect to a demand of ₹ 1.63 pertaining to the period March 2011 to December 2013 raised earlier by PF authorities, a provision has been made, however writ petition/appeal has been filed by the Group challenging the same and pending before Madras High Court/Tribunal. Based on legal advice, considering that the PF authorities has not commenced any proceedings claiming contribution on allowances for prior or subsequent periods and considering interpretative challenges surrounding the retrospective application of the judgement and absence of reliable measurement of provisions relating to earlier periods, this matter has been disclosed by the Group as a contingent liability.
- (ii) The Group has reviewed all its pending litigations and proceedings and has adequately provided for where provisions are required and disclosed as contingent liabilities where applicable, in this consolidated financial statements. The Group does not expect the outcome of these proceedings to have a materially adverse effect on its financial position.

·	As at March 31, 2021	As at March 31, 2020
- Guarantees excluding financial guarantees		
- On letters of guarantee	0.16	0.16
- Other money for which the Group is contingently liable		
- On letters of credit	5.65	0.55
- On partly paid shares of The Adyar Property Holding Company Limited (aggregating to ₹ 1,225/-)*	0.00	0.00
* Amount less than ₹ 0.01		
b) Contingent assets		
Claim of additional compensation against land acquisition	0.23	0.23
c) Commitments		
Estimated amount of contracts remaining to be executed on capital account and not provided for	75.65	118.77

# NOTES TO CONSOLIDATED FINANCIAL STATEMENTS FOR THE YEAR ENDED MARCH 31, 2021 (Contd.)

(All amounts are in crores of Indian Rupees, except share data and as stated)

#### **36 RELATED PARTY DISCLOSURES**

#### **Related Parties:**

#### (I) Where control exists:

#### (A) Ultimate holding company

(1) TV Sundram Iyengar & Sons Private Limited, Madurai, India

#### (II) Other Related Parties:

#### (A) Key Management Personnel (KMP)

- (1) Mr Suresh Krishna
- (2) Ms Arathi Krishna
- (3) Ms Arundathi Krishna
- (4) Mr S Meenakshisundaram^
- (5) Mr R Dilip Kumar\*
- (6) Mr Vinod Krishnan# and
- (7) Mr R Krishnan \$

#### (B) Non-executive directors

- (1) Mr S Mahalingam
- (2) Mr Heramb R Hajarnavis
- (3) Mr B Muthuraman
- (4) Mr R Srinivasan
- (5) Ms Preethi Krishna and
- (6) Dr. Nirmala Lakhsman

#### (C) Relatives of KMP

- (1) Ms Usha Krishna
- (2) Ms Preethi Krishna and
- (3) Mr K Ramesh

#### (D) Others

#### Post Employement benefit plan

- (1) Sundram Fasteners Limited Gratuity Fund
- (2) Sundram Fasteners Limited Senior Staff Superannuation Fund
- (3) Sundram Fasteners Limited Staff Provident Fund (Employees)

## Enterprises over which KMP are able to exercise significant influence

- (1) Krishna Educational Society
- (2) Suresh Krishna HUF

- # Key Management Personnel of TVS Next Limited (formerly known as TVS Infotech Limited)
- \$ Key Management Personnel of TVS Upasana Limited

<sup>^</sup> Whole-Time Director w.e.f. June 11, 2020

<sup>\*</sup> Key Managerial Personnel as per Companies Act, 2013

(All amounts are in crores of Indian Rupees, except share data and as stated)

#### 36 RELATED PARTY DISCLOSURES (Contd.)

#### (III) Subsidiaries / joint ventures / associates of ultimate holding company:

- (1) Southern Roadways Private Limited, Madurai, India
- (2) The Associated Auto Parts Private Limited, Mumbai, India
- (3) Sundaram-Clayton Limited, Chennai, India
- (4) Madurai Trans Carrier Limited, Chennai, India
- (5) TVS Electronics Limited, Chennai, India
- (6) TVS Motor Company Limited, Chennai, India
- (7) Lucas TVS Limited, Chennai, India
- (8) TVS Training and Services Limited, Chennai, India
- (9) Lucas Indian Services Limited, Mumbai, India
- (10) India Motor Parts & Accessories Limited, Chennai, India
- (11) Delphi TVS Technologies Limited, Chennai, India
- (12) Wheels India Limited, Chennai, India
- (13) Brakes India Private Limited, Chennai, India
- (14) TVS Supply Chain Solutions Limited, Madurai, India
- (15) India Nippon Electricals Limited, Chennai, India
- (16) TVS Automobile Solutions Private Limited, Madurai, India
- (17) TVS Argomm Private Limited, Madurai, India
- (18) Sundaram Industries Private Limited, Madurai, India and
- (19) Ki Mobility Solutions Private Limited, Madurai, India

NOTES TO CONSOLIDATED FINANCIAL STATEMENTS FOR THE YEAR ENDED MARCH 31, 2021 (Contd.) (All amounts are in crores of Indian Rupees, except share data and as stated)

### 36 RELATED PARTY DISCLOSURES (Contd.)

(IV) Transactions with related parties referred in I, II and III above, in the ordinary course of business:

Nature of transaction	Ultimate holding company	Key management personnel	Relatives of key management personnel	Others	Subsidiaries / joint ventures / associates of ultimate holding company
Purchases					
Goods and materials	-	-	-	-	6.28
	-	-	-	-	(2.14)
Shares	-	-	-	-	7.50
	-	-	-	-	-
Fixed assets	0.81	-	-	-	-
	-	-	-	-	
Sales					
Goods and materials	77.41	-	-	-	154.35
	(73.00)	-	-	-	(176.23)
Fixed assets	0.30	-	-	-	-
	-	-			
Services					
Rendered	-	-	-	-	- (0.40)
B : 1	- 4 70	-	-	-	(0.12)
Received	1.78	-	-	-	5.42
Finance	(3.81)	-	-	-	(5.78)
Dividend received*		-		-	0.00
Dividend received	-	-	-		
Dividend paid	6.93	0.02	0.01	-	(0.01) 7.31
Dividend paid	(38.65)	(0.10)	(0.06)	-	(37.52)
Others	(30.03)	(0.10)	(0.00)		(37.32)
Leasing inward or outward/ hire purchase	-	1.17	0.07	-	0.09
arrangements	_	(1.18)	(0.07)	_	(0.16)
Management contracts, including deputation	_	5.45	0.03	_	(0.10)
of employees and sitting fees	-	(11.32)	(0.03)	_	_
Freight and cartage	-	-	(0.00)	-	0.02
	-	-	-	-	(0.02)
Post employee benefit contribution	-	-	-	8.03	-
	-	-	-	(8.54)	-
Donations	-	-	-	3.85	-
	-	-	-	(6.08)	-
Outstanding balances				. ,	
Due to the Group	12.49	-	-	-	35.13
	(2.96)	-	-	-	(24.87)
Due by the Group	0.47	-	-	-	2.69
	(0.99)	(5.62)	-	-	(0.92)

(Previous year figures are in brackets)

<sup>\*</sup> Amount less than ₹ 0.01

(All amounts are in crores of Indian Rupees, except share data and as stated)

### 36 RELATED PARTY DISCLOSURES (Contd.)

#### (V) Terms and conditions of transactions with related parties

- Transactions with related parties are at arm's length and all the outstanding balances are unsecured. (refer note 41)

# 37 Particulars of loans, guarantees and investments under Section 186 of the Companies Act, 2013 during the financial year ended March 31, 2021

Name of the body corporate	Nature of transaction	Amount of transaction	Purpose for which the loan/ security / acquisition of shares / guarantee utilised by recipient
Ki Mobility Solutions Private Limited, Madurai	Acquisition	7.50	Investment in compulsorily convertible preference shares
Clean Switch India Private Limited, Chennai	Acquisition	0.01	Investment in equity shares for purchase of power under group captive basis
Sundaram Money Fund - Direct Growth Scheme of Sundaram Asset Management Co Limited, Chennai	Investment in mutual funds	58.50	Treasury investments
Sundaram Overnight Fund Direct Growth Scheme of Sundaram Asset Management Co Limited, Chennai	Investment in mutual funds	596.96	Treasury investments
Sundaram Ultra Short Term Fund Direct Growth Scheme of Sundaram Asset Management Co Limited, Chennai	Investment in mutual funds	26.00	Treasury investments

# NOTES TO CONSOLIDATED FINANCIAL STATEMENTS FOR THE YEAR ENDED MARCH 31, 2021 (Contd.)

(All amounts are in crores of Indian Rupees, except share data and as stated)

#### 38 a) GROUP INFORMATION

#### Information about subsidiaries

The Group's subsidiaries as at March 31, 2021 and March 31, 2020 are set out below. Unless otherwise stated, they have share capital consisting solely of equity shares that are held directly by the group, and the proportion of ownership interests held equals the voting rights held by the group. The country of incorporation or registration is also their principal place of business.

Name of the Commons	Duin single sativities	Country of	Ownership interest held by the Group			terest held by ing interests
Name of the Company	Principal activities	incorporation	March 31, 2021	March 31, 2020	March 31, 2021	March 31, 2020
Subsidiary companies					•	
TVS Upasana Limited, Chennai, India	Manufacture of spokes and nipples, automobile kits, dowels and rollers small screws, tools and cold extruded parts	India	100.00%	100.00%	0.00%	0.00%
TVS Next Limited, Chennai, India (formerly TVS Infotech Limited)	Software services	India	67.65%	67.65%	32.35%	32.35%
TVS Next Inc. USA (formerly TVS Infotec Inc. USA) (wholly owned subsidiary of TVS Next Limited, Chennai)	Software services	The United States of America	67.65%	67.65%	32.35%	32.35%
Sundram Fasteners Investments Limited, Chennai, India	Financial services	India	100.00%	100.00%	0.00%	0.00%
Sundram Non-Conventional Energy Systems Limited, Chennai, India	Generation of power using other non-conventional sources	India	52.94%	52.94%	47.06%	47.06%
Sunfast TVS Limited, Chennai, India	Manufacture of parts for aerospace and defence.	India	100.00%	100.00%	0.00%	0.00%
TVS Engineering Limited, Chennai, India	Manufacture of parts for aerospace and defence.	India	100.00%	100.00%	0.00%	0.00%
Sundram International Limited, UK	Non-trading holding company that holds investments in Cramlington Precision Forge Limited and Sundram Fasteners (Zhejiang) Limited	The United Kingdom	100.00%	100.00%	0.00%	0.00%
Cramlington Precision Forge Limited, United Kingdom (wholly owned subsidiary of Sundram International Limited, UK)	Manufacture of precision forged (warm) components for application in heavy vehicles for on-highway and off-highway applications	The United Kingdom	100.00%	100.00%	0.00%	0.00%
Sundram Fasteners (Zhejiang) Limited, China (wholly owned subsidiary of Sundram International Limited, UK)	Manufacture of high tensile fasteners and bearing housings	China	100.00%	100.00%	0.00%	0.00%
Sundram International Inc, Michigan, USA	Supply of special fasteners to General Motors, USA	The United States of America	100.00%	100.00%	0.00%	0.00%

Note: With effect from April 11, 2019, the wholly-owned subsidiary Sundram Precision Components Limited amalgmated with the holding company, consequent to an order by National Company Law Tribunal dated April 11, 2019.

(All amounts are in crores of Indian Rupees, except share data and as stated)

#### 38 b) ADDITIONAL INFORMATION, AS REQUIRED UNDER SCHEDULE III TO THE COMPANIES ACT, 2013 OF ENTITIES CONSOLIDATED AS SUBSIDIARIES, JOINT VENTURES AND ASSOCIATES

		Net assets i.e. t minus total I		Share in prof	fit or loss	Share in o comprehensive		Share in total com income	
SI. No.	Name of the entity in the Group	As a % of consolidated net assets	Amount	As a % of consolidated profit or (loss)	Amount*	As % of consolidated other comprehensive income	Amount*	As % of consolidated total comprehensive income	Amount*
	Parent Company								
1	Sundram Fasteners Limited ^								
	Balance as at March, 31 2021	98.93%	2,333.04	90.47%	328.14	78.90%	15.28	89.88%	343.4
	Balance as at March, 31 2020	100.63%	2,016.94		314.04	140.39%	(23.40)	93.80%	290.6
	Indian subsidiaries		_,				(==/	00.0071	
2	Sundram Fasteners Investments Limited, Chennai								
_	Balance as at March, 31 2021	0.27%	6.48	0.00%	0.01	1.35%	0.26	0.07%	0.2
	Balance as at March, 31 2020	0.21%	6.21	(0.00%)	(0.01)	1.62%	(0.27)	(0.09%)	(0.28
3	TVS Upasana Limited, Chennai	0.5176	0.21	(0.0076)	(0.01)	1.02 /0	(0.21)	(0.0370)	(0.20
J	Balance as at March, 31 2021	3.93%	92.63	3.13%	11.35	0.46%	0.09	2.99%	11.4
	·				8.72				
4	Balance as at March, 31 2020	4.03%	80.83	2.67%	8.72	0.96%	(0.16)	2.76%	8.5
4	Sundram Non-Conventional Energy Systems Limited,								
	Balance as at March, 31 2021	0.15%	3.63		1.57	-	-	0.41%	1.5
_	Balance as at March, 31 2020	0.18%	3.56	0.50%	1.64	-	-	0.53%	1.6
5	TVS Next Limited, Chennai (formerly TVS Infotech Lin								
	Balance as at March, 31 2021	1.13%	26.72		8.99	0.37%	0.07	2.92%	9.0
	Balance as at March, 31 2020	0.88%	17.66	0.50%	1.62	1.07%	(0.18)	0.31%	1.4
6	Sunfast TVS Limited, Chennai								
	Balance as at March, 31 2021	(0.00%)	(0.01)	0.00%	0.00	-	-	0.00%	0.0
	Balance as at March, 31 2020	(0.00%)	(0.01)	(0.01%)	(0.02)	-	-	(0.01%)	(0.0)
7	TVS Engineering Limited, Chennai		, , ,	<u> </u>	` `			) í	,
	Balance as at March, 31 2021	0.02%	0.57	(0.19%)	(0.68)	-	-	(0.18%)	(0.68
	Balance as at March, 31 2020	0.02%	0.36		-	-	-	-	,
	Foreign subsidiaries					l			
8	Sundram Fasteners (Zhejiang) Limited, China								
	Balance as at March, 31 2021	9.09%	214.52	5.81%	21.09	(2.31%)	(0.45)	5.40%	20.6
	Balance as at March, 31 2020	10.82%	216.92	2.83%	9.23	(3.06%)	0.51	3.14%	9.7
9	Cramlington Precision Forge Limited, United Kingdom	10.02/0	210.02	2.0070	0.20	(0.0070)]	0.01	0.1470	0.1
J	Balance as at March, 31 2021	(0.38%)	(9.02)	(1.40%)	(5.08)	1.83%	0.35	(1.24%)	(4.75
	Balance as at March, 31 2020	/						· /	
10	,	(0.20%)	(3.94)	(5.12%)	(16.72)	3.96%	(0.66)	(5.61%)	(17.3
10	Sundram International Inc., USA	(0.000())	(0.07)	(0.000()	(0.00)	0.000/	0.00	(0.000()	/0.0/
	Balance as at March, 31 2021	(0.00%)	(0.07)	(0.00%)	(0.00)	0.00%	0.00	(0.00%)	(0.00
	Balance as at March, 31 2020	(0.00%)	(0.07)	(0.00%)	(0.01)	0.02%	(0.00)	(0.00%)	(0.0
11	TVS Next Inc. USA (formerly TVS Infotech Inc.)								
	Balance as at March, 31 2021	0.12%	2.80	\ /	(0.36)	(0.21%)	(0.04)	(0.11%)	(0.40
	Balance as at March, 31 2020	0.15%	3.08	(0.13%)	(0.42)	(0.26%)	0.04	(0.12%)	(0.38
12	Sundram International Limited, United Kingdom								
	Balance as at March, 31 2021	9.61%	226.53	1.16%	4.19	6.39%	1.24	1.42%	5.4
	Balance as at March, 31 2020	10.28%	206.10	(11.05%)	(36.09)	6.60%	(1.10)	(12.00%)	(37.19
13	Non-controlling interests in all subsidiaries								
	Balance as at March, 31 2021	0.48%	11.26	0.97%	3.53	0.26%	0.05	0.94%	3.5
	Balance as at March, 31 2020	0.42%	8.39		1.64	(0.17%)	0.03	0.54%	1.6
14	Sub total	******				(011172)			
	Balance as at March, 31 2021	123.35%	2,909.08	102.77%	372.75	86.99%	16.85	101.97%	389.6
	Balance as at March, 31 2020	127.53%	2,556.03		283.63	151.12%	(25.19)	83.39%	258.4
15	Less : Effect of inter company adjustments / elimin		۷,000.00	00.00 /0	200.00	101.12/0	(20.13)	00.03/0	200.4
IJ	Balance as at March, 31 2021	23.35%	550.72	2.77%	10.04	(13.01%)	(2.52)	1.97%	7.5
	Balance as at March, 31 2021 Balance as at March, 31 2020	23.35%				. ,			7.5
10		27.53%	551.72	(13.14%)	(42.91)	51.12%	(8.52)	(16.60%)	(51.4
16	Total	400.000	0.050.00	400.000	000 =	100.000	10.0=	100.000	202.2
	Balance as at March, 31 2021	100.00%	2,358.36		362.71	100.00%	19.37		382.0
	Balance as at March, 31 2020	100.00%	2,004.31	100.00%	326.53	100.00%	(16.67)	100.00%	309.8

<sup>\*</sup> Amount less than ₹ 0.01.
^ With effect from April 11, 2019, the wholly-owned subsidiary Sundram Precision Components Limited amalgmated with the holding company, consequent to an order by National Company Law Tribunal dated April 11, 2019.

# NOTES TO CONSOLIDATED FINANCIAL STATEMENTS FOR THE YEAR ENDED MARCH 31, 2021 (Contd.)

(All amounts are in crores of Indian Rupees, except share data and as stated)

#### 39 Leases

The Group has taken various premises including godowns, offices, flats, machinery and other assets under lease. These lease agreements are generally cancellable in nature and are renewable by mutual consent on agreed upon terms.

#### i) ROU asset

Refer note 5 (d) for detailed break-up of right of use assets and amortisation thereon.

#### ii) Lease liabilities

Maturity analysis - contractual undiscounted cash flows	As at March 31, 2021	As at March 31, 2020
Not later than one year	9.00	8.35
Later than one year and not later than five years	16.99	22.96
More than five years	9.35	10.31
Total undiscounted lease liabilities	35.34	41.62
Lease liabilities		
Current	7.07	5.99
Non-current	19.28	25.62
iii) Amounts recognised in profit or loss	Year ended March 31, 2021	Year ended March 31, 2020
Interest on lease liabilities	2.52	2.83
Amortisation of right of use assets (refer note 5(d))	8.01	8.03
Expenses relating to short-term leases	7.03	8.04
iv) Amounts recognized in the statement of cash flows		
Total cash outflow towards lease payments (excluding short-term leases)	7.53	8.46

#### 40 Segment Reporting

The Group is primarily engaged in manufacture and sale of bolts and nuts, sintered products, cold extruded components, hot and warm forged parts, radiator caps and other parts which largely have applications primarily in automobile industry and thus has only one reportable segment. Other businesses do not meet the quantitative thresholds and hence have not been separately disclosed.

The Geographical segment information is as below

Information concerning principal geographic areas is as follows	Year ended March 31, 2021	Year ended March 31, 2020
Net sales to external customers by geographic area by location of customers		
a) India	2,191.99	2,140.93
b) United States of America	1,002.26	1,013.95
c) United Kingdom	25.16	161.75
d) China	270.71	274.17
e) Rest of the World	154.17	132.43
Total	3,644.29	3,723.23

(All amounts are in crores of Indian Rupees, except share data and as stated)

#### 40 Segment Reporting (Contd.)

Non-current assets (Property, plant and equipment, intangible assets, other non-current assets and goodwill) by geographic areas	As at March 31, 2021	As at March 31, 2020
a) India	1,866.26	1,887.01
b) United Kingdom	30.64	31.61
c) China	203.72	163.98
d) Rest of the World	0.06	0.06
Total	2,100.68	2,082.66

#### 41 Transfer pricing

Management believes that the Group's international transactions with related parties continue to be at arm's length and that the transfer pricing legislation will not have any impact on these financial statements, particularly on amount of tax expense and that of provision for taxation.

#### 42 Alignment of financial year-end by subsidiaries

Three foreign subsidiaries of the Group had financial years ending on December 31, whereas the parent company along with its domestic subsidiaries have the year end of March 31. During the previous year, such foreign subsidiaries have aligned their financial year end with that of the parent company for consolidation purposes, eliminating a 3 month time lag for incorporating the financial statements of such foreign subsidiaries with the consolidated financial statements of the Group. As a result of this change, the consolidated financial statements for the year ended March 31, 2020 also includes the financial performance of such foreign subsidiaries for the period January 01, 2019 to March 31, 2019. This has resulted in increase in revenue from operations by ₹ 100.41 and reduction in profit after tax by ₹ 1.38 for the year ended March 31, 2020.

#### 43 Events after the reporting period

The Board of Directors of the Company has declared interim dividend in its meeting held on May 06, 2021 as disclosed under note 14B(b)

S MEENAKSHISUNDARAM

(DIN: 00513901)

Whole Time Director & Chief Financial Officer

The notes from 1 to 43 are an integral part of these consolidated financial statements

As per our report of even date attached

for B S R & Co. LLP Chartered Accountants

Firm's registration number: 101248W/W-100022

S SETHURAMAN

ARATHI KRISHNA Managing Director Partner Membership No.: 203491 (DIN: 00517456)

Place : Chennai

Date: May 06, 2021

**SUNDRAM FASTENERS LIMITED** (CIN: L35999TN1962PLC004943) **SURESH KRISHNA** 

Chairman (DIN: 00046919)

R DILIP KUMAR

**ARUNDATHI KRISHNA** Joint Managing Director (DIN: 00270935)

Vice President - Finance & Company Secretary (ACS Membership No.: A19802)

For and on behalf of the Board of Directors of

# NOTES TO CONSOLIDATED FINANCIAL STATEMENTS FOR THE YEAR ENDED MARCH 31, 2021 (Contd.)

(All amounts are in crores of Indian Rupees, except share data and as stated)

Form - AOC-1

(Pursuant to first proviso to sub-section (3) of section 129 read with Rule 5 of Companies (Accounts) Rules, 2014)

Statement containing salient features of the financial statement of subsidiaries / associate companies / joint ventures Part 'A' - Subsidiaries

Ра	Part 'A' - Subsidiaries											(₹ In Crores)
	Particulars			Domestic 5	Domestic Subsidiaries				For	Foreign Subsidiaries	ies	
κ, δ <sub>.</sub>	Name of the Subsidiary	TVS Upasana Limited	Sundram Non- Conventional Energy Systems Limited	Sundram Fasteners Investments Limited	Sunfast TVS Limited	TVS Engineering Limited	TVS Next Limited (formerly known as TVS Infotech Limited)	Cramlington Precision Forge Limited	TVS Next Inc (formerly known as TVS Infotech Inc.)	Sundram Fasteners (Zhejiang) Limited	Sundram International Inc	Sundram International Limited
_	Reporting period for the subsidiary concerned, if different from the holding company's reporting period	01/04/2020 to 01/04/2020 to 31/03/2021	01/04/2020 to 31/03/2021	01/04/2020 to 31/03/2021	01/04/2020 to 31/03/2021	01/04/2020 to 31/03/2021	01/04/2020 to 31/03/2021	01/04/2020 to 31/03/2021	01/04/2020 to 31/03/2021	01/04/2020 to 31/03/2021	01/04/2020 to 31/03/2021	01/04/2020 to 31/03/2021
7	Reporting currency	INR	INR	INR	INR	INR	INB	GBP	USD	BMB	OSD	GBP
က	Exchange rate as on the last date of the relevant financial year in the case of foreign subsidiaries					Œ	Refer Note 3 below	W				
4	Share capital	11.90	0.50	2.49	0.01	1.26	29.66	14.10	2.69	178.48	1.33	0.04
2	Reserves & surplus	80.73	3.13	3.99	(0.02)	(89.0)	(2.94)	(23.13)	0.11	36.04	(1.40)	226.50
9	Total assets	218.42	4.13	6.49	90.0	0.65	42.80	71.27	8.37	400.76	*00.0	264.45
7	Total liabilities	125.79	0.50	0.01	20.0	0.08	16.08	80.29	5.57	186.24	0.07	37.91
∞	Investments	3.21	-	3.86	•	-	1.69	-	•	•	•	257.74
6	Turnover	144.50	2.61	*00.0	60.0	•	48.71	103.92	5.02	299.48	•	31.19 **
10	Profit / (loss) before taxation	15.44	2.09	0.01	*00.0	(89.0)	12.87	(2.08)	(98.0)	25.61	*(00.00)*	4.19
Ξ	Provision for taxation	4.08	0.53	•	*00.0	•	3.89	•	٠	4.52	•	•
12	Profit / (loss) after taxation	11.35	1.57	0.01	*00.0	(0.68)	8.99	(2.08)	(0.36)	21.09	(0.00)*	4.19
13	Proposed dividend	•	-	•	•	-	•	•	•	•	•	•
14	% of shareholding	100.00%	52.94%	100.00%	100.00%	100.00%	%59'29	100.00%	%59'.29	100:00%	100.00%	100.00%
,												

\* Amount less than ₹ 0.01

\*\* Other income Notes: Names of subsidiaries which are yet to commence operations: Nil

Names of subsidiaries which have been liquidated or sold during the year: Nil

Part 'B' - Associates and Joint Ventures 11.14 RMB 100.74 먪 73.11 USD Closing Rate Currency

**ARUNDATHI KRISHNA** Joint Managing Director 1. There is no associate or joint venture which is yet to commence operations.

**S MEENAKSHISUNDARAM** 

(DIN: 00270935)

(DIN: 00513901)

Statement pursuant to Section 129(3) of the Companies Act, 2013 related to Associate Companies and Joint Ventures

2. There is no associate or joint venture which have been liquidated or sold during the year.

Date : May 06, 2021 Place: Chennai

Whole Time Director & Chief Financial Officer

198

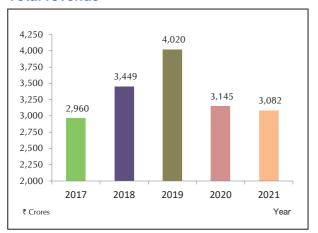
R DILIP KUMAR Vice President - Finance & Company Secretary (ACS Membership No.: A19802) Chairman (DIN: 00046919)

SURESH KRISHNA

**ARATHI KRISHNA** Managing Director (DIN: 00517456)

NOTES

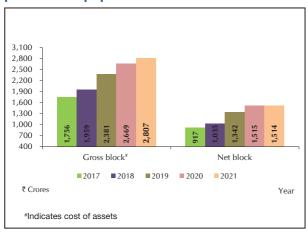
#### **Total revenue\***



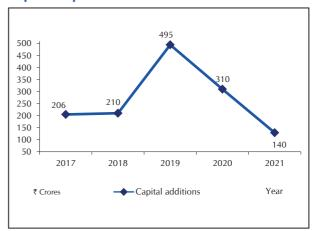
### Export sales and revenue from operations\*



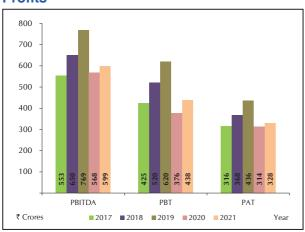
# Gross and net block of property, plant and equipment



# Capital expenditure



#### **Profits**



### **Funds employed**



<sup>\*</sup>Revenue from operations and Total revenue are net of excise duty